

SOUTHERN CALIFORNIA ASSOCIATION OF GOVERNMENTS 900 Wilshire Blvd., Ste. 1700 Los Angeles, CA 90017 T: (213) 236-1800 www.scag.ca.gov

### **REGIONAL COUNCIL OFFICERS**

President
Curt Hagman
County of San Bernardino

First Vice President Cindy Allen, Long Beach

Second Vice President Ray Marquez, Chino Hills

Immediate Past President Jan C. Harnik, Riverside County Transportation Commission

### **COMMITTEE CHAIRS**

Executive/Administration
Curt Hagman
County of San Bernardino

Community, Economic & Human Development **David J. Shapiro, Calabasas** 

Energy & Environment Jenny Crosswhite, Santa Paula

Transportation
Tim Sandoval, Pomona

### IN-PERSON PARTICIPATION ONLY

# EXECUTIVE/ ADMINISTRATION COMMITTEE

Members of the Public are Welcome to Attend In-Person

Wednesday, April 30, 2025 3:00 p.m. – 4:00 p.m.

JW MARRIOTT DESERT SPRINGS RESORT & SPA SPRINGS SALONS C, D, AND E 74-855 County Club Drive PALM DESERT, CA 92260 (760) 341-2211

#### **PUBLIC ADVISORY**

If members of the public wish to review the attachments or have any questions on any of the agenda items, please contact Maggie Aguilar at (213) 630-1420 or via email at <a href="mailto:aguilarm@scag.ca.gov">aguilarm@scag.ca.gov</a>. Agendas & Minutes are also available at: <a href="https://scag.ca.gov/meetings-leadership">https://scag.ca.gov/meetings-leadership</a>.

SCAG, in accordance with the Americans with Disabilities Act (ADA), will accommodate persons who require a modification of accommodation to participate in this meeting. SCAG is also committed to helping people with limited proficiency in the English language access the agency's essential public information and services. You can request such assistance by calling (213) 630-1410. We request at least 72 hours (three days) notice to provide reasonable accommodations and will make every effort to arrange for assistance as soon as possible.



### **Instructions for Participating and Public Comments**

You may submit public comments in two (2) ways:

1. Submit written comments via email to: <a href="mailto:ePublicComment@scag.ca.gov">ePublicComment@scag.ca.gov</a> by 5pm on Tuesday, April 29, 2025.

Members of the public are encouraged, but not required, to submit written comments by sending an email to: <a href="mailto:ePublicComment@scag.ca.gov">ePublicComment@scag.ca.gov</a> by 5pm on Tuesday, April 29, 2025. Such comments will be transmitted to members of the Executive/Administration Committee and posted on SCAG's website prior to the meeting. Written comments received after 5pm on Tuesday, April 29, 2025, will be announced and included as part of the official record of the meeting. Any writings or documents provided to a majority of this committee regarding any item on this agenda (other than writings legally exempt from public disclosure) are available at the Office of the Clerk, at 900 Wilshire Blvd., Suite 1700, Los Angeles, CA 90017 or by phone at (213) 630-1420, or email to aguilarm@scag.ca.gov.

### 2. Submit Comments in person:

The Executive/Administration Committee will be meeting in-person (not by telephonic means), and the public is welcome to attend this meeting of the Executive/Administration Committee. As such, public comments may be delivered either in writing (as noted above) or in-person at the Executive/Administration Committee meeting. There will not be any opportunity to provide public comment by remote, telephonic, or video-conference means.

### **General Information for Public Comments**

Members of the public desiring to speak on items on the agenda are invited to fill out and present a Public Comment Card to the Clerk of the Board prior to speaking. Comments will be limited to a total of three (3) minutes per speaker for all items on the agenda (including comments made for items not appearing on the agenda), with the presiding officer retaining discretion to adjust time limits as necessary to ensure efficient and orderly conduct of the meeting.

For items listed on the Consent Calendar, please indicate that you wish to speak when the Consent Calendar is called. Items listed on the Consent Calendar will be acted upon with one motion and there will be no separate discussion of these items unless a member of the legislative body so requests, in which event, the item will be considered separately.

In accordance with SCAG's Regional Council Policy, Article VI, Section H and California Government Code Section 54957.9, if a SCAG meeting is "willfully interrupted" and the "orderly conduct of the meeting" becomes unfeasible, the presiding officer or the Chair of the legislative body may order the removal of the individuals who are disrupting the meeting.



# EXECUTIVE/ADMINISTRATION COMMITTEE AGENDA

# EAC - Executive/Administration Committee Members - April 2025

### 1. Sup. Curt Hagman

President, San Bernardino County

### 2. Hon. Cindy Allen

1st Vice President, Long Beach, RC District 30

### 3. Hon. Ray Marquez

2nd Vice President, Chino Hills, RC District 10

### 4. Hon. Jan C. Harnik

Imm. Past President, RCTC Representative

### 5. Hon. David J. Shapiro

CEHD Chair, Calabasas, RC District 44

### 6. Hon. Rocky Rhodes

CEHD Vice Chair, Simi Valley, RC District 46

### 7. Hon. Jenny Crosswhite

EEC Chair, Santa Paula, RC District 47

### 8. Hon. Lauren Meister

EEC Vice Chair, West Hollywood, RC District 41

### 9. Hon. Tim Sandoval

TC Chair, Pomona, RC District 38

### 10. Hon. Mike Judge

TC Vice Chair, VCTC

### 11. Hon. Patricia Lock Dawson

LCMC Chair, Riverside, RC District 68

### 12. Hon. Margaret Finlay

LCMC Vice Chair, Duarte, RC District 35

### 13. Hon. Karen Bass

Member-At-Large, Pres. Appt.

### 14. Hon. Wendy Bucknum

Mission Viejo, RC District 13, Pres. Appt.

### 15. Hon. Larry McCallon

Air District Representative, Pres. Appt.

### 16. Hon. Alan Wapner

SBCTA Representative, Pres. Appt.



# EXECUTIVE/ADMINISTRATION COMMITTEE AGENDA

### 17. Hon. Andrew Masiel

Tribal Govt Regl Planning Board Representative

### 18. Ms. Lucy Dunn

Business Representative - Non-Voting Member



# EXECUTIVE/ADMINISTRATION COMMITTEE MEETING AGENDA

Southern California Association of Governments
JW Marriott Desert Springs Resort & Spa
Springs Salons C, D, and E
74-855 Country Club Drive
Palm Desert, CA 92260
Wednesday, April 30, 2025
3:00 PM

The Executive/Administration Committee may consider and act upon any of the items on the agenda regardless of whether they are listed as Information or Action items.

# CALL TO ORDER AND PLEDGE OF ALLEGIANCE (The Honorable Curt Hagman, Chair)

### **PUBLIC COMMENT PERIOD (Matters Not on the Agenda)**

This is the time for public comments on any matter of interest within SCAG's jurisdiction that is **not** listed on the agenda. For items listed on the agenda, public comments will be received when that item is considered. Although the committee may briefly respond to statements or questions, under state law, matters presented under this item cannot be discussed or acted upon at this time.

### **REVIEW AND PRIORITIZE AGENDA ITEMS**

### **ACTION ITEM**

1. Resolution No. 25-673-1 Approving the Fiscal Year 2025-26 Final Comprehensive Budget (*Cindy Giraldo, Chief Financial Officer*)

PPG. 7

### **RECOMMENDED ACTION:**

That the Executive Administration Committee recommend that the Regional Council:

- 1) Adopt Resolution No. 25-673-1 approving the Fiscal Year 2025-26 (FY 2025-26) Final Comprehensive Budget, subject to approval of the General Fund Budget and Membership Dues Assessment by the SCAG General Assembly;
- 2) Authorize the Executive Director, or his designee, to submit the FY 2025-26 Overall Work Program (OWP) to the California Department of Transportation (Caltrans), Federal Highway Administration (FHWA), and Federal Transit Administration (FTA); and
- 3) Authorize the Executive Director, or his designee, to submit the FY 2025-26 Indirect Cost Rate Proposal (ICRP) and the FY 2025-26 Fringe Benefits Cost Rate Proposal to the FTA.
- 2. Approval of Amendment No. 4 to Executive Director's Employment Agreement (*Ruben Duran, Board Counsel*)

PPG. 90

### **RECOMMENDED ACTION:**

Recommend that the Regional Counsel approve the attached Amendment No. 4 to the Employment Agreement between SCAG and Kome Ajise to adjust the Executive Director's Salary in response to positive performance review, and approve the Annual Work Plan for 2025-26.



# EXECUTIVE/ADMINISTRATION COMMITTEE MEETING AGENDA

### **CONSENT CALENDAR**

Approval Item:	oproval item	S
----------------	--------------	---

3.	Minutes of the Regular Meeting – April 3, 2025	PPG. 109
4.	Sacramento Summit Follow-Up and Partner Bills - Support	PPG. 118
5.	SCAG Memberships and Sponsorships	PPG. 125
Re	ceive and File	
6.	Purchase Orders, Contracts and Amendments below Regional Council Approval Threshold	PPG. 127
7.	CFO Monthly Report	PPG. 137

### **CFO REPORT**

(Cindy Giraldo, Chief Financial Officer)

### PRESIDENT'S REPORT

(The Honorable Curt Hagman, President)

### EXECUTIVE DIRECTOR'S REPORT

(Kome Ajise, Executive Director)

### **FUTURE AGENDA ITEMS**

### **ANNOUNCEMENTS**

### **ADJOURNMENT**



### **AGENDA ITEM 1**

**REPORT** 

Southern California Association of Governments

April 30, 2025

**To:** Executive/Administration Committee (EAC)

EXECUTIVE DIRECTOR'S APPROVAL

Kome A

Regional Council (RC)

From: Cindy Giraldo, Chief Financial Officer

(213) 630-1413, giraldo@scag.ca.gov

**Subject:** Resolution No. 25-673-1 Approving the Fiscal Year 2025-26 Final

Comprehensive Budget

### **RECOMMENDED ACTION FOR EAC:**

That the Executive Administration Committee recommend that the Regional Council:

- 1) Adopt Resolution No. 25-673-1 approving the Fiscal Year 2025-26 (FY 2025-26) Final Comprehensive Budget, subject to approval of the General Fund Budget and Membership Dues Assessment by the SCAG General Assembly;
- Authorize the Executive Director, or his designee, to submit the FY 2025-26 Overall Work Program (OWP) to the California Department of Transportation (Caltrans), Federal Highway Administration (FHWA), and Federal Transit Administration (FTA); and
- 3) Authorize the Executive Director, or his designee, to submit the FY 2025-26 Indirect Cost Rate Proposal (ICRP) and the FY 2025-26 Fringe Benefits Cost Rate Proposal to the FTA.

### **RECOMMENDED ACTION FOR RC:**

That the Regional Council:

- 1) Adopt Resolution No. 25-673-1 approving the Fiscal Year 2025-26 (FY 2025-26) Final Comprehensive Budget, subject to approval of the General Fund Budget and Membership Dues Assessment by the SCAG General Assembly;
- 2) Authorize the Executive Director, or his designee, to submit the FY 2025-26 Overall Work Program (OWP) to the California Department of Transportation (Caltrans), Federal Highway Administration (FHWA), and Federal Transit Administration (FTA); and
- 3) Authorize the Executive Director, or his designee, to submit the FY 2025-26 Indirect Cost Rate Proposal (ICRP) and the FY 2025-26 Fringe Benefits Cost Rate Proposal to the FTA.

### **STRATEGIC PRIORITIES:**

This item supports the following Strategic Priority 5: Secure and optimize diverse funding sources to support regional priorities.

### **EXECUTIVE SUMMARY:**

On March 5 and 6, 2025, the EAC and RC, respectively, approved the FY 2025-26 Draft Comprehensive Budget, which included the FY 2025-26 Draft Overall Work Program (OWP), the





General Fund Budget and Membership Assessment, the Federal Transit Administration (FTA) Discretionary and Formula Grant Budget, the Transportation Development Act (TDA) Budget, the Indirect Cost Budget, and the Fringe Benefits Budget. Additionally, the Regional Council authorized the release of the FY 2025-26 Draft OWP for a 30-day public comment period and the transmittal of the FY 2025-26 General Fund Budget and Membership Dues Assessment to the SCAG General Assembly for adoption on May 1, 2025.

The FY 2025-26 Final Comprehensive Budget meets SCAG's primary responsibility requirements and furthers the implementation of our long-range Regional Transportation Plan/Sustainable Communities Strategy, Connect SoCal. The FY 2025-26 Draft OWP was submitted to Caltrans, FHWA, and FTA for their review and comment. The comments received from Caltrans, FHWA and FTA were addressed and incorporated into the FY 2025-26 Final OWP. The Final OWP includes an annual self-certification form in which SCAG certifies that its transportation planning process is being carried out in accordance with all applicable requirements.

Changes between the Draft Comprehensive budget approved and the Final FY 2025-26 Comprehensive Budget total \$24,119,145. This change is attributable to the carryover of budget adjustments approved by the Regional Council in April as part of the FY 2024-25 Budget Amendment 02, in the amount of \$28,939,553, offset by a reduction of (\$4,897,908) to reflect updated FY 2024-25 spending estimates for multiyear projects, and \$77,500 of new funding and budget requests.

Staff recommends approval of the FY 2025-26 Final Comprehensive Budget in the amount of \$414,938,391 million, which is \$24,119,145 million or 6% more than the FY 2025-26 Draft Comprehensive Budget. The changes between the Draft and Final Budget are discussed below.

### **DISCUSSION:**

The FY 2025-26 Final Comprehensive Budget is \$414.9 million, \$24.1 million more than the FY 2025-26 Draft Comprehensive Budget. **Table 1** summarizes funding source changes between the FY 2025-26 Draft Comprehensive Budget and the FY 2025-26 Final Comprehensive Budget. The increase is primarily due to the carryover of funding added in April through the FY 2024-25 Budget Amendment 02 (FY25 BA2) in the amount of \$28.9 million, carryover adjustments to reflect updates to the FY 2024-25 expenditure estimates for multiyear projects in the amount of (\$4.9) million, as well \$77.5K to fund three new budget requests.



FUNDING SOURCES	FY26 Draft	Change	FY26 Final
Recurring Funding Sources			
FHWA PL - Metropolitan Planning	27,434,880	-	27,434,880
FTA 5303 - Metropolitan Planning	16,753,729	-	16,753,729
SB 1 - Sustainable Communities Formula Grants	9,376,070	165,551	9,541,621
TDA	10,141,654	304,442	10,446,096
General Fund	2,817,857	-	2,817,857
Carbon Reduction Program (CRP)	16,171,778	11,531,404	27,703,182
Congestion Mitigation and Air Quality (CMAQ) Improvement Program	4,842,454	2,311,800	7,154,254
Surface Transportation Block Grant (STBG) Program	2,174,440	5,889,664	8,064,104
One-Time/Special Grants and Third-Party Contribution Funding Source	25		
FTA 5304 - Strategic Partnerships Transit	497,361	-	497,361
FHWA SPR - Strategic Partnerships	486,194	-	486,194
Safe Streets and Roads for All (FY23)	11,700,000	-	11,700,000
Safe Streets and Roads for All (FY24)	-	6,000,000	6,000,000
Federal Other	1,929,203	1,379,084	3,308,287
State Other	4,706,150	-	4,706,150
SHA - Sustainable Communities Grants	250,000	-	2 50,000
Regional Early Action Planning (REAP) 2021 Grants	207,473,502	-	207,473,502
MSRC Last Mile Freight Program (LMFP) Grant	14,618,913	(2,488,818)	12,130,095
In-Kind Commitments	5,767,848	(3,090)	5,764,758
Cash/Local Other	51,082,241	(970,892)	50,111,349
SUBTOTAL	388,224,274	24,119,145	412,343,419
Fringe Benefits Carryforward	(654,923)	-	(654,923)
Indirect Cost Carryforward	3,249,895	-	3,249,895
SUBTOTAL	2,594,972	-	2,594,972
Indirect Cost Budget Change/Allocated Indirect Cost Change	-	-	-
TOTAL FUNDING SOURCES	390,819,246	24,119,145	414,938,391

**Table 2** below summarizes expenditure category changes between the FY 2025-26 Draft Comprehensive Budget and the FY 2025-26 Final Comprehensive Budget.

Table 2. FY 2025-26 Expenditures			
EXPENDITURES	FY26 Draft	Change	FY26 Final
Salaries & Benefits	49,662,559	-	49,662,559
Consultants	59,275,865	6,211,156	65,487,021
Consultants-Technical Assistance/Pass-Through Payments	200,849,561	9,906,584	210,756,145
N on-Profits/IHL	10,500	-	10,500
In-Kind Commitments	5,767,848	(3,090)	5,764,758
Cash/Local Other	50,437,747	(995,892)	49,441,855
Capital Outlay	160,000	-	160,000
Other Costs	24,655,166	9,000,387	33,655,553
TOTAL EXPENDITURES	390,819,246	24,119,145	414,938,391



### <u>Changes Incorporated into the Final Comprehensive Budget and OWP</u>

The FY 2025-26 Final Comprehensive Budget is \$414.9 million, \$24.1 million more than the FY 2025-26 Draft Comprehensive Budget. The increase is attributable as follows:

- 1) \$28.9 million for the carryover of budget adjustments for multiyear projects approved through FY25 BA2 in April.
- 2) (\$4.9) million reduction to adjust budget carryover on multiyear projects. The budget development process kicked off earlier this fiscal year and these adjustments are made to reflect the updated spending estimates through June 30, 2025.
- 3) \$77.5K of new funding and budget requests, including:
  - a) \$27.5K in new Department of Energy (DOE) funds passed through to SCAG by partner agencies (It's Electric and Charge Across Town) to fund outreach and stakeholder engagement activities for the Clean Cities Coalition program;
  - b) \$25K for a legal services contract to assist with CEQA requirements related to Connect SoCal; and
  - c) \$25K in new funds from the California Emerging Technology Fund (CETF) to continue the Broadband planning work.

The Comprehensive Budget is comprised of several Budgets, including:

- OWP Budget;
- FTA Discretionary and Formula Grant Budget;
- TDA Budget;
- General Fund Budget;
- · Fringe Benefits Budget; and
- Indirect Cost Budget

The \$24.1 million increase between the FY 2025-26 Draft Comprehensive Budget and the FY 2025-26 Final Comprehensive Budget is entirely within the OWP Budget.

### A. Overall Work Program (OWP)

The Draft OWP was released for a 30-day public comment period, from March 6 to April 7, 2025, and submitted to Caltrans, FHWA, and FTA for their review and comment. No comments were received from the general public. The comments received from Caltrans were addressed and incorporated into the Final OWP. The Final OWP also includes an annual self-certification form in which SCAG certifies that its transportation planning process is being carried out in accordance with all applicable requirements. Following approval of the EAC and RC, the FY 2025-26 Final OWP will be submitted to Caltrans no later than May 9, 2025.



The FY 2025-26 Final OWP budget is \$408.5 million, \$24.1 million more than the Draft OWP budget. **Attachment 3** includes a list of budget changes incorporated since the Regional Council approval of the Draft Comprehensive Budget and OWP in March.

The OWP line-item expenditures are described beginning on page 26 of the FY 2025-26 Final Comprehensive Budget, and the FY 2025-26 Final OWP is available online at <a href="https://scag.ca.gov/financial-overall-work-program">https://scag.ca.gov/financial-overall-work-program</a>.

### B. Salary Update and Personnel Changes

On April 3, 2025, the EAC and RC, respectively approved FY25 BA2, which included the addition of one new classification, a Legislative Affairs Supervisor. This classification has been added to the FY 2025-26 Salary Schedule and is incorporated into the FY 2025-26 Final Comprehensive Budget (page 67).

### C. General Fund and Other Budget Programs

There were no changes to the General Fund Budget. The proposed General Fund Budget is \$2.82 million. The General Fund Budget and Membership Assessment will be submitted to the General Assembly for approval on May 1, 2025. The Membership Assessment is calculated in accordance with the SCAG bylaws, and the membership dues have been adjusted by the recent year-over-year change in the Consumer Price Index, which is 3.4240%.

There were no changes to the FTA Discretionary and Formula Grant Budget, the TDA Budget, the Indirect Cost Budget, and the Fringe Benefits Budget between the FY 2025-26 Draft Comprehensive Budget and the FY 2025-26 Final Comprehensive Budget.

### **FISCAL IMPACT:**

The FY 2025-26 Comprehensive Budget guides the management of the agency's financial resources. The OWP is SCAG's transportation planning grant application for federal and state funds through Caltrans and contract for the state fiscal year, July 1 through June 30. Approval of the budget document will allow SCAG to receive federal and state planning funds for FY 2025-26.

### ATTACHMENT(S):

- 1. Resolution No. 25-673-1 Approving the FY 2025-26 Comprehensive Budget including the Overall Work Program (OWP)
- 2. FY 2025-26 FINAL COMPREHENSIVE BUDGET May 1, 2025 RC Mtg
- 3. Attachment 3 List of Budget Changes FY 2025-26 Final Comprehensive Budget



SOUTHERN CALIFORNIA ASSOCIATION OF GOVERNMENTS 900 Wilshire Blvd., Ste. 1700 Los Angeles, CA 90017 T: (213) 236–1800 www.scag.ca.gov

#### REGIONAL COUNCIL OFFICERS

President
Curt Hagman
County of San Bernardino

First Vice President Cindy Allen, Long Beach

Second Vice President Ray Marquez, Chino Hills

Immediate Past President Jan C. Harnik, Riverside County Transportation Commission

#### **COMMITTEE CHAIRS**

Executive/Administration Curt Hagman County of San Bernardino

Community, Economic & Human Development David J. Shapiro, Calabasas

Energy & Environment Jenny Crosswhite, Santa Paula

Transportation **Tim Sandoval, Pomona** 

### **RESOLUTION NO. 25-673-1**

# A RESOLUTION OF THE SOUTHERN CALIFORNIA ASSOCIATION OF GOVERNMENTS (SCAG) APPROVING THE FISCAL YEAR 2025-26 COMPREHENSIVE BUDGET, INCLUDING THE OVERALL WORK PROGRAM (OWP)

WHEREAS, the Southern California Association of Governments (SCAG) is the Metropolitan Planning Organization, for the six-county region consisting of Los Angeles, Orange, San Bernardino, Riverside, Ventura, and Imperial counties pursuant to 23 U.S.C.§ 134 et seq. and 49 U.S.C. §5303 et seq.; and

WHEREAS, SCAG has developed the Fiscal Year (FY) 2025-26 Comprehensive Budget that includes the following budget components: the Overall Work Program (OWP); the FTA Discretionary and Formula Grant Budget; the TDA Budget; the General Fund Budget; the Indirect Cost Budget; and the Fringe Benefits Budget; and

**WHEREAS**, the OWP is the basis for SCAG's annual regional planning activities and budget; and

WHEREAS, in conjunction with the OWP Agreement and Master Fund Transfer Agreement, the OWP constitutes the annual funding contract between the State of California Department of Transportation (Caltrans) and SCAG for the Consolidated Planning Grant (CPG), and the Sustainable Transportation Planning Grants; and

WHEREAS, SCAG is also eligible to receive other Federal and/or State grant funds and/or local funds for certain regional transportation planning related activities. For such funding upon award, the funds are implemented through the OWP and SCAG and the applicable Federal or State agency shall execute the applicable grant agreement(s); and

WHEREAS, SCAG's Regional Council authorized release of the FY 2025-26 Draft OWP for a thirty-day public comment period on March 6, 2025, and submitted the Draft OWP to Caltrans, the Federal Transportation Agency and the Federal Highway Administration for review and comment. All comments received to the Draft OWP have been addressed and incorporated into the FY 2025-26 Final OWP within the Comprehensive Budget as appropriate; and

**WHEREAS**, the FY 2025-26 Comprehensive Budget, along with its corresponding staff report and this resolution, has been reviewed and discussed by SCAG's Regional Council on May 1, 2025.

**NOW, THEREFORE, BE IT RESOLVED,** by the Regional Council of the Southern California Association of Governments, that the FY 2025-26 Comprehensive Budget is approved and adopted.

### **BE IT FURTHER RESOLVED THAT:**

- 1. The Regional Council hereby authorizes submittal of the FY 2025-26 OWP to the participating State and Federal agencies.
- 2. The Regional Council hereby authorizes submittal of SCAG's approved FY 2025-26 Indirect Cost Rate Proposal (ICRP) to the participating State and Federal agencies.
- 3. SCAG pledges to pay or secure in cash or services, or both, the matching funds necessary for financial assistance.
- 4. The SCAG Executive Director, or in his or her absence, the Chief Financial Officer, is hereby designated and authorized to execute all related agreements and other documents on behalf of the Regional Council.
- 5. The SCAG Bylaws give the SCAG Executive Director authority to administer the Personnel Rules. In accordance with that authority, the SCAG Executive Director, or in his or her absence, the Chief Financial Officer, is hereby designated and authorized to make administrative amendments to the FY 2025-26 Comprehensive Budget including the OWP to implement the Personnel Rules.
- 6. The SCAG Executive Director, or in his or her absence, the Chief Financial Officer, is hereby authorized to make and submit to the applicable funding agencies, the necessary work program, and budget amendments to SCAG's FY 2025-26 Comprehensive Budget including the OWP, based on actual available funds and to draw funds as necessary on a line of credit or other requisition basis.
- 7. The SCAG Executive Director, or in his or her absence, the Chief Financial Officer, is hereby authorized to submit grant applications and execute the applicable grant agreements and any amendments with the applicable Federal or State agency and to implement grant funds through SCAG's OWP, and this includes submittal and execution of the required program updates to the Department of Housing and Community Development (HCD) for REAP 2.0 funding, as well as Overall Work Program Agreement (OWPA) and the Master Fund Transfer Agreement (MFTA) with Caltrans, as part of the Caltrans Sustainable Transportation Planning Grant Programs, which includes grant projects entitled:
  - a. The Soboba Tribal Climate Change Adaptation Plan,
  - b. Southern California Airport Passenger Surface Transportation Study, and
  - c. Planning for Main Streets
- 8. The SCAG Executive Director, or in his or her absence, the Chief Financial Officer, is hereby authorized to make administrative amendments to the FY 2025-26 OWP's REAP 2.0 Budget to reflect the program updates and changes approved by HCD. This authorization includes the ability to reallocate funds, including increasing approved project budgets, between approved projects, as well as shift available funding to SCAG administered regional projects and ATP projects as necessary to maximize the utilization of the funds and advance the goals and objectives of REAP 2.0. Such amendments may be made in advance of formal budget adoption, with any changes included in the next Budget Amendment or Fiscal Year Budget, whichever is sooner.

- 9. The SCAG Executive Director, or in his or her absence, the Chief Financial Officer, is hereby authorized to make administrative amendments to the FY 2025-26 OWP that do not affect the delivery of regional transportation planning tasks, activities, steps, products, or the funding amounts listed on the OWPA.
- 10. The SCAG Executive Director, or in his or her absence, the Chief Financial Officer, is hereby authorized to make administrative amendments to the FY 2025-26 General Fund Budget; the Indirect Cost Budget; the Fringe Benefit Budget; FTA Discretionary and Formula Grant Budget; and the TDA Budget that do not exceed the overall funding amounts approved by the SCAG Regional Council and the participating State and Federal agencies.
- 11. The SCAG Executive Director, or in his or her absence, the Chief Financial Officer, is hereby authorized to make administrative amendments to the FY 2025-26 TDA Budget, including exceeding the TDA Budget approved by the Regional Council, for the purpose of allocating additional funding to projects that are included in the approved OWP, when such exceedance is necessary to execute or implement the OWP approved by the Regional Council.
- 12. The Executive Administration Committee, if authorized by the General Assembly through the General Fund budget adoption, and to be consistent with such delegation from the General Assembly, is delegated authority and authorized to make amendments to the FY 2025-26 General Fund Budget that do not impact the Membership Assessment Schedule, including amending the General Fund Budget approved by the General Assembly, when such exceedance is necessary to execute or implement the operational activities and the exceedance can be covered by the Unassigned General Fund balance.
- 13. The SCAG Executive Director, or in his or her absence, the Chief Financial Officer, is hereby authorized to negotiate and execute subrecipient agreements (e.g., memorandum of understanding) and related documents, on behalf of the Regional Council, involving the expenditure of funds programed under the FY 2025-26 Comprehensive Budget including the OWP.
- 14. The SCAG Executive Director, or in his or her absence, the Chief Financial Officer, is hereby authorized to use available fund balances from future grant awards received after the adoption of this Budget to hire limited-term staff, as needed, to implement the grant award funded program in advance of formal budget adoption, with any changes included in the next Budget Amendment or Fiscal Year Budget, whichever is sooner.
- 15. The SCAG Executive Director, or in his or her absence, the Chief Financial Officer, is hereby authorized to use available fund balances to hire up to 10 limited-term staff, as needed, to support and implement SCAG's Enterprise Resource Planning project, with any changes included in the next Budget Amendment or Fiscal Year Budget, whichever is sooner.

**PASSED, APPROVED AND ADOPTED** by the Regional Council of the Southern California Association of Governments at its regular meeting this 1<sup>st</sup> day of May, 2025.

Curt Hagman
President, SCAG
County of San Bernardino
Attested by:
Kome Ajise
Executive Director
Approved as to Form:
Jeffery Elder
Chief Counsel

Southern California Association of Governments

# COMPREHENSIVE BUDGET FISCAL YEAR 2025-26

MAY 2025



# SOUTHERN CALIFORNIA ASSOCIATION OF GOVERNMENTS

**COMPREHENSIVE BUDGET** 

Fiscal Year 2025-26

# **TABLE OF CONTENTS**

### Section I - Overview

In	troduction	3				
S	CAG Organization	4				
0	rganizational Chart	5				
S	CAG Strategic Plan	6				
C	omprehensive Budget Overview	10				
C	omprehensive Line Item Budget	12				
D	Description of Budget Line Items					
Section	on II – Budget Components					
0	verall Work Program (OWP)	20				
•	OWP Funding Sources	20				
•	OWP Line Item Budget	26				
•	OWP Programs	28				
FI	ΓΑ Discretionary and Formula Grant Budget	48				
•	The size colonary and rorman Grant Suaget					
TI	DA Budget	49				
G	eneral Fund Budget (GF)	51				
•	Program Overview					
•	Membership Dues Assessments					
•	GF Line Item Budget					
Fr	ringe Benefits Budget (FB)	55				
•	Program Overview					
•	FB Line Item Budget					
In	ndirect Cost Budget (IC)	57				
•	Program Overview					
•	IC Line Item Budget					
•	IC Work Areas					
Section	on III – Appendices					
	lembership Assessment					
SC	CAG Salary Schedule	67				



# COMPREHENSIVE BUDGET FISCAL YEAR 2025-26

# **SECTION I**Overview

# **ORGANIZATION**

### INTRODUCTION

This document contains the Southern California Association of Governments (SCAG) Comprehensive Budget for Fiscal Year (FY) 2025-26.

The annual budget consists of the following:

Overall Work Program (OWP)

A federal, state, and locally funded budget consisting of projects related to regional planning in the areas of transportation, housing, and the environment.

 Federal Transit Administration (FTA) Discretionary & Formula Grant Budget

A budget for federal grant funds of which SCAG is the designated recipient and must pass through to eligible public agencies for specialized transportation programs and projects.

TDA Budget

A locally funded budget consisting of direct projects that are both inside and outside of the OWP and FTA Discretionary & Formula Grant budget programs.

• General Fund Budget (GF)

A budget that utilizes SCAG members' dues for activities not eligible for federal and state funding.

Indirect Cost Budget (IC)

The budget for the administrative and operations support of SCAG.

• Fringe Benefits Budget (FB)

The budget for the fringe benefits and leave time of SCAG employees.

# **ORGANIZATION**

### **SCAG ORGANIZATION**

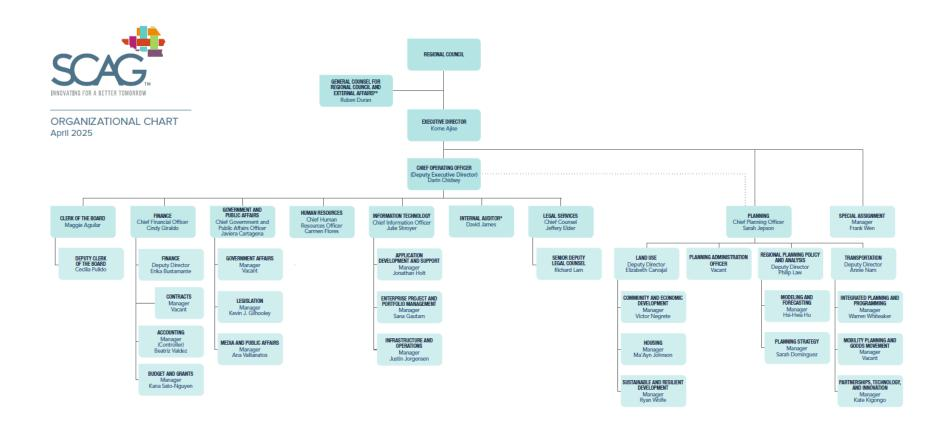
SCAG, founded in 1965, is a Joint Powers Authority under California state law, established as an association of local governments and agencies that voluntarily convene as a forum to address regional issues. Under federal law, SCAG is designated as a Metropolitan Planning Organization (MPO) and under state law as the Multicounty Designated Transportation Planning Agency for the six (6) county Southern California region. Through SCAG, city and county governments throughout Southern California come together to develop solutions to common problems in transportation, housing, air quality, and other issues, and to foster innovative regional solutions that improve the lives of Southern Californians through inclusive collaboration, visionary planning, regional advocacy, information sharing, and promoting best practices.

SCAG's primary responsibilities include the development of the Regional Transportation Plan/Sustainable Communities Strategy (RTP/SCS); the Federal Transportation Improvement Program (FTIP); the annual OWP; and the transportation-related portions of local air quality management plans. Under the federal Clean Air Act, SCAG is responsible for determining if regional transportation plans and programs conform with applicable state air quality plans. SCAG's additional functions include the intergovernmental review of regionally significant development projects and the periodic preparation of a Regional Housing Needs Assessment (RHNA).

In addition to the six (6) counties and 191 cities that make up SCAG's region, there are six (6) County Transportation Commissions (CTCs) that hold the primary responsibility for programming and implementing transportation projects, programs, and services in their respective counties. The agency also operates via a number of critical partnerships at the local, state, and federal levels. In addition to its federal and state funding partners, including but not limited to, Federal Highway Administration (FHWA), Federal Transit Administration (FTA), Federal Aviation Administration, California Transportation Commission, California Department of Transportation (Caltrans), etc., SCAG's planning efforts are closely coordinated with regional transit operators, Tribal Governments and fifteen sub-regional Councils of Governments (COGs) or joint power agencies that represent SCAG's cities and counties.

The framework for developing the FY 2025-26 Comprehensive Budget is SCAG's multi-year Strategic Plan that focuses on SCAG's vision and priorities and improves the organization and its operations. The FY 2025-26 Comprehensive Budget supports Strategic Plan Priority #5 – Secure and optimize diverse funding sources to support regional priorities. All the work programs funded in the budget support at least one of the six Strategic Plan Priorities.

# **ORGANIZATION**



\*\* Takes direction from the Regional Council

5

<sup>\*</sup> Takes direction from the Audit Committee

### STRATEGIC PLAN COMPONENTS

### **Vision Statement**

Southern California's Catalyst for a Brighter Future.

### **Mission Statement**

To foster innovative regional solutions that improve the lives of Southern Californians through inclusive collaboration, visionary planning, regional advocacy, information sharing, and promoting best practices.

### **Core Values**

### Be Open

Be accessible, respectful, collaborative and transparent in the work we do.

### **Lead by Example**

Lead with integrity and fairness in working to meet the diverse needs of all people and communities in our region.

### **Make an Impact**

In all endeavors, effect positive and sustained outcomes that make our region thrive.

### **Be Courageous**

Have confidence that taking deliberate, bold, and purposeful risks can yield new and valuable benefits.

### **Cultivate Belonging**

Embrace differences, foster equity, champion inclusion and empower all.

### STRATEGIC PLAN PRIORITIES

### **PRIORITY #1**

Establish and implement a regional vision for a sustainable future

### **Objectives**

- 1.1 Lead on regional performance-based planning and programming to target investments toward improving the safety, efficiency, affordability, equity, sustainability and maintenance of the transportation system.
- 1.2 Facilitate corridor and network planning to realize seamless mobility and support implementation of Complete Streets, transit and multimodal integration across the SCAG region.
- 1.3 Partner to implement Transportation Demand Management and Intelligent Transportation Systems solutions to optimize system performance while planning for a connected and automated vehicle future.
- 1.4 Lead the effort to establish stable and sustainable transportation funding.
- 1.5 Provide resources and research to develop, connect, and sustain livable and thriving communities.
- 1.6 Identify solutions through regional planning and local planning programs to address systemic barriers to housing production to meet the needs of the region.
- 1.7 Lead efforts and funding opportunities to foster sustainable land use development across the SCAG region to foster growth while conserving and restoring natural and agriculture lands.
- 1.8 Coordinate with partners to meet federal and state ambient air quality standards and support local and regional climate adaptation, mitigation and resilience activities.
- 1.9 Lead and partner on planning and implementation of clean fuel and clean vehicle infrastructure.
- 1.10 Support a sustainable, efficient and productive regional economic environment that provides opportunities for all people in the region.
- 1.11 Lead regional planning to foster a world-class, coordinated Southern California goods movement system that accommodates growth in the throughput of freight to the region and nation in ways that support the region's economic vitality, attainment of clean air standards and quality of life for our communities.

### **PRIORITY #2**

Be a cohesive and influential voice for the region

### **Objectives**

- 2.1. Build a deep understanding of the needs of all our communities and stakeholders to inform our work.
- 2.2. Facilitate regional dialogue and collaboration on key issues for effective policy development.
- 2.3. Build the agency's credibility as a policy thought leader and strengthen relationships with partners across sectors and all levels of government.
- 2.4. Position SCAG as a leader in legislative advocacy and influence key policy areas.
- 2.5. Ensure members and stakeholders understand the impact of SCAG's work and are empowered to lead on regional issues (e.g., development of board policy issues).

### **PRIOIRTY #3**

Spur innovation and action through leadership in research, analysis and information sharing

### **Objectives**

- 3.1. Ensure SCAG is a trusted source for accurate data and intelligence dedicated to objective analysis of regional plans and assisting local jurisdictions with planning.
- 3.2. Lead in planning research and analysis leveraging cutting-edge tools (e.g. Big Data, Al, Activity Based Model, GIS, Scenario Planning Model, Regional Data Platform) to generate insights to inform regional and local decision-making.
- 3.3. Leverage local planning programs and pilots to reveal local solutions that can be scaled to achieve regional objectives.
- 3.4. Establish models for partnerships internally and with the private sector, universities and Community Based Organizations to leverage the diversity of skills, expertise and experience resident in the region.

### **PRIORITY #4**

Build a unified culture anchored in the pursuit of organizational excellence

### **Objectives**

- 4.1. Cultivate a positive employee experience where all feel valued and inspired to reach their fullest potential.
- 4.2. Utilize internal governance to define, prioritize, and resource operational improvements in support of business objectives, effectiveness and efficiency.
- 4.3. Enhance internal communication, information accessibility and knowledge management.
- 4.4. Leverage effective use of technology to improve efficiency, drive innovation, and optimize collaboration.
- 4.5. Optimize processes for efficient multi-disciplinary ideation and collaboration, from project

initiation to implementation and ongoing maintenance.

### **PRIORITY #5**

Secure and optimize diverse funding sources to support regional priorities

### **Objectives**

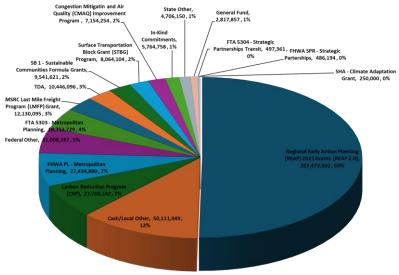
- 5.1. Maintain fair, equitable and compliant project selection and funding administration.
- 5.2. Establish recurring revenue to support essential regional needs, including community development and housing initiatives.
- 5.3. Pursue and advocate for new funding opportunities that support member agencies and SCAG.
- 5.4. Preserve and grow existing critical funding sources.
- 5.5. Explore opportunities to develop revenue-generating products and/or services.

# **COMPREHENSIVE BUDGET**

### **FY 2025-26 COMPREHENSIVE BUDGET**

### **Budget Funding Sources**

SCAG receives most of its recurring funding from the Federal Consolidated Planning Grant (CPG), which consists of Metropolitan Planning Funds from FHWA (FHWA PL) and FTA (FTA Section 5303) as well as Sustainable Communities Formula funds. In recent years, SCAG received the Regional Early Action Planning Grants of 2021 (REAP 2.0) from the Department of Housing and Community Development (HCD), which represents more than 50% of the total funding sources for the FY 2025-26 Comprehensive Budget. More information on funding sources is detailed on pages 20-24. The following chart illustrates the source and relative value of SCAG's funding sources.



\*May not total 100.00% due to rounding

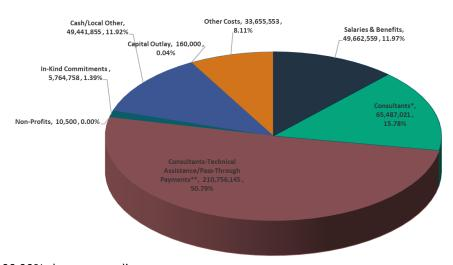
FUNDING SOURCES	AMOUNT
FHWA PL - Metropolitan Planning	27,434,880
FTA 5303 - Metropolitan Planning	16,753,729
FTA 5304 - Strategic Partnerships Transit	497,361
FHWA SPR - Strategic Parterships	486,194
Federal Other	21,008,287
Carbon Reduction Program (CRP)	27,703,182
Congestion Mitigatin and Air Quality (CMAQ) Improvement Program	7,154,254
Surface Transportation Block Grant (STBG) Program	8,064,104
SB 1 - Sustainable Communities Formula Grants	9,541,621
Regional Early Action Planning (REAP) 2021 Grants (REAP 2.0)	207,473,502
MSRC Last Mile Freight Program (LMFP) Grant	12,130,095
SHA - Climate Adaptation Grant	250,000
State Other	4,706,150
TDA	10,446,096
In-Kind Commitments	5,764,758
Cash/Local Other	50,111,349
General Fund	2,817,857
SUBTOTAL	412,343,419
Fringe Benefits Carryforward	(654,923)
Indirect Cost Carryforward	3,249,895
TOTAL FUNDING SOURCES	414,938,391

# **COMPREHENSIVE BUDGET**

### **Budget Expenditures**

SCAG allocates its budget into eight major expenditure categories. The following chart illustrates the relative values of each category. Consultants-Technical Assistance/Pass-Through Payments include the resources being allocated to the regional partners through the Call-for-Projects such as Sustainable Communities Programs and REAP 2.0 programs. The Consultants category in the chart and table below consists of the following cost categories: Consultant, Consultant Other, and Consultant Toll Credit (see page 12). Lastly, Other includes direct and indirect non-labor costs (see pages 12-13).

### **EXPENDITURES**



\*May not total 100.00% due to rounding

EXPENDITURES	AMOUNT
Salaries & Benefits	49,662,559
Consultants*	65,487,021
Consultants-Technical Assistance/Pass-Through Payments**	210,756,145
Non-Profits	10,500
In-Kind Commitments	5,764,758
Cash/Local Other	49,441,855
Capital Outlay	160,000
Other Costs	33,655,553
TOTAL EXPENDITURES	414,938,391

<sup>\*</sup> Consultants includes: Consultant, Consultant Other and Consultant Toll Credit (TC)

<sup>\*\*</sup>Technical Assistance includes: \$2.5M for 2020 and 20204 Sustainable Communities Programs (SCP), \$190M for REAP 2.0 Programs, \$8.1M for 2024 SCP Active Transportation (ATP) & Safety Call, \$3.1M for CRP program, \$5.7 for Safe Streets and Roads for All (SS4A) LADOT Partnership, \$1.1M for Strategic Innovation for Revenue Collection (SIRC) Partnership project and \$250K for Soboba Partnership project

### **COMPREHENSIVE LINE ITEM BUDGET: FY23 THROUGH FY26**

GL Account	Line Item	FY23 Actuals	FY24 Actuals	FY25 Adopted	FY26 Proposed	% Incr. (Decr)
500XX	Staff	\$ 25,657,565	\$ 28,056,962	\$ 32,166,544	\$ 33,859,964	5%
543XX	Consultant	23,281,839	19,077,031	68,372,908	39.345.997	-42%
		23,201,039	19,077,031	00,372,900	39,343,997	-42%
54302	Non-Profits/IHL	32,760	-	-	10,500	#DIV/0!
54303	Consultant TC	3,462,669	3,845,734	2,060,651	26,141,024	1169%
5430X	Consultant - Technical Assistance/Pass- Through Payments	-	1,337,596	171,664,739	210,756,145	23%
54340	Legal	456,833	491,788	1,234,169	736,640	-40%
54360	FTA Pass-Through Payments	1,218,653	-	-	-	#DIV/0!
55201	Network and Communications	140,957	173,089	213,950	213,950	0%
55210	Software Support	1,158,528	653,997	629,337	621,852	-1%
55220	Hardware Support	76,210	39,109	283,826	203,826	-28%
55225	Hardware Purchase < \$5,000		63,156	-	140,000	#DIV/0!
55240	Repair-Maintenance	37,788	43,630	55,000	35,000	-36%
55250	Cloud Services	-	704,958	1,395,040	1,661,498	19%
55251	Cloud Support	1,371,857	997,536	338,998	103,508	-69%
55270	Software Purchases	-	ı	-	-	ı
55271	Owned Software	661,683	34,984	606,493	313,064	-48%
55275	Co-location Services	167,948	173,809	171,997	178,017	4%
5528X	3rd Party Contributions	5,310,141	5,688,619	89,531,700	55,206,613	-38%
55310	Furniture & Fixture Principal	160,241	-	-	-	-
55315	Furniture & Fixture Interest	2,606	-	-	-	-
55320	Audio-Visual Equipment Principal	117,205	-	-	-	-
55325	Audio-Visual Equipment Interest	2,673	-	-	-	-
55400	Office Rent / Operating Expense	2,462,907	2,618,668	2,589,665	2,693,252	4%
55410	Office Rent Satellite	133,825	137,389	304,142	164,800	-46%
55415	Off-Site Storage	19,828	24,289	105,600	120,000	14%
55420	Equipment Leases	53,265	56,220	100,000	60,000	-40%
55430	Equipment Repair-Maintenance	-	-	2,000	1,000	-50%
55435	Security Services	86,138	88,337	100,000	100,000	0%
55440	Insurance	386,453	338,872	390,000	481,743	24%
55441	Payroll / Bank Fees	45,336	49,732	51,000	111,000	118%
55445	Taxes	1,195	948	1,000	1,000	0%
55460	AV, IT or Facilities Materials & Equipment < \$5,000	1,234	10,215	154,000	54,000	-65%
55510	Office Supplies	25,781	30,763	76,300	51,000	-33%
55520	Graphic Supplies	1,485	5,500	4,000	3,000	-25%
55530	Telephone	636	629	-	-	1
55540	Postage	10,000	24	10,000	5,000	-50%
55550	Delivery Services	11,722	11,614	20,000	10,000	-50%
55580	Outreach/Advertisement	23,546	47,503	108,000	104,500	-3%
55600	SCAG Memberships	238,139	207,484	260,700	263,800	1%
55610	Professional Memberships	8,000	13,432	21,000	18,100	-14%
55611	Professional Dues	3,656	3,235	3,250	3,720	14%
5562X	Resource and Materials, GASB96 & non- GASB96 Subscriptions	456,914	1,516,996	2,905,195	3,323,082	14%
55630	COVID Facility Expense	6,898	4,207	-	-	#DIV/0!
55631	ADA & Safety Compliance	-	-	15,000	5,000	-67%
55700	Depreciation - Furniture & Fixture	31,887	-	300,000	-	-100%
55710	Depreciation - Computer	391,196	384,515	-	450,000	#DIV/0!
557XX	Amortization - Software & Lease	161,713	161,713	75,000	185,000	147%
55730	Capital Outlay	9,887	-	-	160,000	#DIV/0!
55800	Recruitment - Advertising	37,534	24,675	65,000	65,000	0%
55801	Recruitment - Other	19,026	23,418	45,000	45,000	0%

### **COMPREHENSIVE LINE ITEM BUDGET: FY23 THRU FY26 (CONTINUED)**

GL Account	Line Item	FY23 Actuals	FY24 Actuals	FY25 Adopted	FY26 Proposed	% Incr. (Decr)
55810	Public Notices	82,541	37,646	-	-	#DIV/0
55820	In-House Training	23,951	13,145	70,000	40,000	-43%
55830	Networking Meetings/Special Events	13,698	12,700	28,500	19,200	-33%
55840	Training Registration	73,176	97,436	98,000	117,000	19%
55860	Scholarships	88,000	40,000	44,000	44,000	0%
55910	RC/Committee Meetings	-	31,113	5,000	5,000	0%
55912	EAC Retreat	33,936	27,950	20,000	30,000	50%
55914	RC General Assembly	842,215	715,370	848,225	843,225	-1%
55915	Demographic Workshop	-	20,713	28,000	28,000	0%
55916	Economic Summit	150,317	178,306	188,000	187,000	-1%
55920	Other Meeting Expense	110,458	89,354	219,250	219,800	0%
55930	Miscellaneous Other	32,322	9,722	60,700	46,700	-23%
55931	Miscellaneous Labor	-	-	1,744,498	1,018,163	-42%
55932	Miscellaneous Labor Future	-	-	7,393,647	17,197,552	133%
55936	Engagement Committee	19,986	16,921	20,000	20,000	0%
55937	Employee Recognition	4,583	6,476	15,000	15,000	0%
55938	Department Allowances	8,548	9,768	15,000	15,000	0%
55940	Stipend-RC Meetings	227,690	249,570	301,683	301,683	0%
55950	Temporary Help	90,763	17,797	160,000	160,000	0%
56100	Printing	2,313	13,531	26,300	10,000	-62%
5810X	Travel - Outside & International	138,950	165,618	402,100	495,050	23%
58101	Travel - Local	36,659	41,639	83,578	81,078	-3%
58110	Mileage - Local	32,588	37,199	60,900	55,750	-8%
581XX	Staff Lodging Expense & Fees	14,813	19,954	15,500	15,000	-3%
58800	RC Sponsorships	125,228	110,850	165,000	165,000	0%
59090	Expense - Local Other	284,227	-	-	-	#DIV/0
60041	Vacation Cash Out	85,119	84,943	86,000	88,000	2%
6011X	PERS	7,048,671	7,837,862	8,904,791	9,082,379	2%
60120	Retirement-PARS	81,555	83,186	82,367	84,568	3%
60200	Health Insurance - Active Employees	1,877,241	2,685,835	3,147,400	3,354,400	7%
60201	Health Insurance - Retirees PAYGO	565,996	570,475	767,068	741,736	-3%
60202	Health Insurance - Retirees GASB 45	134,696	97,900	-	-	-
60210	Dental Insurance	243,614	255,747	292,842	319,562	9%
60220	Vision Insurance	67,563	72,801	82,796	87,751	6%
60225	Life Insurance	134,418	145,258	143,383	178,545	25%
60240	Medicare Tax Employers Share	373,931	418,513	460,587	485,141	5%
60250	Medicare Tax ER - Interns	4,315	3,994	4,495	4,495	0%
60255	Social Security ER - Interns	16,916	16,951	19,220	19,220	0%
60300	Tuition Reimbursement	24,298	12,729	33,776	43,776	30%
60310	Transit Passes	25,584	26,649	35,000	82,500	136%
60315	Bus Passes NT - Interns	777	155	1,000	1,000	0%
60360	De Minimis Employee Exp	-	-	15,000	15,000	0%
60365	De Minimis Employee Exp Interns	-	-	5,172	4,232	-18%
60366	Technology Allowance	271,694	364,592	390,600	398,160	2%
60367	Technology Allowance Intern	20,994	25,912	28,962	23,696	-18%
60400	Workers Compensation Insurance	158,739	172,798	158,739	173,500	9%
60405	Unemployment Compensation Insurance	744	6,406	35,000	35,000	0%
60410	Miscellaneous Employee Benefits	13,812	11,702	12,636	12,636	09
60415	SCAG 457 Match	111,197	485,721	439,750	446,750	29
60450	Benefits Administrative Fees	73,835	77,435	90,913	99,848	109
60500	Automobile Allowance	20,700	20,700	20,700	20,700	0%
60500	/ tatornobile / tilowarice					

<sup>\*</sup>Totals may not add due to rounding

### **DESCRIPTION OF BUDGET LINE ITEM**

The following chart provides a description of each budget account/line item.

Account/Line Item	Description
500XX Staff	Staff wages including non-worktime.
54300 Consultant	Outside experts retained to provide special expertise.
54308 Consultant CON NI	54308 is to track Consultant Non-Infrastructure (NI) expenditures that are funded with Local Assistance funds. Consultant NI is for outside experts retained to provide special expertise for transportation-related projects that will not involve A&E, Right of Way, and construction activities.
54309 Consultant CE	54309 is to track Consultant Construction Engineering (CE) expenditures that are funded with Local Assistance funds. Consultant CE includes outside experts retained to provide supervision and inspection of construction activities.
54303 Consultant TC	Same as 54300 above. GL 54303 is for Consultant expenditures matched with Toll credits (TC). Toll credits are used in lieu of local matching funds, which allows for work to be 100% funded with federal funds.
54313 Consultant TC CON NI	Same as 54308 above but matched with Toll credits.
54314 Consultant TC CE	Same as 54309 above but matched with Toll credits.
54304 Consultant – Technical Assistance/Pass- Through Payments (TA)	Outside experts retained to provide special expertise for partner agencies' projects and/or sub-allocation/pass-through funding to partner agencies.
54305 Consultant - TA CON NI	54305 is to track Consultant TA CON NI expenditures that are funded with Local Assistance funds.
54306 Consultant - TA CE	54306 is to track Consultant TA CE expenditures that are funded with Local Assistance funds.
54310 Consultant - TA TC CON NI	Same as 54305 above but matched with Toll credits.
54311 Consultant - TA TC CE	Same as 54306 above but matched with Toll credits.
54307 Consultant – TA CON	54307 is to track Consultant TA Construction (CON) expenditures that are funded with Local Assistance funds. CON includes construction costs but excludes costs of Preliminary Engineering, Right of Way and CE.
54312 Consultant – TA TC CON	Same as 54307 above but matched with Toll credits.

Account/Line Item	Description
54315 Consultant IC – REAP Admin	Same as 54300 above. 5% administration costs that are incurred by outside experts.
54340 Legal	Outside legal experts retained to provide special expertise.
54360 FTA Pass-Through Payments	FTA Payments received by SCAG but passed through to other agencies.
55201 Network and Communications	Fees paid for any network infrastructure including network circuits, internet, and VoIP systems and calling plans.
55210 Software Support	Fees paid for telephone support and updates of SCAG's highend desktop and network software.
55220 Hardware Support	Fees paid for maintenance and repair contracts on SCAG's computer servers.
55240 Repair – Maintenance	Processes that do not enhance function or extend the useful life of an asset are expensed as repairs.
55250 Cloud Services	Monthly recurring costs for cloud compute and storage capacity.
55251 Cloud Support	Fees paid for any software, licenses, or software support that is managed in the cloud by a 3rd party provider or is related to cloud provided software or services.
55270 Software Purchases	Fees paid for initial software purchase.
55271 Owned Software	Fee paid for any software, licenses, or software support that is installed to or used for SCAG owned servers in our datacenters or private cloud infrastructure.
55275 Co-location Services	Fee paid for any services, products, features, or support that are provided by an IT co-location or data center provider.
5528X 3rd Party Contribution	Like-kind contributions from other agencies that are match for SCAG's grants.
55310 Furniture & Fixtures Principal	Principal portion of furniture and fixtures debt service payments.
55315 Furniture & Fixtures Interest	Interest portion of furniture and fixtures debt service payments.
55320 Audio-visual Equipment Principal	Principal portion of audio-visual equipment debt service payments.
55325 Audio-visual Equipment Interest	Interest portion of audio-visual equipment debt service payments.
55400 Office Rent / Operating Expense	Rent and operating expenses paid for SCAG's main office.
55410 Office Rent Satellite	Rent paid for SCAG's satellite offices.
55415 Off-site Storage	Fees paid for off-site storage.
55420 Equipment Leases	Fees paid for copier, telephone, postage, equipment, etc.

Account/Line Item	Description
55430 Equipment Repairs – Maintenance	Fees paid to outside vendors to repair SCAG owned equipment.
55435 Security Services	The cost of physical security services at SCAG's locations.
55440 Insurance	SCAG's liability insurance premiums.
55441 Payroll / Bank Fees	Fees paid for payroll processing & bank services.
55445 Taxes	Personal property taxes levied on SCAG's assets.
55460 AV, IT or Facilities materials & equipment <\$5,000	Used to buy capital equipment with unit costs under \$5,000 (it's not necessary to capitalize and depreciate).
55510 Office Supplies	Routine office supplies and paper for copy machines.
55520 Graphic Supplies	Materials used in the production of documents for agency communications, presentations, etc.
55550 Delivery Services	Cost of outside courier delivery and other non-USPS services.
55580 Outreach / Advertisement	Cost of advertising and public outreach for SCAG programs and services.
55600 SCAG Memberships	Pays for SCAG to belong to various organizations.
55610 Professional Memberships	Fees paid on behalf of SCAG employees to belong to certain professional organizations.
55611 Professional Dues	Dues paid on behalf of SCAG employees for professional licenses (Certified Public Accountant, Certified Internal Auditor or State Bar).
5562X Resources and Materials, Non-GASB96 & GASB96 Subscriptions	Fees for book purchases, subscriptions and data acquisition.
55630 COVID Facility Expense	Pays for facility expenses related to COVID 19.
55631 ADA & Safety Compliance	Pays for ADA and safety compliance expenses.
55700 Depreciation – Furniture & Fixtures	The general and TDA funds buy assets that have a cost greater than \$5,000 using account 55730, Capital Outlay. The cost is recovered when depreciation is charged to indirect cost.
55710 Depreciation – Computer	The general and TDA funds buy assets that have a cost greater than capital acquisition threshold using account 55730, Capital Outlay. The cost is recovered when depreciation is charged to indirect cost.
55720 Amortization – Lease	To account for amortization of leasehold improvements.

Account/Line Item	Description
55730 Capital Outlay	Fixed asset purchases greater than agency's capital acquisition threshold. The cost is recovered when depreciation is charged to indirect cost.
55800 Recruitment – Advertising	Advertising in certain journals and publications regarding job opportunities at SCAG.
55801 Recruitment – Other	Moving expenses and cost of sponsoring foreign employees (visas).
55810 Public Notices	Legal advertising that SCAG must undertake to support certain programs or grants.
55820 In House Training	Used to provide access to outside training opportunities or to bring experts for in-house training.
55830 Networking Meetings / Special Events	Cost of informational events attended by SCAG staff and elected officials.
55840 Training Registration	Training registration cost for staff.
55860 Scholarships	Contributions by SCAG to offset the educational expense of selected students.
55910 RC / Committee Meetings	Pays for the food and other expenses associated with hosting RC and committee meetings.
55912 EAC Retreat	The EAC holds an annual off-site retreat. This budget pays fo the actual meeting expenses such as meals and conference facilities.
55914 RC General Assembly	Pays for General Assembly expenses such as meals and conference facilities, as required the by the SCAG Bylaws.
55915 Demographic Workshop	Pays for the meeting expenses of the annual workshop that addresses demographic issues.
55916 Economic Summit	Pays for the meeting expenses of the annual summit that addresses economic issues.
55920 Other Meeting Expense	Pays for other expenses related to meeting support.
55930 Miscellaneous Other	Pays for other minor expenses not categorized elsewhere.
55931 Miscellaneous Labor	Pays for other labor expenses not categorized elsewhere.
55932 Miscellaneous Labor, Future	Pays for other labor expenses not categorized elsewhere for the future budget.
55936 Engagement Committee	Pays for employee engagement committee activities and projects.
55937 Employee Recognition	Pays for employee recognition activities.

Account/Line Item	Description
55938 Department Allowances	Pays for employee recognition activities by department managers.
55940 Stipend-RC Meeting	Stipends paid to RC Members for attending meetings.
55950 Temporary Help	SCAG occasionally uses employment agencies to provide short term staffing.
56100 Printing	Pays for outside printing costs of SCAG publications and brochures.
58100 Travel	Pays for staff and RC travel on behalf of SCAG projects.
58101 Travel – Local	Travel inside the SCAG region.
58102 Travel – International	Travel outside of the United States.
58110 Mileage	Cost of automobile travel at the IRS rate per mile.
58120 Travel Agent Fees	Travel agent fees billed by Concur for online or phone reservation.
58150 Staff Lodging Expense	General funds used to pay for staff lodging expenses, under certain conditions, greater than state or federal guidelines.
58800 RC Sponsorships	General funds allocated to events supported by RC actions.
59090 Expense-Local Other	Cash contributions from local agencies for projects funded with federal pass-through funds from SCAG.
60041 Vacation Cash Out	Vacation cash-out program for staff and management.
6011X Retirement-PERS	Pays for employee share of contributions to PERS.
60120 Retirement-PARS	SCAG contribution to the supplemental defined benefit retirement plan.
60200 Health Insurance – Active Employees	SCAG contribution for employee health insurance.
60201 Health Insurance – Retirees PAYGO	Retiree health insurance premiums paid to CalPERS.
60202 Health Insurance – Retirees GASB 45	Retiree health insurance premiums paid to the California Employers' Retiree Benefit Trust, as computed by an actuary.
60210 Dental Insurance	SCAG contribution for employee dental insurance.
60220 Vision Insurance	SCAG contribution for employee vision insurance.

Account/Line Item	Description
60225 Life Insurance	SCAG cost of life insurance for each benefit-eligible employee.
60240 Medicare Tax Employer Share	SCAG pays a percentage of 1.45% (of payroll) contribution to Medicare for all employees hired after 1986.
60250 Medicare Tax ER – Interns	SCAG pays a percentage of 1.45% (of payroll) contribution to Medicare for all employees hired after 1986.
60255 Social Security ER – Interns	Employer's share of social security on wages paid.
60300 Tuition Reimbursement	All employees can participate in a tuition reimbursement program for work related classes.
60310 Transit Passes	All employees who utilize public transportation to commute are eligible to be reimbursed up to a specified maximum.
60315 Bus Passes NT – Interns	Interns who utilize public transportation to commute are eligible to be reimbursed up to a specified maximum.
60360 De Minimis Employee Exp	Stipends paid to employees related to COVID-19.
60365 De Minimis Employee Exp Interns	Stipends paid to interns related to COVID-19.
60366 Technology Allowance	The allowance covers phone usage, offset employees' cost of burden utilizing internet and electricity/water while working remotely.
60367 Technology Allowance Intern	Same as 60366 above but for intern staff.
60400 Workers Compensation Insurance	This is mandated insurance for employees that provides a benefit for work-related injuries.
60405 Unemployment Comp Insurance	Payments for unemployment insurance claims filed by former employees.
60410 Miscellaneous Employee Benefits	Pays for SCAG's Employee Assistance Program.
60415 SCAG 457 Match	SCAG staff, managers and directors receive matching funds for 457 Plan deferred compensation contributions.
60450 Benefits Administrative Fees	Pays for third parties who administer SCAG's cafeteria plan.
60500 Automobile Allowance	Allowances payable to executives in accordance with employment contracts.



## COMPREHENSIVE BUDGET FISCAL YEAR 2025-26

# **SECTION II**Budget Components

#### **Overall Work Program (OWP)**

#### The Flow of Funds

Traditionally, the majority of OWP recurring funding has come to SCAG via the Federal appropriations process. Some funding has been directly allocated to SCAG, and some has "passed through" via Caltrans. In recent years, SCAG's non-recurring funding flow has expanded due to the direct allocation from the California Department of Housing & Community Development (HCD) for the Regional Early Action Planning Grants of 2021. In addition, SCAG has secured various discretionary competitive grants to support its work plan and activities.

#### **Summary of FUNDING Sources**

#### **Consolidated Planning Grant (CPG)**

In 1997, FHWA/FTA instituted a transportation planning funds process called CPG. In California, the four CPG fund sources are described below.

#### 1. FHWA Metropolitan Planning (FHWA PL)

Metropolitan Planning funds, otherwise known as PL funds, are available for MPOs to carry out the metropolitan transportation planning process required by 23 U.S.C. 134, including the development of metropolitan area transportation plans and transportation improvement programs.

The state must make all federally authorized PL funds available to the MPOs in accordance with a formula developed by the state, in consultation with the MPOs and approved by the FHWA.

#### 2. FTA Metropolitan Planning, Section 5303 (FTA §5303)

All MPOs with an urbanized area receive FTA §5303 funds each year to develop transportation plans and programs. The percentage of the California apportionment of FTA §5303 each MPO receives is determined by a formula agreed to by the MPOs, Caltrans and FTA.

The FTA §5303 formula has two components, a base allocation and a population component, which distributes funds according to the MPO's percentage of statewide urbanized area population as of the most recent decennial census.

#### 3. FHWA State Planning and Research Part I – Strategic Partnership Grants (SP&R)

Funds transportation planning studies in partnership with Caltrans that address the regional, interregional and statewide need of the State highway system, and assist in achieving other State goals. Caltrans awards these grants through an annual, competitive selection process.

#### FTA State Planning and Research, Section 5304 Strategic Partnerships – Transit (FTA §5304)

Funds local and regional multimodal transportation planning projects, with a focus on transit, in partnership with Caltrans of regional, interregional and statewide significance, that support achieving the Caltrans Mission and other State Goals. Caltrans awards these grants through an annual, competitive selection process.

#### **Sustainable Transportation Planning Grants**

The Sustainable Transportation Planning Grants include the State Highway Account (SHA) funds as well as Senate Bill (SB) 1 funds that are deposited into the Road Maintenance and Rehabilitation Account (RMRA). Caltrans awards these grants through an annual, competitive selection as well as a formula-allocation process.

#### 1. State Highway Account

Funds local and regional multimodal transportation and land use planning projects that further the region's RTP/SCS, contribute to the State's GHG reduction targets, and assist in achieving other State goals; funds local and regional identification of transportation-related climate vulnerability through the development of climate adaptation plans. Caltrans awards these grants through an annual, competitive selection process.

#### 2. Sustainable Communities SB 1 Formula Grants

Senate Bill (SB) 1, the Road Repair and Accountability Act of 2017, is a transportation funding bill that will provide a reliable source of funds to maintain and integrate the State's multi-modal transportation system. Beginning in FY 2017-18, approximately \$12.5 million in Sustainable Communities Formula Grants from SB 1 reside under the Sustainable Transportation Planning Grant Program and are allocated via formula (consistent with the FHWA PL formula) to the 18 MPOs. These funds are for local and regional multimodal transportation and land use planning projects that further the region's RTP/SCS, contribute to the State's GHG reduction targets, and assist in achieving other State goals.

#### **Local Funds**

Each funding source described above requires that local cash or in-kind services be provided as a match. SCAG uses a combination of the following sources to meet the match requirements:

#### 1. Transportation Development Act (TDA)

State of California Public Utilities Code Section 99233.2 authorizes the Transportation Commissions in Los Angeles, Orange, Riverside, and San Bernardino counties to allocate up to <sup>3</sup>/<sub>4</sub> of 1 percent of their local transportation funds to SCAG as the multi-county planning agency for the region. As the largest source of recurring non-federal funding received by SCAG, TDA is used to fund local initiatives and to provide cash match as needed for projects funded with state or federal funds.

#### 2. Cash Match/Local Funds

Funding from local agencies is provided to SCAG to serve as matching funds to the CPG and other grants that require local match for consultant expenditures as a condition of receiving grant funds. For example, the CPG requires a match of 11.47%. Cash/local contributions are also used to augment various projects.

#### 3. In-Kind Match

The CPG and other grants accept in-kind match, as well as cash match, to fulfill the local match requirement for staff costs that is a condition of receiving grant funds. In-kind match includes services, such as staff time, provided by a local agency to support the work funded by a grant.

#### **Special Grant Funds**

SCAG receives various discretionary grant funds to carry out a wide array of planning programs such as the Regional Early Action Planning Grants Program, Pedestrian and Bicycle Safety Program, Clean Cities Coalition, Last Mile Freight Program, and Caltrans Local Assistance Active Transportation Program.

#### 1. AB2766/Mobile Source Air Pollution Reduction Review Committee (MSRC) Funds

State Health & Safety Code Section 44225 (AB2766) established MSRC to develop a work program to fund projects that help reduce air pollution from motor vehicles within the South Coast Air District. MSRC provides to SCAG the financial assistance which supports Last Mile Fright Program.

#### 2. Office of Traffic Safety (OTS) Pedestrian and Bicycle Safety Funds

California OTS competitively awards to various agencies for projects that increase awareness of traffic rules, rights, and responsibilities among different age groups.

#### 3. Department of Energy (DOE) Funds

The Department of Energy provides financial assistance to fund projects that provide technical aid and targeted outreach, within the coalition's territory, to raise awareness and foster a greater understanding of alternative fuels and advanced vehicle technologies to increase the market and decrease petroleum dependence.

#### 4. Active Transportation Program (ATP) Funds

ATP was created by Senate Bill 99 (Chapter 359, Statues of 2013) and Assembly Bill 101 (Chapter 354, Statues of 2013) to encourage increased use of active modes of transportation, such as biking and walking. The ATP program is funded from various federal and state funds appropriated in the annual Budget Act. Caltrans provides administrative oversight for the Programs and ensures that the terms and conditions of the California Transportation Commission's guidelines.

#### 5. Congressionally Directed Project

The Consolidated Appropriations Act, 2022 (Public Law 117-103) appropriated funding for Highway Infrastructure Programs (HIP), which included a set-aside for Community Project Funding/Congressionally Directed Spending. Caltrans provides administrative oversight for this program. SCAG received an award in the amount of \$480,000 under this program to support Highways to Boulevards Regional Study.

#### 6. Regional Early Action Planning (REAP) Grants Program

As part of the 2021 California Comeback Plan under AB 140, the Regional Early Action Planning Grant of 2021 (REAP 2.0) was established to build on the success of the REAP 2019, but to expand the program focus by integrating housing and climate goals and allowing for broader planning and implementation investments. Up to approximately \$231.5 million is available for SCAG under the REAP 2.0 for eligible activities.

#### 7. Local Agency Technical Assistance Grant Funds

The Public Utilities Commission of the State of California (CPUC) awarded SCAG \$996,058 in grant funds under the Local Agency Technical Assistance (LATA) Program which supports tribes and local

agencies in California to expand broadband services to unserved and underserved communities. The funding will be used to conduct Last Mile Project Assessment for the SCAG region where the assessment would determine and provide high-level design for a maximum of three shovel-ready projects located within underserved communities.

#### 8. Carbon Reduction Program Funds

The Carbon Reduction Program (CRP) is a new program established by the Infrastructure Investment and Jobs Act (IIJA). It funds transportation projects that reduce carbon dioxide emissions from on-road transportation sources. For each fiscal year, 65 percent of CRP funding to the State is apportioned annually by population to MPOs and RTPAs (Local CRP funds). SCAG, as the MPO, is responsible for the selection of Local CRP-funded projects in the SCAG region. Following discussion with key stakeholders and consistent with the Regional Council approval, 65 percent of the Local CRP funds was made available through a Call-for-Projects process and SCAG retained 35 percent of the Local CRP funds to support various projects that achieve regional transportation goals and objectives. Use of the 35 percent of the Local CRP funds is included in the annual SCAG Overall Work Program.

#### 9. Sustainable Agricultural Lands Conservation Program (SALC)

The Sustainable Agricultural Lands Conservation Program (SALC) is a component of the Strategic Growth Council's Affordable Housing and Sustainability Program. It supports the California's greenhouse gas (GHG) emission reduction goals by making strategic investments to protect agricultural lands from conversion to more GHG intensive uses. The funding will be used to develop a Natural & Agricultural Lands Economic and Resilience Benefits Study and Landscape Analysis White Paper for SCAG's six county region.

#### 10. Safe Streets and Roads for All

The Bipartisan Infrastructure Law (BIL) established the Safe Streets and Roads for All (SS4A) discretionary program with \$5 billion in appropriated funds over 5 years, 2022-2026. The SS4A program funds regional, local, and Tribal initiatives through grants to prevent roadway deaths and serious injuries. The award funding from the FY23 cycle will be used to fund three initiatives over five years: the Regional Safety Action Plan, the Go Human Safety Program, and Quick-Build demonstrations. The award funding from the FY24 cycle will be used to create semi-permanent open streets events in partnership with LADOT.

## 11. Surface Transportation Block Grant Program (STBG)/Congestion Mitigation and Air Quality Improvement Program (CMAQ)

The Surface Transportation Block Grant (STBG) program is a federal funding source that may be used for projects to preserve and improve the conditions and performance of highways, bridges, and public roads, pedestrian and bicycle infrastructure, and transit capital projects. The Congestion Mitigation and Air Quality (CMAQ) Improvement Program is a federal funding source for transportation projects and programs to reduce congestion and improve air quality for areas that do not meet the National Ambient Air Quality Standards for ozone, carbon monoxide, or particulate matter (nonattainment areas) and for former nonattainment areas that are now in compliance (maintenance areas). Roughly \$290 million in STBG and \$290 million in CMAQ funds for a combined

amount of \$580 million annually is apportioned to the SCAG region. As of July 1, 2023, the Southern California Association of Governments (SCAG) is responsible for the selection of STBG/CMAQ-funded projects in the SCAG region. SCAG reserves the right to set aside up to 2.5 percent of the annual obligational authority for STBG and CMAQ funds apportioned to the SCAG region to support regional planning priorities that are led by SCAG and/or in partnership with the County Transportation Commissions (CTCs). Use of the 2.5 percent funds is included in the annual SCAG Overall Work Program.

#### 12. Strategic Innovation for Revenue Collection (SIRC)

The Bipartisan Infrastructure Law (BIL) established the SIRC program to provide discretionary grants to test the feasibility of a road usage fee and other user-based alternative revenue mechanisms to help maintain the long-term solvency of the Highway Trust Fund through pilot projects at the State, local, and regional level. In FY 2024-25, SCAG was awarded \$1.35 million in federal funds to demonstrate the viability and interoperability of a per-mile user-based alternative revenue mechanism with existing toll-based revenue collection mechanisms, in partnership with NextMove by Cintra.

#### **OWP Budget Document**

The core regional transportation planning document is the OWP, and its core product is the completion of the Regional Transportation Plan (RTP). The OWP is developed by SCAG on an annual basis and serves as the planning structure that SCAG must adhere to for the state fiscal year, which is July 1 through June 30 of the following calendar year. The OWP includes three component pieces:

#### 1. Regional Prospectus

The prospectus section provides the context for understanding the work activities proposed and gives information about the region. It includes, but is not limited to:

- The region's regional planning approach
- The agency's organizational structure and interagency arrangements
- An overview of governmental and public involvement
- The progress made towards implementing the RTP/SCS (Connect SoCal)

#### 2. Program/Work Elements

The Program/Work Element identifies specific planning work to be completed during the term of the OWP, as well as a narrative of previous, ongoing, and future year's work to be completed. It also includes the sources and uses of funds.

#### 3. Budget Revenue & Expenditure Reports

These summary reports list all the work elements in the OWP by funding sources and expenditure category.

The OWP, in conjunction with the Overall Work Program Agreement (OWPA) and the regional planning Master Fund Transfer Agreement (MFTA), constitutes the annual funding agreement between the State and SCAG. Although the OWP includes all planning projects to be undertaken by SCAG during the fiscal year, the OWPA and MFTA only include the CPG and Sustainable Transportation Planning Grants, including SB1 grants, described above.

#### **OWP Line Item Budget**

The OWP Budget can be viewed in two ways: The first table is a line item budget displaying how the OWP budget is allocated. The second table shows the same budget by project and major budget category.

Cost Category		Y25 Adopted	FY26 Proposed			Incr (Decr)		
500XX Staff	\$	14,058,233	\$	14,633,617	\$	575,384		
543XX Consultant		64,873,471		36,569,035		(28,304,436)		
54302 Non-Profits/IHL		-		10,500		10,500		
543xx Consultant TC		2,060,651		26,141,024		24,080,373		
543xx Consultant Technical Assistance /Pass-Through Payments		171,664,739		210,756,145		39,091,406		
54340 Legal		79,278		85,000		5,722		
55510 Office Supplies		2,500		-		(2,500)		
5528X Third party contribution		89,531,700		55,206,613		(34,325,087)		
55415 Off-site storage		100,600		115,000		14,400		
55580 Outreach/advertisement		108,000		104,500		(3,500)		
5562X Resource materials, GASB 96 & Non-GASB 96 Subscriptions		1,063,900		1,203,409		139,509		
55830 Networking meetings/special events		4,000		4,000		-		
55920 Other meeting expense		36,500		37,500		1,000		
55930 Miscellaneous other		26,500		17,081		(9,419)		
55931 Miscellaneous labor		1,662,008		935,617		(726,391)		
55932 Miscellaneous labor, future		7,346,670		17,167,552		9,820,882		
56100 Printing		3,300		-		(3,300)		
58100 Travel		199,100		278,000		78,900		
58101 Travel-local		10,000		12,000		2,000		
58110 Mileage		12,000		12,000		-		
<b>Sub-total</b>	\$	352,843,150	\$	363,288,593	\$	10,445,443		
51000 Fringe benefits		8,983,845		10,556,432	\$	1,572,587		
51001 Indirect costs		34,233,267		34,652,490	\$	419,223		
Total	\$	396,060,262	\$	408,497,515	\$	12,437,253		

<sup>\*</sup>Totals may not add due to rounding

This table shows the same budget by program and major budget category.

			FY26 Proposed Budget							
	Program	Total *	Other Costs	Non-Profit	Consultant	Consultant TC	Consultant TA &			
010	System Planning	1,807,509	1,777,509	-	30,000					
015	Transportation Finance	856,737	756,737	-		100,000				
020	Environmental Planning	1,144,224	1,144,224	-						
025	Air Quality and Conformity	1,062,210	1,062,210	-						
030	Federal Transportation Improvement Program (FTIP)	4,143,260	3,643,260	-		500,000				
045	Geographic Information Systems (GIS)	6,430,808	6,147,343	-		283,465				
050	Active Transportation Planning	595,335	595,335	-						
055	Regional Forecasting, Socioeconomic Technical & Policy Analysis	2,079,531	1,634,359	-		445,172				
060	Corridor Planning	36,821	36,821	-						
065	Sustainability Program	3,109,455	2,212,104	-	897,351					
070	Modeling	9,784,444	9,259,444	-	50,000	475,000				
080	Performance Assessment, Monitoring & Strategy	1,250,772	1,250,772	-						
090	Public Information and Communications	5,339,462	4,788,462	-		551,000				
095	Regional Outreach and Public Participation	5,223,044	4,857,744	-	60,000	305,300				
100	Intelligent Transportation Systems (ITS) and Smart Cities	12,442,336	2,320,550	-	1,226,188	8,895,598				
115	Clean Technology Program	365,983	365,983	-						
120	OWP Development and Administration	1,657,143	1,657,143	-						
130	Goods Movement	14,614,442	4,298,552	-	3,717,901	6,597,989				
140	Transit and Rail Planning	1,280,545	1,154,040	-	126,505					
145	Sustainable Communities and Strategic Partnership Planning Grant	1,169,541	40,069	-	1,129,472					
156	Climate Adaptation Planning	280,597	30,597	-			250,000			
225	Special Grant Projects	25,687,965	5,572,527	10,500	5,882,242		14,222,696			
230	Regional Aviation and Airport Ground Access Planning	470,239	470,239	-						
235	Local Information Services Program	684,859	534,859	-		150,000				
267	Clean Cities Program	137,062	137,062	-						
275	Sustainable Communities Program	7,698,698	993,458	-	3,525,000		3,180,240			
280	Future Communities Initiative	50,000	-	-	50,000					
290	Research, Planning and Engagement for Sustainable Communities	6,237,315	1,894,424	-	4,342,891					
303	Economic Empowerment	121,883	121,883	-						
305	Regional Early Action Planning (REAP) Grants Program – REAP 2.0	207,473,502	14,098,903	-	3,401,390		189,973,209			
310	Planning Strategy Development and Implementation	5,079,702	5,079,702	-						
315	Last Mile Freight Program - MSRC	60,371,884	48,241,789	-	12,130,095					
325	Regional Pilot Initiatives	4,591,849	1,061,849	-		400,000	3,130,000			
400	Planning and Implementation for the 2028 Games	13,401,471	6,401,471	-		7,000,000				
500	Federal Highway Funding Project Selection, Monitoring, and Delivery	1,816,887	1,379,387	-		437,500				
	Total Costs	408,497,515	135,020,811	10,500	36,569,035	26,141,024	210,756,145			

<sup>\*</sup>Totals may not add due to rounding

<sup>\*</sup>Includes indirect costs, fringe benefits, non-labor, and in-kind match

#### **Program/work elements**

The following section provides a summary of the OWP Programs and the Strategic Plan goal(s) each program supports.

#### 010 System Planning

Managers: Warren Whiteaker & Philip Law

#### **Program Objective:**

Transportation System Planning involves long-term planning for system preservation, system maintenance, optimization of system utilization, system safety, and strategic system expansion of all modes of transportation for people and goods in the six-county region, including Imperial, Los Angeles, Orange, Riverside, San Bernardino, and Ventura. Connect SoCal (RTP/SCS) is the primary vehicle SCAG uses to achieve our transportation system planning goals and objectives. As the MPO for this region, one of SCAG's major responsibilities is to develop, administer, and update the RTP/SCS. The primary objective of this work element is to ensure SCAG is fulfilling its roles and responsibilities in this area as the designated MPO and RTPA for this region. SCAG will ensure that Connect SoCal 2024 is consistent with state and federal requirements while addressing the region's transportation needs.

#### **Strategic Plan:**

Supports Priority #1 – Establish and implement a regional vision for a sustainable future.

Supports Priority #2 – Be a cohesive and influential voice for the region.

Supports Priority #3 – Spur innovation and action through leadership in research, analysis, and information sharing.

#### **015 Transportation Finance**

Manager: Warren Whiteaker

#### **Program Objective:**

This work program is critical to addressing some of SCAG's core activities—specifically, satisfying federal planning requirements on financial constraint; ensuring a reasonably available revenue forecast through the RTP/SCS planning horizon, and addressing system level operation and maintenance cost analyses along with capital cost evaluation of transportation investments. In FY 2024-25, this work program will continue refinement of the Connect SoCal financial plan and provide support for key financial strategies throughout the region.

#### **Strategic Plan:**

Supports Priority #1 – Establish and implement a regional vision for a sustainable future.

Supports Priority #2 – Be a cohesive and influential voice for the region.

Supports Priority #5 – Secure and optimize diverse funding sources to support regional priorities.

#### **020 Environmental Planning**

Manager: Sarah Dominguez

#### **Program Objective:**

In accordance with the California Environmental Quality Act (CEQA), SCAG prepares environmental documentation to ensure regulatory compliance with applicable federal and state environmental laws, monitors changes in environmental compliance requirements, and provides tools and services related to CEQA and CEQA streamlining efforts to support local jurisdictions. SCAG serves as the lead agency responsible for preparing the RTP/SCS Program Environmental Impact Report (PEIR) and addendums, and ensures completion of environmental documentation, such as Categorical Exemptions, for SCAG's existing programs, as needed. Staff works closely with local and regional agencies and stakeholders and conducts consultation and public outreach during the preparation of environmental documentation.

The Intergovernmental Review (IGR) program provides informational resources to regionally significant projects, plans, and programs to facilitate the consistency of these projects with SCAG's adopted regional plans, to be determined by the lead agencies; functions as a clearinghouse for applications for federal grants and financial assistance programs, federally required state plans, federal development activities, and environmental documents; serves as an internal resource for submitted project information to support the Connect SoCal update and regional performance monitoring and assessment; and coordinates internal input to integrate performance monitoring in the review of environmental documents for regionally significant projects.

#### **Strategic Plan:**

Supports Priority #1 – Establish and implement a regional vision for a sustainable future.

Supports Priority #3 – Spur innovation and action through leadership in research, analysis and information sharing.

#### 025 Air Quality and Conformity

Manager: Sarah Dominguez

#### **Program Objective:**

The Air Quality Planning and Conformity program oversees and performs regional transportation conformity

determinations and related air quality planning, analysis, documentation, and policy implementation in SCAG region. This includes preparing transportation conformity analyses for RTP/SCS, FTIP, and their amendments; fulfilling federally required interagency consultation, processing and acting as clearinghouse for particulate matter (PM) hot spot analyses for transportation projects through the Transportation Conformity Working Group (TCWG); monitoring, participating in, and reporting on relevant federal, California, and regional air quality rulemaking; collaborating with the California Air Resources Board (ARB) and local air districts on development of air quality management plans/state implementation plans (AQMPs/SIPs); identifying and proactively addressing potential conformity failures and potential highway sanctions; developing SCAG's portion of South Coast Air Quality Management Plan (commonly known as Appendix IV-C); ensuring the timely implementation of transportation control measures (TCMs); and participating in the development and implementation of the Mobile Source Air Pollution Reduction Review Committee (MSRC) work programs.

#### **Strategic Plan:**

Supports Priority #2 – Be a cohesive and influential voice for the region.

Supports Priority #3 – Spur innovation and action through leadership in research, analysis and information sharing.

#### **030 Federal Transportation Improvement Program (FTIP)**

Manager: Warren Whiteaker

#### **Program Objective:**

The Federal Transportation Improvement Program (FTIP) is a federally mandated four-year program of all surface transportation projects and programs that will receive federal funding or are subject to a federally required action. The FTIP is a key programmatic tool that helps to implement the RTP/SCS. The 2023 FTIP was federally approved for transportation conformity on December 16, 2022, and the 2025 FTIP is anticipated to be federally approved for transportation conformity in December 2024. The FTIP is developed to incrementally implement the programs and projects in the RTP/SCS in accordance with federal and state requirements. The FTIP is amended on an on-going basis, as necessary, thereby allowing projects consistent with the RTP/SCS to move forward toward implementation. SCAG continues to work with consultant to enhance the functionality of the eFTIP database to ensure requirements to programming and performance monitoring are consistent with federal guidance.

Consistent with the findings of the region's 2022 Federal Certification Review, SCAG also selects, monitors, and manages Congestion Mitigation and Air Quality Improvement (CMAQ), Surface Transportation Block Grant (STBG), and Carbon Reduction Program (CRP) federally funded projects. Selected projects advance Connect SoCal and associated performance targets.

#### **Strategic Plan:**

Supports Priority #1 – Establish and implement a regional vision for a sustainable future.

Supports Priority #2 – Be a cohesive and influential voice for the region.

Supports Priority #5 – Secure and optimize diverse funding sources to support regional planning.

#### 045 Geographic Information Systems (GIS)

Managers: Hsi-Hwa Hu & Jonathan Holt

#### **Program Objective:**

Analyzing and visualizing regional geographic data, often on a map, is where many Planning efforts begin. This program provides agency-wide GIS operations and support. It fosters widespread use of geographic data in data-driven planning, geospatial analysis, data visualization, GIS mapping, as well as GIS application development by leveraging location intelligence. To enhance GIS workflows, staff applies GIS modeling and analytics techniques to streamline regional geospatial database development and maintenance processes. GIS staff establishes innovative analytical and visualization methodologies to facilitate and support policy and planning analysis. In addition, GIS staff provides professional GIS technical support and training to SCAG staff. To support SCAG's ongoing role as a Regional Information Center, the program manages and maintains regional geospatial data and information for policy and planning analysis for Southern California and provides data and visualization services and support to better serve the needs of the agency and stakeholders.

Additional goals include developing cutting-edge web-GIS applications and tools for information sharing and innovative planning; developing and managing SCAG's Enterprise GIS and RDP systems (including GIS hardware/software, GIS database, GIS analysis, and GIS applications); developing and implementing GIS governance and GIS data management standards and providing value-added GIS technical services and products to our local jurisdictions.

#### **Strategic Plan:**

Supports Priority #3 - Spur innovation and action through leadership in research, analysis and information sharing.

Supports Priority #4 - Build a unified culture anchored in the pursuit of organizational excellence.

#### **050 Active Transportation Planning**

Manager: Philip Law

#### **Program Objective:**

SCAG will continue to research and explore opportunities and partnerships to implement the core regional active transportation strategies. In addition, SCAG will develop partnerships and strategies that are coordinated with the deployment of shared mobility services to advance complete streets goals and reduce the use of Single Occupancy Vehicles (SOVs) for short trips. SCAG will also work with Caltrans, counties, and individual cities to

fund local active transportation plans and multi-jurisdictional active transportation projects that are part of Connect SoCal, the 2024 RTP/SCS.

SCAG will also continue to manage the Regional Active Transportation Program, including providing technical assistance to project sponsors, managing planning and program grants, tracking project delivery, and preparing program amendments, as necessary. SCAG will provide leadership and input at the state and regional levels to ensure future funding cycles align with regional planning goals. Through continued collaboration with the California Transportation Commission, Caltrans and the Southern California county transportation commissions, SCAG will also work to improve the application and allocation procedures.

Efforts will also be continued to expand and support capability to measure the impact of active transportation investments, including through better data collection, modeling, and co-benefit analysis (focusing on greenhouse gas emissions, public health and the economy).

#### **Strategic Plan:**

Supports Priority #1 – Establish and implement a regional vision for a sustainable future.

Supports Priority #2 – Be a cohesive and influential voice for the region.

Supports Priority #3 – Spur innovation and action through leadership in research, analysis, and information sharing.

#### 055 Regional Forecasting, Socioeconomic Technical & Policy Analysis

Managers: Ryan Wolfe & Hsi-Hwa Hu

#### **Program Objective:**

The key focus of this work element is to collect, compile, assess, analyze, and research socioeconomic, technology advancement, and demographic data and their trends, develop value-added information products, including but not limited to regional and county-level population, household and employment estimates and projections to inform regional planning and policy development.

This program also addresses the following: promote and advance in-house research and capacity with trainings and teaching research methodology, data, analytical tools - GIS, statistics, programming across the agency. Collaboration with universities, research institutes and planning partners and peer agencies jointly conduct research and data sharing on important and emerging regional challenges and issues. Serve as the regional data and information hub, promote data and information driven decision-making process and outcome. Additional program objectives include actively promoting and advocating for SCAG's innovative planning practices and experiences across the nation and internationally by organizing and conducting summits, workshops, symposiums, participation, presentation at key conferences, and publications in the peer-reviewed journals.

## Overall Work Program

#### **Strategic Plan:**

Supports Priority #1 - Establish and implement a regional vision for a sustainable future.

Supports Priority #2 - Be a cohesive and influential voice for the region.

Supports Priority #3 - Spur innovation and action through leadership in research, analysis and information sharing.

#### **060 Corridor Planning**

Manager: Philip Law

#### **Program Objective:**

Staff will provide input to the RTP/SCS on the design concept and scope of major transportation corridor investments, as identified upon the completion of corridor planning studies conducted under this work element and in partnership with other agencies. Staff will also initiate and/or support our partners in developing comprehensive, multi-modal and sustainable corridor plans that will meet the needs of the region, including providing a greater diversity of mobility choices and a well maintained, sustainable and safer transportation system. Additionally, staff will ensure that corridor planning studies are completed in accordance with federal transportation planning requirements as identified in 23 CFR 450. Lastly, staff will engage with state and local partners, including Caltrans and local jurisdictions, on efforts to reconnect communities by planning for the removal, retrofit, or mitigation of existing transportation facilities (e.g., highways or rail lines).

#### **Strategic Plan:**

Supports Priority #1 – Establish and implement a regional vision for a sustainable future.

Supports Priority #2 – Be a cohesive and influential voice for the region.

Supports Priority #3 – Spur innovation and action through leadership in research, analysis, and information sharing.

#### **065 Sustainability Program**

Manager: Ryan Wolfe

#### **Program Objective:**

SCAG's Sustainability Program is a core effort for implementing the Connect SoCal, the 2024 RTP/SCS. The program demonstrates that the region can achieve mobility, air quality, and public health goals through local land use and policy changes along with targeted transportation investments. The program also focuses on developing regional resiliency strategies; explores pressing issues and possible challenges Southern California's residents may face in the coming decades, including climate change impacts to public health; furthers the region's ability to model the impacts of transportation and land use changes on public health; and considers ways to address potential disruptions to anticipated regional development patterns and transportation

investments.

#### **Strategic Plan:**

Supports Priority #1 - Establish and implement a regional vision for a sustainable future.

#### 070 Modeling

Manager: Hsi-Hwa Hu

#### **Program Objective:**

Provide data and modeling services for the development and implementation of the RTP/SCS, FTIP, and other major land use and transportation planning initiatives. Analyze socioeconomic data and build analytical foundations for planning activities. Develop small area demographic and employment growth forecast through collaborating with local jurisdictions and peer planning agencies and building consensus. Continue to provide small area socioeconomic data for scenario planning and transportation modeling. Provide member agencies tools and data to analyze the impacts of their land use and planning decisions. Develop, maintain, and improve SCAG's forecasting and modeling tools to more effectively forecast small area growth, impacts of alternative scenarios, regional travel demand and estimate resulting air quality. Maintain a leadership role in the Southern California modeling community by coordinating the Region's modeling activities. Provide technical assistance and data services to support planning analysis of member agencies and other public institutions. Promote model consistency through an active subregional modeling program. Continue ongoing modeling collaboration with SCAG's partners to advance the region's modeling practices.

#### **Strategic Plan:**

Supports Priority #1 - Establish and implement a regional vision for a sustainable future.

Supports Priority #2 - Be a cohesive and influential voice for the region.

Supports Priority #3 - Spur innovation and action through leadership in research, analysis and information sharing.

#### 080 Performance Assessment, Monitoring, & Strategy

Manager: Sarah Dominguez

#### **Program Objective:**

Provide performance assessment and monitoring of the SCAG region that is consistent with federal performance-based planning, monitoring, and reporting guidance. Ensure the region is on track toward achieving the goals of the RTP/SCS (Connect SoCal) and in the implementation of Connect SoCal. Performance Assessment, Monitoring, and Strategy tasks including the collection and analysis of data needed to identify and evaluate regional growth and development trends, transportation system performance, environmental quality,

regional sustainability and climate resilience, public health, housing affordability, and the socioeconomic well-being of people in the region.

The results of the regional performance monitoring and assessment program provide the basis for informed policy making, investment planning, and the effective implementation of Connect SoCal. To support this effort, SCAG is in the process of developing a regional performance monitoring dashboard application to enhance the visualization, communication, and reporting of regional performance relative Connect SoCal objectives. The provision of assistance to local jurisdictions in the implementation of the revised CEQA transportation impact assessment requirements established through SB 743 is also included in this task item. This program also coordinates with the California Department of Transportation (Caltrans) in the management of the annual local data collection process in support of the Highway Performance Monitoring System (HPMS).

#### **Strategic Plan:**

Supports Priority #1 – Establish and implement a regional vision for a sustainable future.

Supports Priority #2 – Be a cohesive and influential voice for the region.

Supports Priority #3 – Spur innovation and action through leadership in research, analysis and information sharing.

#### 090 Public Information & Communications

Manager: Ana Vallianatos

#### **Program Objective:**

Develop and execute a comprehensive external communications program that informs the region's diverse audiences about SCAG programs, plans, initiatives, and services. SCAG's communications strategies facilitate the agency's transportation planning activities by helping to inform the general public, media, agency stakeholders and partners about the existence, purpose and potential impact of these activities, and to convey this information in ways that are engaging and easy to understand for general audiences. SCAG communicates through various email and social media channels, engagement with local media, video production, websites, print collateral and workshops/events.

#### **Strategic Plan:**

Supports Priority #1 – Establish and implement a regional vision for a sustainable future.

Supports Priority #2 – Be a cohesive and influential voice for the region.

#### 095 Regional Outreach & Public Participation

Manager: Kevin Gilhooley & Carmen Flores

#### **Program Objective:**

Provide support for federal and state mandated public outreach for SCAG's planning activities. Engage regional stakeholders in the SCAG planning and programming process through the support, assessment, and enhancement of outreach efforts to local governments, tribal governments, and members of the various stakeholder entities, including academia, business, community, and environmental groups, as well as other interested parties. The SCAG Regional Offices are critical components in these efforts, with SCAG staff assigned to an office in each county in the SCAG region.

#### **Strategic Plan:**

Supports Priority #2 – Be a cohesive and influential voice for the region.

Supports Priority #4 – Build a unified culture anchored in the pursuit of organizational excellence.

#### 100 Intelligent Transportation Systems (ITS) and Smart Cities

Manager: Kate Kigongo, Philip Law & Warren Whiteaker

#### **Program Objective:**

Under this program, staff will identify and create plans, policies, and tools to support deployment and integration of technologies and Smart Cities strategies, to achieve regional goals including mobility and sustainability. SCAG will plan for and support ubiquitous regional broadband deployment, access and adoption to provide the necessary infrastructure and supporting policies for Smart Cities Strategies and other transportation planning initiatives and will work towards documenting and disseminating the benefits of these strategies throughout the region. SCAG will continue engaging with regional stakeholders on ITS and ITS related matters, including use and maintenance of the updated Regional ITS Architecture. Additionally, SCAG will maintain the web-accessible Architecture and provide documentation to maximize its usability and ensure on-going maintenance. SCAG will seek to provide training and educational opportunities to stakeholders on ITS related topics in partnership with FHWA/Caltrans as opportunities become available.

#### **Strategic Plan:**

Supports Priority #1 - Establish and implement a regional vision for a sustainable future.

Supports Priority #2 - Be a cohesive and influential voice for the region.

Supports Priority #3 - Spur innovation and action through leadership in research, analysis and information sharing.

Supports Priority #5 - Secure and optimize diverse funding sources to support regional priorities.

#### 115 Clean Technology Program

Manager: Kate Kigongo

#### **Program Objective:**

Through the Clean Technology Program, SCAG will work towards the Connect So Cal long term vision of a zero-emission transportation system, using cleaner mobility options where zero emission options are not feasible. SCAG will identify and create plans, policies, and tools to support demonstration, deployment and integration of clean mobility strategies consistent with regional goals; to continue engaging with regional stakeholders on clean mobility related matters, develop planning tools, provide technical assistance, and prepare the region for funding opportunities to support this objective; and to develop and convey Clean Mobility strategies in the Connect SoCal update and support modeling efforts on clean mobility assumptions and analysis.

#### **Strategic Plan:**

Supports Priority #1 - Establish and implement a regional vision for a sustainable future.

Supports Priority #2 - Be a cohesive and influential voice for the region.

Supports Priority #3 - Spur innovation and action through leadership in research, analysis and information sharing.

Supports Priority #5 - Secure and optimize diverse funding sources to support regional priorities.

#### 120 OWP Development & Administration

Manager: Kana Sato-Nguyen

#### **Program Objective:**

Develop, administer, and monitor the Overall Work Program (OWP). The OWP is a required function of SCAG as the Metropolitan Planning Organization (MPO) for this region and provides a detailed description of the planning activities that will be completed by the MPO and its partners in the fiscal year.

#### **Strategic Plan:**

Supports Priority #5 – Secure and optimize diverse funding sources to support regional priorities.

#### 130 Goods Movement

Manager: Philip Law

#### **Program Objective:**

This work program focuses on integrating freight related transportation initiatives into the regional transportation planning process, including through development of the Comprehensive Sustainable Freight

Plan and Implementation Strategy. This includes but is not limited to a systems level plan for inland port strategies, along with strategic operational approaches to address increasing supply chain volatility and to prepare for major events. Under this program, SCAG will plan and advocate for funding, policies, and programs to optimize the intermodal goods movement network through increases in economic efficiency, congestion mitigation, safety and air quality improvements, mitigation of community impacts, and enhancements to system security.

#### **Strategic Plan:**

Supports Priority #1 – Establish and implement a regional vision for a sustainable future.

Supports Priority #2 – Be a cohesive and influential voice for the region.

Supports Priority #3 – Spur innovation and action through leadership in research, analysis, and information sharing.

Supports Priority #5 – Secure and optimize diverse funding sources to support regional priorities.

#### 140 Transit and Rail Planning

Manager: Philip Law

#### **Program Objective:**

SCAG supports and engages transit and rail operations in corridor and regional planning efforts and in further refining the transit and rail strategies for inclusion in future updates to Connect SoCal. SCAG will continue to implement FTA requirements for performance-based planning and coordinate with transit operators to address transit safety and transit asset management (TAM). SCAG will continue to assess and monitor regional transit system performance and work with transit operators through the Regional Transit Technical Advisory Committee to ensure stakeholder input and participation in the metropolitan transportation planning process, consistent with the SCAG MOUs with the transit operators.

#### **Strategic Plan:**

Supports Priority #1 – Establish and implement a regional vision for a sustainable future.

Supports Priority #3 – Spur innovation and action through leadership in research, analysis, and information sharing.

#### 145 Sustainable Communities and Strategic Partnerships Planning Grant Program

Manager: Philip Law

#### **Program Objective:**

To encourage local and regional planning that furthers state goals; to identify and address statewide, interregional, or regional transportation deficiencies on the State highway system; and to support planning actions at the local and regional levels that advance climate change efforts on the transportation system.

#### **Strategic Plan:**

Supports Priority #1 – Establish and implement a regional vision for a sustainable future.

Supports Priority #2 – Be a cohesive and influential voice for the region.

Supports Priority #3 – Spur innovation and action through leadership in research, analysis, and information sharing.

#### 156 The Soboba Tribal Climate Change Adaptation Plan

Manager: Ryan Wolfe

#### **Program Objective:**

To encourage local and regional identification of transportation system vulnerabilities and climate-related risks to existing transportation infrastructure, identification of adaptation planning projects that address climate risk impacts to existing transportation infrastructure, and planning for specific climate projects that can be programmed in existing local or regional transportation plans.

#### **Strategic Plan:**

Supports Priority #5 - Secure and optimize diverse funding sources to support regional priorities.

#### **225 Special Grant Projects**

Manager: Sarah Dominguez, Victor Negrete & Kate Kigongo

#### **Program Objective:**

To fund and participate in environmental and transportation specialized projects with funding from discretionary grants and/or local funds contributed by local jurisdictions. Grants assist the region and local agencies to better integrate land use, technology and transportation planning to develop alternatives for addressing growth, sustainability and to assess efficient infrastructure investments that meet community needs. In addition, staff secured a grant through the Office of Traffic Safety to support Go Human, SCAG's Regional Active Transportation Safety and Encourage Campaign. The Campaign was implemented in partnership with the six county health departments and six county transportation commissions and aimed to increase rates of walking and biking while reducing collisions. The multi-pronged campaign included

partnership development with local agencies on temporary safety demonstration projects utilizing Go Human's Kit of Parts Lending Library, safety messaging campaigns and increasing public awareness of traffic safety measures through outreach and engagement. The multi-faceted campaign will include partnering with local agencies on demonstration projects, coordinating safety trainings and workshops, and increasing public awareness of the rules of the road through outreach and advertising partnerships.

#### **Strategic Plan:**

Supports Priority #1 – Establish and implement a regional vision for a sustainable future.

Supports Priority #2 – Be a cohesive and influential voice for the region.

Supports Priority #3 – Spur innovation and action through leadership in research, analysis, and information sharing.

Supports Priority #5 – Secure and optimize diverse funding sources to support regional priorities.

#### 230 Regional Aviation & Airport Ground Access Planning

Manager: Philip Law

#### **Program Objective:**

The Regional Aviation and Airport Ground Access Planning (Aviation) program focuses on the region's airports and aviation system primarily from the perspective of airport ground access and the surface transportation system. Although SCAG does not have regulatory or developmental authority over the airports, it does plan for and identify airport ground access strategies in the regional transportation plan. SCAG also plays a critical consultative and collaborative role with the airports, federal agencies, Caltrans, the transportation agencies and commissions, academic institutions, industry associations, and other transportation stakeholders. Staff will continue ongoing work on regional airport and airport ground access planning, and explore new areas of research on aviation systems planning. There will be considerable collaboration with regional partners through ongoing communication and participation on working groups and committees, including the Aviation Technical Advisory Committee (ATAC), which SCAG manages and convenes.

#### **Strategic Plan:**

Supports Priority #1 – Establish and implement a regional vision for a sustainable future.

Supports Priority #2 – Be a cohesive and influential voice for the region.

Supports Priority #3 – Spur innovation and action through leadership in research, analysis, and information sharing.

#### 235 Local Information Services Program

Manager: Hsi-Hwa Hu

#### **Program Objective:**

The Local Information Services Program mainly focuses on the Local Information Services Team (LIST) and the Toolbox Tuesday Training Series to build local capacity in innovative and integrated transportation and planning tools and resources. LIST aims to (1) link SCAG's available information products (e.g., data, applications, model policies and best practices, topical white papers, etc.) to help address local needs, (2) provide local jurisdiction staff an opportunity to offer feedback on how SCAG can improve its products to facilitate better collaboration, and (3) coordinate and conduct one-on-one technical assistance meetings with local jurisdictions. Internally, LIST also work closely with subject matter experts at SCAG to provide technical, outreach, education, and engagement guidance on a number of proposed applications for local jurisdictions while aligning the objectives between local and regional planning. The Toolbox Tuesdays serve as important opportunities for intergovernmental communication. By bringing together planners from diverse areas of the region, the sessions provide opportunities for local jurisdictions to learn from each other about the successes and failures in new approaches to transportation and land use planning. In a region as vast as SCAG, forums, where staff from dense urban communities can share their concerns and successes with planners from less populated areas, are highly valued. Toolbox Training sessions equip local government planners to think beyond their traditional roles and respond to new mandates that require collaboration and public participation.

#### **Strategic Plan:**

Supports Priority #2 - Be a cohesive and influential voice for the region.

Supports Priority #3 - Spur innovation and action through leadership in research, analysis and information sharing.

Supports Priority #4 - Build a unified culture anchored in the pursuit of organizational excellence.

#### **267 Clean Cities Program**

Manager: Kate Kigongo

#### **Program Objective:**

Administer the U.S. Department of Energy (DOE) Clean Cities Program for the SCAG Clean Cities Coalition, including performing outreach and marketing in support of expanding alternative fuels in the SCAG region. Partner with public and private entities to displace petroleum gasoline use by encouraging purchase of alternative vehicles, increasing efficiency of existing fleet vehicles, and reduction of vehicle miles traveled (VMT).

#### **Strategic Plan:**

Supports Priority #1 - Establish and implement a regional vision for a sustainable future.

Supports Priority #2 - Be a cohesive and influential voice for the region.

Supports Priority #3 - Spur innovation and action through leadership in research, analysis and information sharing.

#### **275 Sustainable Communities Program**

Manager: Victor Negrete, Philip Law & Kate Kigongo

#### **Program Objective:**

The Sustainable Communities Program (SCP) is a proven, recognized and effective framework for deploying essential planning resources throughout the SCAG region. This collaborative initiative provides assistance to local jurisdictions to coordinate sustainable transportation, land use and regional policies and issues in local planning. The SCP seeks to provide needed planning resources to local jurisdictions for active transportation and multimodal planning efforts, sustainability, land use and planning for affordable housing; develop local plans that support the implementation of key strategies and goals outlined in Connect SoCal, the 2024 RTP/SCS; and increase the region's competitiveness for federal and state funds. The program seeks planning solutions to local growth challenges and results in strategies that promote local and regional sustainability through the integration of transportation and land use, with particular focus on developing and practical strategies to reduce greenhouse gases. It will continue to be a critical tool in achieving SB 375 targets and other State goals aimed at reducing GHG emissions.

#### **Strategic Plan:**

Supports Priority #1 – Establish and implement a regional vision for a sustainable future.

Supports Priority #2 – Be a cohesive and influential voice for the region.

Supports Priority #3 – Spur innovation and action through leadership in research, analysis, and information sharing.

#### 280 Future Communities Initiative

Manager: Hsi-Hwa Hu

#### **Program Objective:**

The Future Communities Initiative includes action items aimed at harnessing the power of new technologies, big data, open data as well as enhanced analytics to promote innovation in regional and local planning and reduce transportation demand. Tools and resources provided through the initiative will enable more informed regional and local policy making, increase the efficiency of public service delivery, and ensure the financial sustainability of future cities. The Future Communities Initiative will play a key role in reducing VMT and GHG emissions by modernizing regional land-use and transportation planning tools, fostering data-driven collaboration with SCAG's partner agencies, and providing local agencies with planning resources to pilot new

technologies and initiatives to reduce travel demand.

#### **Strategic Plan:**

Supports Priority #1 - Establish and implement a regional vision for a sustainable future.

Supports Priority #3 - Spur innovation and action through leadership in research, analysis and information sharing.

#### 290 Research, Planning and Engagement for Sustainable Communities

Managers: Ryan Wolfe, Ma'Ayn Johnson, Sarah Dominguez, Warren Whiteaker, Hsi-Hwa Hu, Philip Law, & Victor Negrete

#### **Program Objective:**

SCAG staff initiated the implementation of Connect SoCal immediately after its adoption, and has since launched research, planning and studies in preparation for the next plan, Connect SoCal 2028. Much of SCAG's research and planning is focused on reducing single occupancy vehicle trips and transportation related GHG through advancing mode shift, transportation demand management, operational efficiency, system accessibility, and integration of future transportation, employment and land use. Research is also focused on aligning land use and encouraging cities and counties to adopt land uses that promote growth in Connect SoCal identified Priority Growth Areas.

#### **Strategic Plan:**

Supports Priority #1 – Establish and implement a regional vision for a sustainable future.

Supports Priority #2 – Be a cohesive and influential voice for the region.

Supports Priority #3 – Spur innovation and action through leadership in research, analysis, and information sharing.

Supports Priority #5 – Secure and optimize diverse funding sources to support regional priorities.

#### **303 Economic Empowerment**

Manager: Victor Negrete

#### **Program Objective:**

The Economic Empowerment Program is focused on the implementation of targeted, place-based programs aimed at achieving economic empowerment across intersectional policy goals identified in the RTP/SCS and the Regional Housing Needs Allocation (RHNA) process. The staff in this program are also charged with identifying new partnerships, projects and funding sources to develop new programs for implementation of Connect SoCal 2024.

#### **Strategic Plan:**

Supports Priority #1 - Establish and implement a regional vision for a sustainable future.

Supports Priority #3 – Spur innovation and action through leadership in research, analysis and information sharing.

Supports Priority #5 – Secure and optimize diverse funding sources to support regional priorities.

#### 305 Regional Early Action Planning (REAP) Grants Program – REAP 2.0

Managers: Ma'Ayn Johnson, Kate Kigongo, Hsi-Hwa Hu & Victor Negrete

#### **Program Objective:**

The REAP 2.0 program seeks to accelerate progress towards state housing goals and climate commitments through a strengthened partnership between the state, its regions, and local entities. REAP 2.0 seeks to accelerate infill housing development, reduce Vehicle Miles Traveled (VMT), increase housing supply at all affordability levels, affirmatively further fair housing, and facilitate the implementation of adopted regional and local plans to achieve these goals. SCAG's REAP 2.0 Program was developed through an outreach process with a variety of strategies to reach a wide range of regional stakeholders. SCAG's REAP 2.0 Program combines coordinated and transformative housing development, finance, land use, and transportation strategies to help achieve California's housing and greenhouse gas emission reduction goals. This program includes several projects across three major Program Areas, including Early Program Initiatives, Programs to Accelerate Transformative Housing (PATH) Program, and the Transportation Partnership Programs (TPP).

#### **Strategic Plan:**

Supports Priority #1 – Establish and implement a regional vision for a sustainable future.

Supports Priority #3 – Spur innovation and action through leadership in research, analysis and information sharing.

Supports Priority #5 – Secure and optimize diverse funding sources to support regional priorities.

#### **310 Planning Strategy Development and Implementation**

Manager: Sarah Dominguez & Philip Law

#### **Program Objective:**

This program will develop a strategic framework for coordinating the implementation, monitoring, and performance assessment of the current Connect SoCal (Regional Transportation Plan/Sustainable Communities Strategy) alongside coordinating the integration of existing strategies, emerging trends and technologies across all SCAG departments to develop of the next Connect SoCal. This project will coordinate and advance planning division priorities and major work programs, and coordinate projects that fall in

different departments. Additionally, this program will foster partnerships with federal, state, regional, and local agencies. To accomplish above objectives, the Planning Strategy Department will coordinate planning teams in the following program areas: Connect SoCal Development, Connect SoCal Strategies, and Performance Measurement and Monitoring., Local Planning and Program Assistance, and Local Jurisdiction Technical and Information Assistance.

#### **Strategic Plan:**

Supports Priority #1 – Establish and implement a regional vision for a sustainable future.

Supports Priority #2 – Be a cohesive and influential voice for the region.

Supports Priority #3 – Spur innovation and action through leadership in research, analysis and information sharing.

Supports Priority #5 – Secure and optimize diverse funding sources to support regional priorities.

#### 315 Last Mile Freight Program – MSRC

Manager: Philip Law

#### **Program Objective:**

SCAG has partnered with the Mobile Source Air Pollution Reduction Review Committee (MSRC) to establish the Last Mile Freight Program (LMFP). The LMFP is intended to achieve immediate reductions in criteria pollutants and greenhouse gas emissions from commercially deployed vehicles/equipment serving the last mile delivery market. The LMFP will inform both industry and the public regarding zero-emissions/near-zero emissions vehicle/equipment and supporting infrastructure performance and how this information can be used to scale emissions reductions to contribute to regional air quality goals.

#### **Strategic Plan:**

Supports Priority #1 – Establish and implement a regional vision for a sustainable future.

Supports Priority #2 – Be a cohesive and influential voice for the region.

Supports Priority #3 – Spur innovation and action through leadership in research, analysis, and information sharing.

#### 325 Regional Pilot Initiative (PRI) Phase 2

Manager: Kate Kigongo

#### **Program Objective:**

To demonstrate innovative, next generation technologies and models of regional significance, specifically those with the potential to change transportation and housing paradigms towards building more sustainable communities. RPI relies on partnerships with the public sector (local jurisdictions, transit agencies, County Transportation Commissions, etc.) to permit, construct and operate these pilots, and with private sector vendors

to implement the pilots. This multi-pronged program explores concepts such as accelerating active transportation improvements and the adoption of e-bike programs, Universal Basic Mobility, adoption of open-loop fare payment systems, and the improvement and expansion of mobility hubs across the region, among other priorities.

#### **Strategic Plan:**

Supports Priority #3 - Spur innovation and action through leadership in research, analysis and information sharing.

Supports Priority #5 - Secure and optimize diverse funding sources to support regional priorities.

#### 400 Planning and Implementation for the 2028 Games

Manager: Philip Law & Victor Negrete

#### **Program Objective:**

SCAG will develop and implement a coordinated regional approach to managing transportation demand during the 2028 Olympics and Paralympics (Games), with a focus on regional transportation demand management (TDM), outreach and education to the public, employers, and businesses, freight delivery strategies, and active transportation related activities, including quick builds and community hubs. Additionally, SCAG will review and evaluate effectiveness to highlight policies and strategies that provide enduring benefits for regional mobility, communities, environment, and economy.

#### **Strategic Plan:**

Supports Priority #1 – Establish and implement a regional vision for a sustainable future.

Supports Priority #2 – Be a cohesive and influential voice for the region.

Supports Priority #3 – Spur innovation and action through leadership in research, analysis, and information sharing.

#### 500 Federal Highway Funding Project Selection, Monitoring, and Delivery

Manager: Warren Whiteaker

#### **Program Objective:**

To select, monitor, and deliver Congestion Mitigation and Air Quality Improvement (CMAQ), Surface Transportation Block Grant (STBG), and Carbon Reduction Program (CRP) federally funded projects that advance Connect SoCal and associated federal performance targets.

#### **Strategic Plan:**

Supports Priority #1 – Establish and implement a regional vision for a sustainable future.

Supports Priority #2 – Be a cohesive and influential voice for the region.

Supports Priority #5 – Secure and optimize diverse funding sources to support regional priorities.

## FTA GRANT BUDGET

#### FTA DISCRETIONARY AND FORMULA GRANT BUDGET

#### **Program Overview**

SCAG is the Designated Recipient of FTA Urbanized Area Formula Grants under 49 U.S.C. Section 5307 for the large urbanized areas (UZAs) with populations of 200,000 or more (according to the latest U.S. Census) in the SCAG region. Under the reauthorization bill that was signed into Law on November 15, 2021, the Infrastructure Investment and Jobs Act (referred to as the Bipartisan Infrastructure Bill), funding is authorized for 49 U.S.C. Section 5339 Bus and Bus Facilities Formula Grants Program and U.S.C. Section 5312 National Research & Technology Program to SCAG due to being the Section 5307 Designated Recipient.

As the Designated Recipient, SCAG is responsible to apply for and pass through Section 5339 and Section 5312 grant funds for specialized transportation programs and projects, which provide capital funding to replace, rehabilitate and purchase buses, vans, fixed guide-way, as well as to construct related facilities and purchase related equipment. All the pass-through projects were completed over the last several Fiscal Years. In FY 2025-26, the FTA Discretionary and Formula Grant Budget includes only cash contributions (no federal funding) to support compliance monitoring for the post-implementation project.

#### **Line Item Budget**

The following table shows the FTA Discretionary and Formula Grant line item budget.

Cost Category	FY25 Adopted		F	FY26 Proposed				Incr (Decr)
500XX Staff	\$	4,152	\$	3,519	\$	(633)		
54300 SCAG Consultant	\$	213,719	\$	200,000	\$	(13,719)		
54360 Pass Through Payments								
ATNs'		-		-		-		
54360 Total	\$	-	\$	-	\$	-		
55930 Miscellaneous Other	\$	-	\$	-	\$	-		
55931 Miscellaneous Labor	\$	-	\$	-	\$	-		
55932 Miscellaneous Labor Future	\$	46,977	\$	30,000	\$	(16,977)		
59090 Exp Local Other								
ATNs'		-		-		-		
59090 Total	\$	-	\$	-	\$	-		
Sub-total	\$	264,848	\$	233,519	\$	(31,329)		
51000 Fringe Benefits	\$	2,701	\$	2,582	\$	(119)		
51001 Indirect Costs	\$	10,180	\$	8,393	\$	(1,787)		
Total	\$	277,729	\$	244,494	\$	(33,235)		

<sup>\*</sup>Totals may not add due to rounding

## **TDA PROGRAM BUDGET**

#### **TDA BUDGET**

#### **Program Overview**

State of California Public Utilities Code Section 99233.2 authorizes the Transportation Commissions in Los Angeles, Orange, Riverside and San Bernardino counties to allocate up to <sup>3</sup>/<sub>4</sub> of 1 percent of their local transportation funds to SCAG as the multi-county planning agency for the region.

SCAG uses TDA to fund various activities in the Overall Work Program, as shown beginning on page 20, as well as other direct activities. SCAG uses TDA to fund local initiatives and to provide cash match as needed for projects funded with state or federal funds. For Other Work Program Budget, TDA funds SCAG signature events such as General Assembly, Demographic Workshop as well as Economic Summit.

#### **Line Item Budget**

In FY 2025-26, the TDA budget includes \$10,446,096 for consultants and staff-related costs to support local transportation planning projects as well as SCAG signature events.

## **TDA PROGRAM BUDGET**

The following table shows the TDA Budget line item budget for OWP and Other Work Program.

	FY25	FY26	Incr (Decr)
	Adopted	Proposed	
REVENUES:			
TDA Revenue	5,967,359	8,781,377	2,814,018
Transfer from Fund Balance	5,588,888	1,664,719	(3,924,169
Total Revenues	11,556,247	10,446,096	(1,110,151)
Overall Work Program (OWP)			
EXPENDITURES:			
500XX Staff	1,458,290	1,075,654	(382,636
5430X SCAG consultant	3,364,150	2,139,678	(1,224,472
54302 Non-Profits/IHL	-	10,500	10,500
54304 Consultants-Technical Assistance/Pass-Through Payments	271,240	2,288,445	2,017,205
54340 Legal	79,278	85,000	5,722
55210 Software Support	-	-	-
55520 Graphic Supplies	-	-	-
55460 AV, IT or Facilities Materials & Equipment < \$5,000	-	-	-
55620 Res Mats/Non GASB 96 subscriptions	450,000	376,509	(73,491
55621 Subscriptions (GASB 96)	613,900	-	(613,900
55580 Outreach/Advertisement	102,000	2,000	(100,000
55830 Networking Meetings/Special Events	4,000	-	(4,000
55610 Prof Membership	-	-	-
55840 Training Registration	-	-	-
55914 RC General Assembly	-	-	-
55915 Demographic Workshop	-	-	-
55916 Economic Summit	-	-	-
55920 Other Mtg Expense	26,500	21,000	(5,500
5593X Miscellaneous other/Miscellaneous Labor	9,026	244,779	235,753
55950 Temporary Help	-	-	-
56100 Printing	2,500	-	(2,500
5810X Travel	143,500	64,500	(79,000
58110 Mileage	12,000	-	(12,000
58150 Travel lodge>Per Diem	-	-	-
Sub-total	6,536,384	6,308,065	(228,319
51000 Fringe benefits - Reg Staff	812,245	789,163	(23,082
51003 Fringe benefits - Intern	24,163	-	(24,163
51001 Indirect Cost	3,409,190	2,565,315	(843,875
Total for OWP	10,781,982	9,662,543	(1,119,439
Other Work Program			
EXPENDITURES:			
500XX Staff	52,124	53,687	1,563
54300 SCAG consultant	20,000	22,000	2,000
55621 Subscriptions (GASB 96)	36,275	36,275	-
55914 RC General Assembly	340,715	338,715	(2,000
55915 Demographic Workshop	18,200	18,200	-
55916 Economic Summit	128,250	128,250	-
58110 Mileage	4,000	6,000	2,000
58150 Travel lodge>Per Diem	13,000	13,000	-
Sub-total	612,564	616,127	3,563
51000 Fringe benefits - Reg Staff	33,899	39,388	5,489
51003 Fringe benefits - Intern	-	-	-
51001 Indirect Cost	127,802	128,038	236
Total for Other Work Program	774,265	783,553	9,288
Total Expenditures	11,556,247	10,446,096	(1,110,151)

<sup>\*</sup>Totals may not add due to rounding

#### **GENERAL FUND BUDGET (GF)**

#### **Program Overview**

The General Fund (GF) has been established to: provide support to the Regional Council (RC) and its Subcommittees for the costs of stipends and travel; fund costs not eligible for grant reimbursement; provide a source of working capital; finance program expenditures, which must be paid prior to sending requisitions to certain federal and state grantors; and authorize establishment of, and borrowing from, a line of credit. The General Fund is not an available resource to fund project costs otherwise chargeable to grants.

The RC is responsible for conducting the affairs of SCAG pursuant to Article V (A) 4 of the By-Laws. Among other duties, the RC reviews and may revise, amend, increase, or decrease the proposed annual GF budget as prepared by the Chief Financial Officer. The RC submits the approved GF budget to members of the General Assembly (GA) at least thirty (30) days before the annual meeting for review. After the adoption of the budget and the annual assessment schedule by the GA, the RC controls all GF expenditures in accordance with the budget.

#### **Membership Dues Assessments**

The By-Laws require the Executive Director to annually submit the GF budget to the RC. Upon its adoption, the GA fixes membership assessment for all members of SCAG in amounts sufficient to provide the funds required by the GF budget. The membership dues are calculated in accordance with the guidelines of the By-Laws.

#### **General Fund Line Item Budget**

The following table shows General Fund revenues and expenditures by task.

			FY	24 Actual		FY25 Adopted Budget	FY26 Pro Budo		1	5 Adopted Fo FY26 posed Incr (Decr)
	Membership Dues:			240.754		200.014	,	00 220		0.214
	Counties Cities			349,754 1,999,730		380,014 2,251,020		88,228 53,361		8,214 102,341
	Commissions			88,500		88,500		88,500		102,341
	Transportation Corridor Agency			10,000		10,000		10,000		_
	Air Districts			10,000		10,000		10,000		-
		Sub-total	\$	2,457,984	\$	2,739,534		50,089	\$	110,555
REVENUE:										-
	Interest			1,276,742		87,459	4	97,774		410,315
	Other			79,150		41,800		58,366		16,566
	General Assembly Sponsorships & Registrations			426,000.00		367,273	4	09,986		42,713
	Transfer From/To Fund Balance			-		(146,368)	(9	98,358)		(851,990
		Sub-total	\$	1,781,892	\$	350,164	\$ (	32,232)	\$	(382,396
		Total Revenues	¢	4,239,876	¢	3,089,698	\$ 2,81	17,857	\$	(271,841
		Total Revenues	¥	4,239,670	Ą	3,069,096	<b>ў 2,</b> 0	1,051	ð	(211,041
EXPENDITURES:										
	Regional Council:									
	Staff Time			1,118.53		_				_
	EAC Retreat			27,949.57		20,000		30,000		10,000
	Legal Services			103,500.63		150,000	1	16,640		(33,360
	Miscellaneous Other			-		-				-
	Other Meeting Expense			10,110.20		35,000		35,000		-
Task .01	Professional Memberships			-		-				-
Regional Council	RC/Committee Meeting			31,112.92		5,000		5,000		-
	Stipends			249,570.00		301,683	3	01,683		-
	Travel - Outside			22,999.27		50,000		45,000		(5,000
	Travel - International			-		-				-
	Travel - Local			23,250.36		46,000		41,000		(5,000
	Mileage - Local			17,557.73		25,000		25,000		-
		Task sub-total	\$	487,169	\$	632,683	\$ 5	99,323	\$	(33,360
	Legislative:									
	Staff Time			12,968.45		35,959		39,332		3,373
				228,000.00		228,000		28,000		-
	Federal/State Lobbyist		l			500		500		-
	Federal/State Lobbyist  Resource Materials/Subscriptions			-		300		300		
Task .02	Resource Materials/Subscriptions			- 415.00		-		300		-
Task .02 Legislative	Resource Materials/Subscriptions Networking Meeting/Special Events			- 415.00 34.615.96		-				-
Task .02 Legislative	Resource Materials/Subscriptions Networking Meeting/Special Events Other Meeting Expense			34,615.96		- 45,000		45,000		-
	Resource Materials/Subscriptions Networking Meeting/Special Events Other Meeting Expense Travel - Outside			34,615.96 13,969.95		- 45,000 10,000		45,000 10,000		- - -
	Resource Materials/Subscriptions Networking Meeting/Special Events Other Meeting Expense			34,615.96		- 45,000		45,000		-

General Fund Line Item Budget (continued)

			FY24 Actual	FY25 Adopted Budget	FY26 Proposed Budget	FY25 Adopted To FY26 Proposed Incr (Decr)
	RHNA:					
Task .03	Staff Time		35,617.35	-	-	-
RHNA	Legal Services		-	273,556	20,000	(253,556)
		Task sub-total	\$ 35,617	\$ 273,556	\$ 20,000	\$ (253,556)
	Other Non-Labor:					
	SCAG Consultant		52,012.50	_	_	-
	Legal Services		74,697.00	460,000	290,000	(170,000)
	Subscriptions GASB 96		118,811.42	-		-
	Off-Site Storage		1,336.89	_	_	_
	Bank Fees		31,692.56	15,000	75,000	60,000
	Office Supplies		31,032.30	-	75,000	-
	SCAG Memberships		29,863.01		_	
Task .04	Professional Memberships		264.00			
Other	'			900	900	-
	Sponsorships		12,500.00	-	-	-
Non-Labor	Networking Meeting/Special Events		-	-	-	-
	Scholarships		-	-	-	-
	Economic Summit		-	-	-	-
	Other Meeting Expense		25,011.11	50,000	50,000	-
	Miscellaneous Other		459.14	20,000	20,000	-
	Travel - Outside		430.95	2,500	2,500	-
	Travel - Local		329.68	1,500	1,500	-
	Mileage - Local		6.57	500	500	-
	Staff Lodging Expense		7,841.65	-	-	-
		Task sub-total	\$ 355,256	\$ 550,400	\$ 440,400	\$ (110,000)
	General Assembly:					
	Staff Time		6,325.92	12,846	13,718	872
	SCAG Consultant		37,932.65	43,200	43,200	-
	General Assembly		429,244.00	507,510	504,510	(3,000)
Task .06	Other Meeting Expense		-	-	-	-
General Assembly	Miscellaneous Other		9,218.85	1,700	4,700	3,000
	Printing		-	-	-	-
	Travel - Local		741.66	-	-	-
	Mileage - Local	Task sub-total	\$ 483,463	1,000 \$ 566,256	1,000 \$ 567,128	\$ 872
		rusk sub total	Ψ 405,405	\$ 500,E30	\$ 507,120	ψ 072
Task .10	Capital Outlay >\$5K					
Capital Outlay	Capital Outlay		123,278.00	-	160,000	160,000
>\$5K		Task sub-total	\$ 123,278	\$ -	\$ 160,000	\$ 160,000
Task .11	Public Records Administration:					
Public Records	Staff Time		-	7,166	7,659	493
Administration		Task sub-total	\$ -	\$ 7,166	\$ 7,659	\$ 493

General Fund Line Item Budget (continued)

			F	Y24 Actual		FY25 Adopted Budget	FY	26 Proposed Budget		25 Adopted To FY26 posed Incr (Decr)
	International Collaboration:									
Task .14	Staff Time			3,455.96		5,011		8,873		3,862
International	Other Meeting Expense			-		1,500		-		(1,500)
Collaboration	Miscellaneous Other			-		2,000		-		(2,000
	Travel-International			1,930.36		-		-		-
	Mileage - Local			-		500		-		(500
	_	Task sub-total	\$	5,386	\$	9,011	\$	8,873	\$	(138
	Go Human Events:									
Task .20	Outreach/Advertisement			-		-		-		-
Go Human Events										
		Task sub-total	\$	-	\$	-	\$	-	\$	-
	7									
	Other Labor:									
Task .23	Staff Time			-		3,154		-		(3,154
Other Labor										
		Task sub-total	\$	-	\$	3,154	\$	-	\$	(3,154
	Employee Engagement Program									
Task .26	Resource Materials/Subscriptions			492.00		_		_		_
Employee	Engagement Committee			16,920.87		20,000		20,000		_
Engagement	Employee Recognition			6,475.86		15,000		15,000		_
Program	Other Meeting Expense			11.79		50,000		50,000		_
<b></b>	Department Allowance			9,768.01		15,000		15,000		_
		Task sub-total	\$	33,669	\$	100,000	\$	100,000	\$	-
	7									
	Special Events SCAG Consultant				\$	20.000		20.000		
Task .29				40.000.00	Þ	20,000 44.000	Þ	-,		-
	Scholarships			.,		,		44,000		-
Special Events	Demographic Workshop  Economic Summit			9,213.05 45,262.44		9,800 59,750		9,800		- (1.000
								58,750		(1,000
	SCAG Memberships			102,372.00		130,100		76,700 165,000		(53,400
	RC Sponsorships	Task sub-total	\$	95,850.00 292,697	\$	165,000 428,650	\$	374,250	\$	(54,400
		Task sub-total	Þ	292,097	Þ	420,030	Þ	374,230	Þ	(54,400
		Total for all tasks	\$	2,107,066	\$	2,890,735	\$	2,600,865	\$	(289,870
		Allocated Fringe Benefits		39,903		41,711		51,049		9,338
		Allocated Indirect Costs		136,392		157,252		165,943		8,691
		Total	\$	2,283,362	\$	3,089,698	\$	2,817,857	\$	(271,841)

<sup>\*</sup>Totals may not add due to rounding

## FRINGE BENEFITS BUDGET

#### FRINGE BENEFITS BUDGET (FB)

#### **Program Overview**

Fringe benefits (FB) are employee-associated costs such as leave expenses (vacation, holidays, personal floating holidays, sick leave, etc.), health plan expenses, retirement plan expenses, workers' compensation insurance, unemployment insurance, bus/rail/carpool expenses, tuition reimbursement expenses, technology allowance, and deferred compensation expenses. These costs are expressed as a rate for full-time regular staff. The rate is the pooled costs of the fringe benefits divided by the total salaries for full-time regular staff.

To participate in SCAG's fringe benefits program, staff must hold benefits-eligible positions as regular, atwill or limited-term positions. Some of these programs provide staff and their families with financial protection if they become ill or disabled. These programs also allow staff and their family to recreate and spend time together. Others are designed to aid them in preparing for retirement or in meeting educational costs they incur for themselves.

The employee-associated costs are related to SCAG's full-time staff to generate a fringe benefits burden rate. The fringe benefits burden is applied to all staff charges in OWP, FTA Grant Budget, TDA Budget, General Fund, and Indirect projects.

A rate is applied to all OWP, FTA Grant Budget, TDA Budget, General Fund and Indirect cost salaries, e.g., for every \$1,000 of salaries, the FB budget is \$733.658 (73.3658%).

Part-time staff, interns, and temporary employees may be eligible for SCAG's limited fringe benefits. Part-time staff, interns, and temporary employee benefits are calculated separately and are not part of the fringe benefits burden rate.

# FRINGE BENEFITS BUDGET

#### **Line Item Budget**

The following table shows the Fringe Benefits line item budget.

GL Account	Line Item	FY25 Adopted	FY26 Proposed	Incr (Decr)
60002	Sick leave	573,861	688,891	115,030
60004	PFH	741,963	750,010	8,047
60003	Holiday	1,399,452	1,347,806	(51,646)
60001	Vacation	1,731,769	1,897,417	165,648
60032	Sick - Interns	10,333	10,333	-
60041	Vacation Cash Out	86,000	88,000	2,000
6011X	PERS	8,904,791	9,082,379	177,588
60120	PARS	82,367	84,568	2,201
60200	Health insurance - actives	3,147,400	3,354,400	207,000
60201	Health insurance - retirees PAYGO	767,068	741,736	(25,332)
60210	Dental insurance	292,842	319,562	26,720
60220	Vision insurance	82,796	87,751	4,955
60225	Life insurance	143,383	178,545	35,162
60240	Medicare tax employers - regular staff	460,587	485,141	24,554
60250	Medicare tax employers - interns	4,495	4,495	-
60255	Social security tax employers - interns	19,220	19,220	-
60300	Tuition reimbursement	33,776	43,776	10,000
60310	Bus passes - regular staff	35,000	82,500	47,500
60315	Bus passes - interns	1,000	1,000	-
60360	De Minimis Employee Exp	15,000	15,000	-
60365	De Minimis Employee Exp Interns	5,172	4,232	(940)
60366	Technology Allowance	390,600	398,160	7,560
60367	Technology Allowance Intern	28,962	23,696	(5,266)
60400	Workers compensation	158,739	173,500	14,761
60405	Unemployment compensation Insurance	35,000	35,000	-
60410	Miscellaneous employee benefits	12,636	12,636	-
60415	SCAG 457 match	439,750	446,750	7,000
60450	Benefits administrative fees	90,913	99,848	8,935
60500	Automobile allowance	20,700	20,700	-
		19,715,575	20,497,052	781,477

<sup>\*</sup>Totals may not add due to rounding

## **INDIRECT COST BUDGET**

#### **INDIRECT COST BUDGET (IC)**

#### **Program Overview**

The Indirect Cost Budget is established to provide funding for staff salaries, fringe benefits and other non-labor costs that are not attributable to an individual direct program project, except on a pro-rata basis. The Indirect Cost Rate Proposal (ICRP) is prepared in accordance with the guidelines of SCAG's federal cognizant agency, FTA, and requires their approval as well as Caltrans approval.

An IC rate, approved by FTA and Caltrans, is applied to all productive staff salaries and fringe costs. For example, for every \$1,000 of direct salaries and fringe, the IC budget is \$1,375.646 (137.5646%). A review of the comprehensive line item budget chart beginning on page 12 shows the impact of this concept. Notice that the budgets for the OWP, FTA Grant Budget, TDA Budget and General Fund include allocated funds for the indirect costs which represent each budget component's share of funding the Indirect Cost program.

# **INDIRECT COST BUDGET**

#### **Line Item Budget**

The following table shows the Indirect Cost line item budget.

GL Account	Cost Category	FY25 Adopted	FY26 Proposed	Incr (Decr)
500XX	Staff	13,530,521	14,405,102	874,58
5XXXX	SCAG consultant	2,974,518	2,263,762	(710,75
54340	Legal	271,335	225,000	(46,33
55201	Network and Communications	213,950	213,950	-
55210	Software support	629,337	621,852	(7,48
55220	Hardware support	283,826	203,826	(80,00
55225	Hardware	-	140,000	140,00
55240	Repair- maintenance	55,000	35,000	(20,00
55250	Cloud Services	1,395,040	1,661,498	266,45
55251	Cloud Support	338,998	103,508	(235,49
55271	Owned Software	606,493	313,064	(293,42
55275	Co-location Services	171,997	178,017	6,02
55400	Office rent / Operating expense	2,589,665	2,693,252	103,58
55410	Office rent satellite	304,142	164,800	(139,34
55415	Off-site Storage	5,000	5,000	-
55420	Equipment leases	100,000	60,000	(40,00
55430	Equip repairs and maintenance	2,000	1,000	(1,00
55435	Security Services	100,000	100,000	-
55440	Insurance	390,000	481,743	91,74
55441	Payroll / bank fees	36,000	36,000	3.,
55445	Taxes	1,000	1,000	
55460	AV, IT or Facilities Materials & equipment <\$5K	154,000	54.000	(100,00
55510	Office supplies	73,800	51,000	(22,80
55520	Graphic Supplies	4,000	3,000	(1,00
55540	Postage	10,000	5,000	(5,00
55550	Delivery services	20,000	10,000	(10,00
55600	SCAG memberships	130,600	187,100	56,50
55610	Professional memberships	20,100	17,200	(2,90
55611	Professional dues	3,250	3,720	(2,90
33011	Resource materials, GASB 96 & Non-GASB 96	3,230	5,720	41
5562X	Subscriptions	1,804,520	2,082,898	278,37
55630	COVID Facility Exp	-	-	-
55631	ADA & Safety Compliance	15,000	5,000	(10,00
557XX	Depreciation - furniture & fixture & comp	300,000	450,000	150,00
55710	Amortization - software	-	50,000	50,00
55720	Amortization - lease	75,000	135,000	60,00
55800	Recruitment adverting	65,000	65,000	-
55801	Recruitment - other	45,000	45,000	-
55820	In House Training	70,000	40,000	(30,00
55830	Networking Meetings/Special Events	24,500	15,200	(9,30
55840	Training Registration	98,000	117,000	19,00
55920	Other meeting expense	1,250	2,300	1,0
5593X	Miscellaneous	95,546	89,546	(6,00
55950	Temporary help	160,000	160,000	-
56100	Printing	23,000	10,000	(13,00
58100	Travel	140,500	159,550	19,05
58101	Travel - local	25,878	26,378	50
58110	Mileage	17,700	11,050	(6,6
	Sub-total	27,375,466	27,702,316	326,85
000 Fringe h	penefits - regular staff	8,728,070	10,487,720	1,759,65
	penefits - interns	13,290	14,824	1,739,0

<sup>\*</sup>Totals may not add due to rounding; 5XXXX line includes Consultant and Other Consultant

## INDIRECT COST BUDGET

#### **Indirect Cost Work Areas**

The Indirect Cost budget is spread across several functional work areas within the agency. The following chart describes each work area.

Group	Work Area	Activities
Administration	Finance	Finance is responsible for all financial activities of the agency, including accounting, budget & grants, investment policy, contracts, procurement, internal audits, and directing outside audits.
	Human Resources	Human Resources (HR) is responsible for staff recruitment, employee relations, training, employee benefits, maintaining personnel records, and administration of personnel rules and systems.
	Information Technology	Information Technology (IT) supports IT operations, computers for office staff, modeling and GIS capabilities, phone systems, video conferencing, and networks, as well as Facilities/property management for all of SCAG offices.
	Planning	Planning Administration supports activities that are not directly related to specific projects, such as the overall administration of the Planning Division, and efforts involved in the Policy Committee meetings.
Agency-wide Management		The Agency-wide Management section is responsible for the management of staff, the budget, and the day-to-day operations of the departments. The Executive Director is the official representative of the agency and its policies.
Legal Services		Legal Services is responsible for all internal and external legal affairs of SCAG.
Government and Public Affairs	Legislation	This unit is responsible for interfacing with the legislative processes at the federal and state levels.
	Regional Services & Media and Public Affairs	The primary responsibility of this unit is to maintain and expand governmental, community and private sector participation in the regional planning work of SCAG. This is done by working with cities and counties, local government officials, community, and business interest groups.



# COMPREHENSIVE BUDGET FISCAL YEAR 2025-26

# SECTION III Appendices

#### **SOUTHERN CALIFORNIA ASSOCIATION OF GOVERNMENTS**

COUNTIES (6) IMPERIAL LOS ANGELES ORANGE RIVERSIDE SAN BERNARDINO VENTURA	UNINC POP COUNTIES/TOTAL POP CITIES 34,206 997,587 131,335 403,563 295,763 91,093	ASSESSMENTS 2025-26 8,135 170,185 42,797 79,688 65,079 22,344
SUB-TOTAL	1,953,547	388,228
<u>CITIES (191)</u>		
ADELANTO AGOURA HILLS ALHAMBRA ALISO VIEJO ANAHEIM APPLE VALLEY ARCADIA ARTESIA AVALON AZUSA BALDWIN PARK BANNING BARSTOW BEAUMONT BELL BELLFLOWER BELL GARDENS BEVERLY HILLS BIG BEAR LAKE BLYTHE BRADBURY BRAWLEY BREA	36,131 19,841 81,811 50,068 340,160 74,322 55,783 16,019 3,313 49,420 70,660 31,213 24,669 57,416 33,301 76,990 38,381 31,806 4,958 17,378 898 28,345 47,725	5,396 2,939 11,586 7,285 46,846 10,572 8,059 2,421 549 7,197 10,075 4,730 3,593 8,281 5,013 10,933 5,701 4,810 772 2,605 222 4,341 6,967
BUENA PARK BURBANK CALABASAS	82,689 105,603 22,742	11,705 15,060 3,332

#### **SOUTHERN CALIFORNIA ASSOCIATION OF GOVERNMENTS**

	UNINC POP	
	COUNTIES/TOTAL	ASSESSMENTS
	POP CITIES	2025-26
CALEXICO	39,262	5,820
CALIMESA	10,867	1,723
CALIPATRIA	6,342	959
CAMARILLO	69,014	9,852
CANYON LAKE	10,832	1,718
CARSON	91,924	12,957
CATHEDRAL CITY	50,911	7,399
CERRITOS	47,806	6,978
CHINO	92,585	13,046
CHINO HILLS	76,414	10,855
CLAREMONT	37,686	5,607
COACHELLA	43,173	6,350
COLTON	52,778	7,652
COMMERCE	12,124	1,893
COMPTON	93,671	13,194
CORONA	156,615	21,973
COSTA MESA	109,423	15,578
COVINA	50,485	7,341
CUDAHY	22,210	3,260
CULVER CITY	40,213	5,949
CYPRESS	49,345	7,187
DANA POINT	32,596	4,917
DESERT HOT SPRINGS	32,654	4,925
DIAMOND BAR	53,335	7,728
DOWNEY	111,493	15,859
DUARTE	23,656	3,456
EASTVALE	68,884	9,835
EL CENTRO	44,952	6,592
EL MONTE	106,786	15,221
EL SEGUNDO	16,964	2,549
FILLMORE	17,061	2,562
FONTANA	214,223	29,780
FOUNTAIN VALLEY	56,333	8,134
FULLERTON CARDEN GROVE	140,311	19,764
GARDENIA	171,024	23,926
GARDENA	60,028	8,635
GLENDORA	191,586	26,712
GLENDORA	51,209	7,439
GRAND TERRACE	12,771	1,981
HAWAIIAN GARDENS	13,560	2,088

#### **SOUTHERN CALIFORNIA ASSOCIATION OF GOVERNMENTS**

	UNINC POP	
	COUNTIES/TOTAL	ASSESSMENTS
	POP CITIES	2025-26
HAWTHORNE	85,566	12,095
HEMET	89,663	12,650
HERMOSA BEACH	19,088	2,837
HESPERIA	100,087	14,313
HIDDEN HILLS	1,727	334
HIGHLAND	55,676	8,045
HOLTVILLE	5,583	857
HUNTINGTON BEACH	192,503	26,836
HUNTINGTON PARK	53,219	7,712
IMPERIAL	22,141	3,250
INDIAN WELLS	4,797	750
INDIO	90,680	12,788
INDUSTRY	426	158
INGLEWOOD	106,065	15,123
IRVINE	314,550	43,375
IRWINDALE	1,499	303
JURUPA VALLEY	104,721	14,941
LA CANADA FLINTRIDGE	20,048	2,967
LA HABRA	60,901	8,753
LA HABRA HEIGHTS	5,488	844
LA MIRADA	48,077	7,015
LA PALMA	15,071	2,292
LA PUENTE	37,459	5,576
LA QUINTA	38,370	5,700
LA VERNE	31,697	4,795
LAGUNA BEACH	22,449	3,292
LAGUNA HILLS	30,315	4,608
LAGUNA NIGUEL	64,291	9,212
LAGUNA WOODS	17,148	2,574
LAKE ELSINORE	71,452	10,183
LAKE FOREST	86,917	12,278
LAKEWOOD	80,162	11,363
LANCASTER	172,631	24,144
LAWNDALE	30,855	4,681
LOMA LINDA	24,965	3,633
LOMITA	20,320	3,004
LONG BEACH	458,813	62,925
LOS ALAMITOS	11,947	1,869
LOS ANGELES	3,814,318	518,135
LYNWOOD	66,271	9,481
MALIBU	10,621	1,689

#### **SOUTHERN CALIFORNIA ASSOCIATION OF GOVERNMENTS**

	UNINC POP	
	COUNTIES/TOTAL	ASSESSMENTS
	POP CITIES	2025-26
MANHATTAN BEACH	34,195	5,134
MAYWOOD	24,451	3,563
MENIFEE	111,560	15,868
MISSION VIEJO	91,304	12,873
MONROVIA	38,087	5,661
MONTCLAIR	37,211	5,543
MONTEBELLO	61,930	8,892
MONTEREY PARK	59,347	8,542
MOORPARK	35,114	5,258
MORENO VALLEY	207,146	28,821
MURRIETA	109,177	15,545
NEEDLES	4,769	746
NEWPORT BEACH	82,419	11,669
NORCO	25,068	3,897
NORWALK	101,172	14,460
OJAI	7,533	1,121
ONTARIO	181,224	25,308
ORANGE	138,621	19,535
OXNARD	197,536	27,518
PALM DESERT	50,889	7,396
PALM SPRINGS	43,791	6,434
PALMDALE	166,055	23,252
PALOS VERDES ESTATES	12,974	2,008
PARAMOUNT	52,153	7,567
PASADENA	139,692	19,680
PERRIS	79,311	11,248
PICO RIVERA	60,820	8,742
PLACENTIA	52,226	7,577
POMONA	152,166	21,370
PORT HUENEME	20,916	3,084
RANCHO CUCAMONGA	173,316	24,236
RANCHO MIRAGE	16,992	2,553
RANCHO PALOS VERDES	40,919	6,045
RANCHO SANTA MARGARITA	46,305	6,775
REDLANDS	72,696	10,351
REDONDO BEACH	68,239	9,747
RIALTO RIVERSIDE	103,097 316,690	14,721 43,665
ROLLING HILLS	1,677	45,665
ROLLING HILLS ROLLING HILLS ESTATES	8,534	1,256
	0,334	1,230

#### **SOUTHERN CALIFORNIA ASSOCIATION OF GOVERNMENTS**

	UNINC POP COUNTIES/TOTAL	ASSESSMENTS
	POP CITIES	2025-26
ROSEMEAD	50,541	7,349
SAN BERNARDINO	226,541	31,449
SAN BUENAVENTURA	107,569	15,327
SAN CLEMENTE	62,297	8,942
SAN DIMAS	33,920	5,097
SAN FERNANDO	23,643	3,454
SAN GABRIEL	38,613	5,733
SAN JACINTO	53,538	7,755
SAN JUAN CAPISTRANO	34,992	5,242
SAN MARINO	12,379	1,928
SANTA ANA	310,797	42,867
SANTA CLARITA	230,428	31,976
SANTA FE SPRINGS	18,640	2,776
SANTA MONICA	92,912	13,091
SANTA PAULA	31,355	4,749
SEAL BEACH	24,350	3,550
SIERRA MADRE	10,909	1,728
SIGNAL HILL	11,448	1,801
SIMI VALLEY	124,029	17,557
SOUTH EL MONTE	19,441	2,884
SOUTH GATE	92,729	13,066
SOUTH PASADENA	26,270	4,060
STANTON	40,297	5,961
TEMECULA	108,700	15,480
TEMPLE CITY	35,975	5,375
THOUSAND OAKS	122,643	17,370
TORRANCE	142,910	20,116
TUSTIN	78,844	11,184
TWENTYNINE PALMS	25,346	3,935
UPLAND	78,285	11,109
VERNON	205	128
VICTORVILLE	138,202	19,478
VILLA PARK	5,705	873
WALNUT	27,867	4,276
WEST COVINA	109,105	15,535
WEST HOLLYWOOD	35,075	5,253
WESTLAKE VILLAGE	7,902	1,171
WESTMINSTER	89,490	12,627
WESTMORLAND	2,050	378
WILDOMAR	36,327	5,423
WHITTIER	87,527	12,361

#### **SOUTHERN CALIFORNIA ASSOCIATION OF GOVERNMENTS**

	UNINC POP	
	COUNTIES/TOTAL	ASSESSMENTS
	POP CITIES	2025-26
YORBA LINDA	66,087	9,456
YUCCA VALLEY	21,594	3,176
YUCAIPA	53,810	7,792
SUB-TOTAL	16,651,934	2,346,590
TRIBAL GOVERNMENTS (16)		
AGUA CALIENTE BAND OF CAHUILLA INDIANS	27,090	4,171
AUGUSTINE BAND OF CAHUILLA INDIANS	0	150
CABAZON BAND OF MISSION INDIANS	192	126
CAHUILLA BAND OF MISSION INDIANS	229	131
CHEMEHUEVI INDIAN TRIBE	464	163
COLORADO RIVER RESERVATION	1,213	265
FORT MOJAVE INDIAN TRIBE	253	134
FORT YUMA (QUECHAN TRIBE) RESERVATION	1,876	354
MORONGO-MISSION INDIANS	1,243	268
PECHANGA BAND OF LUISENO INDIANS	582	179
RAMONA BAND OF MISSION INDIANS	0	150
SAN MANUEL BAND OF MISSION INDIANS	137	119
SANTA ROSA BAND OF CAHUILLA INDIANS	131	118
SOBOBA BAND OF LUISENO INDIANS	567	177
TORRES MARTINEZ BAND OF CAHUILLA INDIANS	119	116
TWENTY-NINE PALMS BAND OF MISSION INDIANS	0	150
CLID TOTAL	24.006	C 771
SUB-TOTAL	34,096	6,771

#### **SOUTHERN CALIFORNIA ASSOCIATION OF GOVERNMENTS**

	UNINC POP	
	COUNTIES/TOTAL	ASSESSMENTS
	POP CITIES	2025-26
COMMISSIONS (7)		
SBCTA	2,181,433	25,000
RCTC	2,442,378	25,000
VCTC	823,863	10,000
ICTC	182,881	3,500
Transportation Corridor Agency		10,000
OCTA	3,150,835	25,000
Air Districts		10,000
SUB-TOTAL	8,781,390	108,500
TOTAL MEMBERSHIP AND ASSESSMENTS	_	2,850,089

# **SCAG SALARY SCHEDULE**

		Ranges					
	Classification	Minimum	Minimum	Midpoint	Midpoint	Maximum	Maximum
			Hourly		Hourly		Hourly
1	Accountant	\$83,859.70	\$40.32	\$98,535.15	\$47.37	\$113,210.60	\$54.43
2	Administrative Assistant	\$58,974.29	\$28.35	\$69,294.80	\$33.31	\$79,615.30	\$38.28
3	Application Developer	\$99,999.67	\$48.08	\$117,499.62	\$56.49	\$134,999.56	\$64.90
4	Applications Administration Supervisor	\$139,338.75	\$66.99	\$163,723.03	\$78.71	\$188,107.31	\$90.44
5	Applications Analyst Supervisor	\$139,338.75	\$66.99	\$163,723.03	\$78.71	\$188,107.31	\$90.44
6	Applications Administrator	\$91,574.79	\$44.03	\$107,600.38	\$51.73	\$123,625.97	\$59.44
7	Assistant Modeler	\$70,324.72	\$33.81	\$82,631.55	\$39.73	\$94,938.38	\$45.64
8	Assistant Regional Planner	\$70,324.72	\$33.81	\$82,631.55	\$39.73	\$94,938.38	\$45.64
9	Associate Modeler	\$83,859.70	\$40.32	\$98,535.15	\$47.37	\$113,210.60	\$54.43
10	Associate Regional Planner	\$83,859.70	\$40.32	\$98,535.15	\$47.37	\$113,210.60	\$54.43
11	Audio/Video Supervisor	\$109,199.64	\$52.50	\$128,309.58	\$61.69	\$147,419.52	\$70.87
12	Audio/Video Technician	\$49,455.83	\$23.78	\$58,110.60	\$27.94	\$66,765.37	\$32.10
13	Benefits Administrator	\$99,999.67	\$48.08	\$117,499.62	\$56.49	\$134,999.56	\$64.90
14	Budget and Grants Analyst	\$83,859.70	\$40.32	\$98,535.15	\$47.37	\$113,210.60	\$54.43
15	Chief Counsel	\$233,233.64	\$112.13	\$284,545.03	\$136.80	\$335,856.43	\$161.47
16	Chief Financial Officer	\$233,233.64	\$112.13	\$284,545.03	\$136.80	\$335,856.43	\$161.47
17	Chief Government and Public Affairs Officer	\$201,063.48	\$96.67	\$245,297.44	\$117.93	\$289,531.41	\$139.20
18	Chief Human Resources Officer	\$201,063.48	\$96.67	\$245,297.44	\$117.93	\$289,531.41	\$139.20
19	Chief Information Officer	\$233,233.64	\$112.13	\$284,545.03	\$136.80	\$335,856.43	\$161.47
20	Chief Operating Officer	\$261,221.67	\$125.59	\$318,690.44	\$153.22	\$376,159.21	\$180.85
21	Chief Planning Officer	\$233,233.64	\$112.13	\$284,545.03	\$136.80	\$335,856.43	\$161.47
22	Chief Strategy Officer	\$233,233.64	\$112.13	\$284,545.03	\$136.80	\$335,856.43	\$161.47
23	Clerk of the Board	\$149,422.92	\$71.84	\$182,295.96	\$87.64	\$215,169.00	\$103.45
24	Communications Supervisor	\$109,199.64	\$52.50	\$128,309.58	\$61.69	\$147,419.52	\$70.87
25	Community Engagement Specialist	\$70,324.72	\$33.81	\$82,631.55	\$39.73	\$94,938.38	\$45.64
26	Contracts Administrator	\$83,859.70	\$40.32	\$98,535.15	\$47.37	\$113,210.60	\$54.43
27	Creative Designer	\$70,324.72	\$33.81	\$82,631.55	\$39.73	\$94,938.38	\$45.64
28	Database Administrator	\$99,999.67	\$48.08	\$117,499.62	\$56.49	\$134,999.56	\$64.90
29	Department Manager	\$149,422.92	\$71.84	\$182,295.96	\$87.64	\$215,169.00	\$103.45
30	Deputy Clerk of the Board	\$99,999.67	\$48.08	\$117,499.62	\$56.49	\$134,999.56	\$64.90
31	Deputy Director (Division)	\$173,330.58	\$83.33	\$211,463.31	\$101.67	\$249,596.04	\$120.00
32	Deputy Legal Counsel	\$109,199.64	\$52.50	\$128,309.58	\$61.69	\$147,419.52	\$70.87
33	Executive Assistant	\$83,859.70	\$40.32	\$98,535.15	\$47.37	\$113,210.60	\$54.43
34	Executive Director ^	flat	<b></b>	flat		\$393,460.00	
35	Facilities Supervisor	\$109,199.64	\$52.50	\$128,309.58	\$61.69	\$147,419.52	\$70.87
36	Finance Associate	\$58,974.29	\$28.35	\$69,294.80	\$33.31	\$79,615.30	\$38.28
37	GIS Application Developer	\$99,999.67	\$48.08	\$117,499.62	\$56.49	\$134,999.56	\$64.90
38	GIS Applications Supervisor	\$139,338.75	\$66.99	\$163,723.03	\$78.71	\$188,107.31	\$90.44
39	GIS Database Administraor	\$99,999.67	\$48.08	\$117,499.62	\$56.49	\$134,999.56	\$64.90
40	Government Affairs Officer	\$76,794.60	\$36.92	\$90,233.65	\$43.38	\$103,672.71	\$49.84
41	Human Resources Analyst I	\$70,324.72	\$33.81	\$82,631.55	\$39.73	\$94,938.38	\$45.64
42	Human Resources Analyst II	\$83,859.70	\$40.32	\$98,535.15	\$47.37	\$113,210.60	\$54.43
43	Internal Auditor	\$149,422.92	\$71.84	\$182,295.96	\$87.64	\$215,169.00	\$103.45
44	IT PMO Supervisor	\$139,338.75	\$66.99	\$163,723.03	\$78.71	\$188,107.31	\$90.44
45	IT Project Manager	\$91,574.79	\$44.03	\$107,600.38	\$51.73	\$123,625.97	\$59.44
46	IT Projects Assistant	\$70,324.72	\$33.81	\$82,631.55	\$39.73	\$94,938.38	\$45.64
47	Junior Planner	\$58,974.29	\$28.35	\$69,294.80	\$33.31	\$79,615.30	\$38.28
48	Lead IT Help Desk	\$91,574.79	\$44.03	\$107,600.38	\$51.73	\$123,625.97	\$59.44
49	Lead Projects Manager	\$109,199.64	\$52.50	\$128,309.58	\$61.69	\$147,419.52	\$70.87
50	Lead Systems Analyst	\$109,199.64	\$52.50	\$128,309.58	\$61.69	\$147,419.52	\$70.87
51	Legislative Affairs Analyst	\$76,794.60	\$36.92	\$90,233.65	\$43.38	\$103,672.71	\$49.84
52	Legislative Affairs Supervisor	\$109,199.64	\$52.50	\$128,309.58	\$61.69	\$147,419.52	\$70.87

# **SCAG SALARY SCHEDULE**

		Ranges						
	Classification	Minimum	Minimum	Midpoint	Midpoint	Maximum	Maximum	Time Base
			Hourly		Hourly		Hourly	
53	Management Analyst	\$91,574.79	\$44.03	\$107,600.38	\$51.73	\$123,625.97	\$59.44	Monthly
54	Modeling Supervisor	\$139,338.75	\$66.99	\$163,723.03	\$78.71	\$188,107.31	\$90.44	Monthly
55	Office Assistant	\$49,455.83	\$23.78	\$58,110.60	\$27.94	\$66,765.37	\$32.10	Hourly
56	Office Services Specialist	\$49,455.83	\$23.78	\$58,110.60	\$27.94	\$66,765.37	\$32.10	Hourly
57	Payroll Administrator	\$99,999.67	\$48.08	\$117,499.62	\$56.49	\$134,999.56	\$64.90	Monthly
58	Planning Administration Officer	\$149,422.92	\$71.84	\$182,295.96	\$87.64	\$215,169.00	\$103.45	Monthly
59	Planning Supervisor	\$120,119.61	\$57.75	\$141,140.54	\$67.86	\$162,161.47	\$77.96	Monthly
60	Principal Accountant	\$109,199.64	\$52.50	\$128,309.58	\$61.69	\$147,419.52	\$70.87	Monthly
61	Principal Budget and Grants Analyst	\$109,199.64	\$52.50	\$128,309.58	\$61.69	\$147,419.52	\$70.87	Monthly
62	Principal Contracts Administrator	\$109,199.64	\$52.50	\$128,309.58	\$61.69	\$147,419.52	\$70.87	Monthly
63	Principal Human Resources Analyst	\$109,199.64	\$52.50	\$128,309.58	\$61.69	\$147,419.52	\$70.87	Monthly
64	Principal Management Analyst	\$109,199.64	\$52.50	\$128,309.58	\$61.69	\$147,419.52	\$70.87	Monthly
65	Principal Modeler	\$120,119.61	\$57.75	\$141,140.54	\$67.86	\$162,161.47	\$77.96	Monthly
66	Principal Planner	\$109,199.64	\$52.50	\$128,309.58	\$61.69	\$147,419.52	\$70.87	Monthly
67	Public Affairs Specialist	\$70,324.72	\$33.81	\$82,631.55	\$39.73	\$94,938.38	\$45.64	Monthly
68	Senior Accountant	\$99,999.67	\$48.08	\$117,499.62	\$56.49	\$134,999.56	\$64.90	Monthly
69	Senior Administrative Assistant	\$64,399.93	\$30.96	\$75,669.92	\$36.38	\$86,939.91	\$41.80	Hourly
70	Senior Applications Administrator	\$99,999.67	\$48.08	\$117,499.62	\$56.49	\$134,999.56	\$64.90	Monthly
71	Senior Application Developer	\$109,199.64	\$52.50	\$128,309.58	\$61.69	\$147,419.52	\$70.87	Monthly
72	Senior Audio/Visual Technician	\$58,974.29	\$28.35	\$69,294.80	\$33.31	\$79,615.30	\$38.28	Hourly
73	Senior Budget & Grants Analyst	\$99,999.67	\$48.08	\$117,499.62	\$56.49	\$134,999.56	\$64.90	Monthly
74	Senior Contracts Administrator	\$99,999.67	\$48.08	\$117,499.62	\$56.49	\$134,999.56	\$64.90	Monthly
75	Senior Creative Designer	\$99,999.67	\$48.08	\$117,499.62	\$56.49	\$134,999.56	\$64.90	Monthly
76	Senior Database Administrator	\$109,199.64	\$52.50	\$128,309.58	\$61.69	\$147,419.52	\$70.87	Monthly
77	Senior Deputy Legal Counsel	\$173,330.58	\$83.33	\$211,463.31	\$101.67	\$249,596.04	\$120.00	Monthly
78	Senior Economist	\$109,199.64	\$52.50	\$128,309.58	\$61.69	\$147,419.52	\$70.87	Monthly
79	Senior GIS Application Developer	\$109,199.64	\$52.50	\$128,309.58	\$61.69	\$147,419.52	\$70.87	Monthly
80	Senior GIS Database Administrator	\$109,199.64	\$52.50	\$128,309.58	\$61.69	\$147,419.52	\$70.87	Monthly
81	Senior Government Affairs Officer	\$109,199.64	\$52.50	\$128,309.58	\$61.69	\$147,419.52	\$70.87	Monthly
82	Senior Human Resources Analyst	\$99,999.67	\$48.08	\$117,499.62	\$56.49	\$134,999.56	\$64.90	Monthly
83	Senior IT Quality Assurance Analyst	\$99,999.67	\$48.08	\$117,499.62	\$56.49	\$134,999.56	\$64.90	Monthly
	Senior IT Quality Assurance Analyst							1
83	*applies to employees hired before 12/31/2022	\$108,284.80	\$52.06	\$124,529.60	\$59.87	\$140,774.40	\$67.68	Monthly
84	Senior Legislative Affairs Analyst	\$99,999.67	\$48.08	\$117,499.62	\$56.49	\$134,999.56	\$64.90	Monthly
85	Senior Management Analyst	\$99,999.67	\$48.08	\$117,499.62	\$56.49	\$134,999.56	\$64.90	Monthly
86	Senior Modeler	\$109,199.64	\$52.50	\$128,309.58	\$61.69	\$147,419.52	\$70.87	Monthly
87	Senior Network Engineer	\$109,199.64	\$52.50	\$128,309.58	\$61.69	\$147,419.52	\$70.87	Monthly
88	Senior Office Services Specialist	\$58,974.29	\$28.35	\$69,294.80	\$33.31	\$79,615.30	\$38.28	Hourly
89	Senior Public Affairs Specialist	\$99,999.67	\$48.08	\$117,499.62	\$56.49	\$134,999.56	\$64.90	Monthly
90	Senior Regional Planner	\$99,999.67	\$48.08	\$117,499.62	\$56.49	\$134,999.56	\$64.90	Monthly
91	Senior Systems Engineer	\$109,199.64	\$52.50	\$128,309.58	\$61.69	\$147,419.52	\$70.87	Monthly
92	Solutions Architect	\$139,338.75	\$66.99	\$163,723.03	\$78.71	\$188,107.31	\$90.44	Monthly
93	Special Events Producer	\$99,999.67	\$48.08	\$117,499.62	\$56.49	\$134,999.56	\$64.90	Monthly
94	Web/Content Administrator	\$99,999.67	\$48.08	\$117,499.62	\$56.49	\$134,999.56	\$64.90	Monthly



MAIN OFFICE 900 Wilshire Blvd., Ste. 1700, Los Angeles, CA 90017 Tel: (213) 236-1800

#### **REGIONAL OFFICES**

#### IMPERIAL COUNTY

1503 North Imperial Ave., Ste. 104 El Centro, CA 92243 Tel: (213) 236-1967

#### **ORANGE COUNTY**

OCTA Building 600 South Main St., Ste. 741 Orange, CA 92868 Tel: (213) 236-1997

#### RIVERSIDE COUNTY

3403 10th St., Ste. 805 Riverside, CA 92501 Tel: (951) 784-1513

#### SAN BERNARDINO COUNTY

Santa Fe Depot 1170 West 3rd St., Ste. 140 San Bernardino, CA 92418 Tel: (213) 236-1925

#### **VENTURA COUNTY**

4001 Mission Oaks Blvd., Ste. L Ventura, CA 93012 Tel: (213) 236-1960

**LEARN MORE** 

SCAG.CA.GOV

#### FY 2025-26 OWP Final Comprehensive Budget, including FY 2025-26 Final OWP List of Budget Changes

		Changes													
Director	Project Task No.	Project Task Name	Category	Budget Change CPG FHWA_PL	CPG FTA_5303	CRP	STBG	CMAQ TDA	Federal Other	FY23 SB1 Formula	FY24 SB1 Formula REAP 2021	DOE	MSRC	Cash/Local Other In-Kind Commitments	Justification
Sarah Jepson	020.0161.04	Environmental Compliance, Coordination & Outreach	SCAG	25,000				25,0	00						Increase Consultant funding to continue providing ongoing legal services for CEQA documents related to Connect SoCal 2024, any related amendments, and other SCAG projects/activities
Sarah Jepson	055.4856.01	Regional Growth and Policy Analysis	SCAG	- (60,000)	60,000										Update fund source
arah Jepson	100.4901.01	Broadband Planning	SCAG	25,000										25,000	Program new CETF grant funding
arah Jepson	100.4911.01	Smart Cities Strategic Plan	SCAG	687,516		687,516									Add MISC budget for future FY's labor budget
arah Jepson	100.4911.01	Smart Cities Strategic Plan	CON	8,745,598		8,745,598									Update budget and GL category
arah Jepson	100.4911.02	Transportation User Fee - Planning Groundwork Project Phase II	CON	0,740,000		(5,735)		5,7:	ic.						Update match for grant and GL category
Sarah Jepson	100.4911.03	SB743 Mitigation Support	CON			(11,470)		11,4							Update match for grant and GL category
arah Jepson	100.4911.05	Express Travel Choices Phase III	CON			(11,470)		11,4	70						Update GL category
arah Jepson	100.4911.06	Innovative Clean Transit Regional Assessment	CON												Update GL category
arah Jepson	130.0162.18	Goods Movement Planning	SCAG	- 60,000	(60,000)										Update GL from Non GASB to GASB and fund source
arah Jepson	130.0162.20	Comprehensive Sustainable Freight Plan	SCAG	1,306,222	(60,000)	1.306.222									Update fund source, add MISC Budget for future FY's labor budget
arah Jepson	130.0162.20	Comprehensive Sustainable Freight Plan	CON	1,306,222		1,306,222									Update GL category and fund source
arah Jepson	130.0162.21	Last Mile Freight Program Phase 2	SCAG												Update fund source, add MISC budget for future FY's labor budget
arah Jepson	130.0162.21	Last Mile Freight Program Phase 2	CON	438,834		438,834									Update fund source, budget and GL category
arah Jepson	130.0162.22	Alternative Technology Assessment for Freight	CON	2,870,439		2,870,439									Update GL category and fund source
arah Jepson	225.4955.02	2024 SS4A- Pedestrianizing Roadways for the 2028	CON												Program new 2024 SS4A Grant
arah Jepson	225.4955.02	Games 2024 SS4A- Pedestrianizing Roadways for the 2028	SCAG	7,225,000				68,7		)				1,431,250	Program new 2024 SS4A Grant
arah Jepson	225.4973.01	Games User-Based Alternative Revenue Mechanism	CON	275,000					275,000	0					Program new SIRC grant
arah Jepson	225.4973.01	Interoperability and Equity  User-Based Alternative Revenue Mechanism	SCAG	1,220,532					1,051,584	1				168,948	Program new SIRC grant
rah Jepson	267.1241.04	Interoperability and Equity  SCAG and DOE/NETL Clean Cities Coalition	SCAG	468,948				168,9	18 300,000	)					Program new DOE pass-through funding
arah Jepson	290.4827.03	Coordination  Mobility Innovations & Incentives Study	SCAG	27,500								27,500			Update fund source
arah Jepson	290.4827.03	Mobility Innovations & Incentives Study	CON												Update GL category and fund source, remove budget to align with the revised fundi
arah Jepson	290.4896.02	Regional Resiliency Analysis (FY23 SB 1 Formula)	CON	(2,500,000)		(2,500,000)									obligation schedule  Added FY23 SB 1 Formula task per Caltrans time-extension
arah Jepson	290.4915.02	Connect SoCal - Development of Land Use	SCAG	213,937				24,5	39	189,398					Remove MISC Labor budget for carryover adjustment
arah Jepson	305.4925.01	Strategies (FY24 SB 1 Formula) REAP 2.0 - PATH	CON	(26,937)							(23,847)			(3,090)	Adjust REAP IC Admin Costs
								+			-				
arah Jepson	305.4925.01	REAP 2.0 - PATH	N/A	-											Update to Steps & Products
arah Jepson	305.4926.01	REAP 2.0 - TPP	CON												Adjust REAP IC Admin Costs
arah Jepson	305.4927.04	REAP 2.0 - SRP2	CON												Adjust REAP IC Admin Costs
arah Jepson	315.4898.01	Last Mile Freight Program (MSRC)  RPI - Transportation Data Analytics Technical	CON	(5,084,908)									(2,488,818)	(2,596,090)	Update grant and in-kind match
arah Jepson	325.4950.01	Assistance Program  RPI - Transportation Data Analytics Technical	SCAG	-											Update fund source
arah Jepson	325.4950.01	Assistance Program	CON	-											Update GL category and fund source
arah Jepson	325.4950.02	Regional Pilot Initiative - Watts Rising E-Bike Lending Library	SCAG												Update fund source
arah Jepson	325.4950.02	Regional Pilot Initiative - Watts Rising E-Bike Lending Library	CON												Update GL category and fund source
arah Jepson	325.4950.03	Regional Pilot Initiative - Open Loop Fare Payment System Pilot Project	N/A												Task Manager update
arah Jepson	325.4950.03	Regional Pilot Initiative - Open Loop Fare Payment System Pilot Project	SCAG												Update fund source
arah Jepson	325.4950.03	Regional Pilot Initiative - Open Loop Fare Payment System Pilot Project	CON												Update GL category and fund source
arah Jepson	400.4958.01	2028 Games Freight TDM Implementation	SCAG	1,155,900				1,155,900							Add MISC budget for future PY's labor budget
arah Jepson	400.4958.01	2028 Games Freight TDM Implementation	CON												Update GL category and fund source
arah Jepson	400.4959.01	2028 Games TDM Initiation Plan and Implementation	SCAG	1,155,900				1,155,900							Update fund source, add MISC budget for future FY's labor budget
arah Jepson	400.4959.01	2028 Games TDM Initiation Plan and Implementation	CON												Update GL category and fund source
iarah Jepson	400.4960.01	Active Transportation for the 2028 Games	SCAG	1,157,688			1,157,688								Add MISC budget for future FY's labor budget
arah Jepson	400.4961.01	Community Hub Toolkits	SCAG	1,273,816			1,273,816								Add MISC budget for future FY's labor budget
iarah Jepson	400.4961.01	Community Hub Toolkits	CON	2,500,000			2,500,000								Update budget and GL category
arah Jepson	500.4962.01	Federal Highway Funding Project Selection, Monitoring, and Delivery	SCAG	958,160			958,160								Add MISC budget for future FY's labor budget
Sarah Jepson	500.4962.01	Federal Highway Funding Project Selection, Monitoring, and Delivery	CON												Update GL category
			TOTAL	24,119,145 -		11,531,404	5,889,664	2,311,800 304,4	42 7,351,58	189,398	3 (23,847) -	27,500	(2,488,818)	(970,892) (3,090)	

Page 1 of 1

Packet Pg. 89



#### **AGENDA ITEM 2**

Kome F

**REPORT** 

Southern California Association of Governments

April 30, 2025

**To:** Executive/Administration Committee (EAC)

EXECUTIVE DIRECTOR'S APPROVAL

From: Ruben Duran, Board Counsel

(213) 787-2569, ruben.duran@bbklaw.com

Subject: Approval of Amendment No. 4 to Executive Director's Employment

Agreement

#### **RECOMMENDED ACTION:**

Recommend that the Regional Council approve the attached Amendment No. 4 to the Employment Agreement between SCAG and Kome Ajise to adjust the Executive Director's compensation in response to positive performance review, and approve the Annual Work Plan for 2025-26.

#### **STRATEGIC PRIORITIES:**

This item supports the following Strategic Priority 4: Build a unified culture anchored in the pursuit of organizational excellence.

#### **EXECUTIVE SUMMARY:**

In accordance with SCAG's Bylaws and the Executive Director's Employment Agreement, the Executive/Administration Committee (EAC) conducted an annual performance evaluation of the Executive Director at its regular meeting in April 2025. The EAC recommended that the RC approve an amendment to the Agreement to reflect a merit increase in the Executive Director's annual salary of 3% plus an additional 2% to account for an increased cost-of-living, as well as an adjustment to the deferred compensation benefit, up to the maximum amount allowed by law and regulations of the IRS. The attached amendment makes those changes, along with deleting an accompanying provision no longer applicable in light of the direction from the EAC; the remaining terms of the Agreement remain in full force and effect.

#### **BACKGROUND:**

SCAG's Executive Director, Kome Ajise, was hired on April 5, 2019. His employment agreement, as amended and attached hereto, sets forth the terms of employment, including an annual salary of \$393,460, customary employee benefits such as health and life insurance, and various other terms.

Section 2.03 of the agreement provides for an annual performance evaluation of the executive director by SCAG's Executive/Administrative Committee; that process was completed in accordance with SCAG's Bylaws during the April 3, 2025, EAC Meeting. The EAC recommended that the RC approve a three percent merit increase to base salary, in recognition of a positive performance





review, along with a two percent (2%) cost-of-living adjustment, bringing the total annual base salary to \$413,133. The EAC additionally recommended that SCAG contribute to the Executive Director's 457(b) deferred compensation plan in an amount equal to the maximum annual contribution limit established by the Internal Revenue Service (IRS) for each applicable calendar year.

Additionally, in accordance with Article V, Section C(3)(b) of SCAG's Bylaws, the EAC shall review and approve the Executive Director's Annual Work Plan, subject to ratification by the Regional Council.

Accordingly, Board Counsel has prepared the attached Amendment No. 4 to the employment agreement for consideration; additionally, the Executive Director's proposed Annual Work Plan is attached for review and approval as required by the Bylaws.

#### **FISCAL IMPACT:**

This action adjusts the Executive Director's annual salary by five percent (5%) pursuant to a positive performance review, and provides for the maximum annual contribution to the Executive Director's 457(b) deferred compensation plan for each applicable calendar year.

#### **ATTACHMENT(S):**

- 1. Original Employment Agreement as Amended
- 2. Proposed Amendment No. 4
- 3. Executive Director's Proposed Annual Work Plan 2025-26

#### **EMPLOYMENT AGREEMENT**

#### FOR

#### **KOME AJISE**

This Employment Agreement (hereinafter referred to as "Agreement") is entered into by and between the Southern California Association of Governments, a California Joint Powers Agency (hereinafter referred to as the "Employer" or "SCAG") and Kome Ajise (hereinafter referred to as the "Employee"), each individually referred to as "Party" and collectively referred to as the "Parties," in consideration of the mutual promises as set forth herein.

#### **RECITALS**

WHEREAS, the position of Executive Director is a "Director" level and "at-will" position;

WHEREAS, it has been determined that it is in the best interest of SCAG that all "Director" level positions and their terms of employment be set forth in an employment contract between SCAG and the Executive Director;

WHEREAS, the Regional Council has given authority to the SCAG President to enter into this Agreement on behalf of Employer; and

WHEREAS, SCAG intends that this Agreement set forth all obligations, rights and privileges it may owe to Employee and which Employee may owe to SCAG as a result of the employment relationship.

NOW THEREFORE, the Parties agree to enter into this Agreement under the terms and the conditions set forth below.

#### **ARTICLE 1. TERM OF EMPLOYMENT**

#### Section 1.01 -- Specified Term

The Employer hereby employs Employee and Employee hereby accepts employment with Employer for the period from April 5, 2019 to April 4, 2024, hereinafter referred to as the "Term" of the Agreement.

#### **Section 1.02 -- Earlier Termination**

This Agreement may be terminated earlier as hereinafter provided under Article 4.

#### ARTICLE 2. DUTIES AND OBLIGATIONS OF EMPLOYEE

#### Section 2.01 -- Title and Description of Performance Goals

Employee shall serve as the Executive Director of SCAG. In that capacity, Employee shall do and perform all services, acts, or things necessary or advisable to fulfill the duties of an Executive Director pursuant to the provisions of Article VII of SCAG's Bylaws. However, Employee shall at all times be subject to the direction of the Regional Council and the policies of the Regional Council.

#### Section 2.02 -- Loyal and Conscientious Performance of Duties

Employee agrees that to the best of his ability and experience, he will at all times loyally and conscientiously perform all of the duties and obligations required of him either expressly or implicitly by the terms of this Agreement. Said required duties and obligations are set forth in Article VII of SCAG's Bylaws.

#### Section 2.03 -- Performance Evaluation

Employee's performance will be evaluated annually by SCAG's Executive / Administration Committee (EAC) and ratified by SCAG's Regional Council in accordance with the Bylaws of SCAG. This annual performance evaluation shall occur on or before April 30<sup>th</sup> of each year during the Term of this Agreement. Informal performance evaluations by the EAC may be undertaken as determined by the EAC. Each annual performance evaluation shall be based on Employee's performance as measured against both the required duties and obligations of the Executive Director and an annual Work Plan developed by Employee and the EAC and agreed to by the Regional Council. The EAC shall also have the authority to seek input from SCAG's Executive Management staff in assessing Employee's performance.

#### Section 2.04 -- Employer's Personnel Rules

Employee agrees to comply with all of the provisions set forth within the Personnel Rules of SCAG that are applicable to this Agreement, as they are adopted and periodically amended.

#### **ARTICLE 3. OBLIGATIONS OF EMPLOYER**

#### **Section 3.01 -- General Description**

Employer shall provide Employee with the compensation, incentives, and benefits as set forth below, and reasonable business expense reimbursement in accordance with SCAG's policies.

#### Section 3.02 -- Employee Base Salary

Commencing the starting date (Term) of this Agreement (April 5, 2019) and as compensation for the services to be rendered by Employee under this Agreement, Employer shall pay Employee a base salary of Three Hundred and Thirty Five Thousand Dollars (\$335,000.00) per year paid in equal biweekly amounts during the period of his employment and prorated for any partial employment period. During the Term of this Agreement and subject to the terms of this Article 3, the EAC shall have the authority to recommend the adjustment and increase of the base salary of Employee, with any such base salary adjustment and increase subject to the ratification of the Regional Council.

#### Section 3.03 -- Annual Cost of Living Increases

At the sole discretion of SCAG, and commencing on April 5, 2019 and continuing each year thereafter, provided that the Regional Council and General Assembly approve salary adjustments for SCAG employees through the annual budget approval process, Employee shall receive a cost of living increase paid consistent with any cost of living increase made available to SCAG staff and only if a cost of living increase is made available to SCAG staff. The amount of any such cost of living increase for Employee must be determined using a process that is consistent with that used for SCAG staff. Any such cost of living increase must be authorized by the SCAG President before it takes effect, and will be effective on the same date as it is effective for SCAG staff.

#### Section 3.04 -- Discretionary Merit Increase

At the sole discretion of SCAG and commencing on April 5, 2019 and continuing each year thereafter, provided that the Regional Council and General Assembly approve salary adjustment for SCAG employees through the annual budget approval process, Employee shall receive a merit salary adjustment based on the EAC's review of Employee's performance of duties and obligations and achievement, as well as the achievement of performance objectives/desired outcomes as provided in a Work Plan to be subsequently approved and agreed upon between Employee and the EAC. Any merit salary increase, if any, must be consistent with any merit salary increase available to

SCAG staff and, after authorization by the SCAG President, will be effective on the same date as it is effective for SCAG staff.

#### Section 3.05 -- Limitation on Increases

Notwithstanding Sections 3.03 and 3.04 above, in years when there is no cost of living increase, merit salary adjustment or other form of compensation adjustment provided to SCAG staff, Employee will not receive any such increases, payments or adjustments.

#### Section 3.06 -- Employee Benefits

- (a) Employee is entitled to sick leave, all retirement, health, vision and dental insurance, life insurance, deferred compensation, and disability benefits and other work related programs offered to all non-exempt SCAG employees. In addition, life insurance with an increased coverage level of \$150,000.00 is provided. The Employer shall pay the full premium of this coverage; but the Employee shall be responsible for the taxable value of this benefit. Also, the Employer agrees to match Employee's annual contribution to SCAG's 457 deferred compensation retirement plan(s) provider, except that matching amount from Employer, not to exceed IRS limits in any given year.
- (b) Employee will be entitled to accumulate annual vacation leave at the rate of 160 hours or at such accumulation rate as provided in the Personnel Rules as they are adopted and periodically amended, whichever is greater. Utilization of such leave and restrictions on the accumulation of such leave shall be governed by the provisions of the Personnel Rules.
- (d) Employee shall receive a monthly allowance equal to cost of monthly parking in SCAG's Downtown Los Angeles headquarters.
- (e) Employee shall receive \$250 monthly as reimbursement for the acquisition and use of a Cellular Telephone and for unrestricted Internet home use; and any hardware accessories.

- (f) Employee shall also be entitled to receive, each year, Personal Floating Holidays to be used in accordance with the provisions set forth in the Personnel Rules of SCAG, as they are adopted and periodically revised.
- (g) In addition to the vacation leave described in Section 3.06(b) above, Employee shall also be entitled to receive each year 80 hours of executive leave accrued annually on a calendar year basis, and whatever portion is unused as of December 31<sup>st</sup> of the calendar year, shall be paid out in cash upon Employee's request in the following calendar year.
- (h) All sick leave, vacation, retirement and other benefits accrued by Employee as of the Effective Date of this Agreement shall be carried forward under this Agreement.

#### **ARTICLE 4. TERMINATION OF EMPLOYMENT**

#### Section 4.01 -- Automatic Termination

This Agreement shall automatically terminate, with or without notice, and without the severance payment set forth in Article 4.03(a) (2), upon the occurrence of the following events:

- (a) the death of the Employee;
- (b) the inability of the Employee to perform the essential functions of his employment;
- (c) the voluntary or involuntary dissolution of Employer; or
- (d) the expiration of the Term of this Agreement.

This Agreement will also automatically terminate, after sixty (60) days written notice, in the event that Employee's position is eliminated due to work reduction caused by budgetary constraints or for any other reason; provided, however, that in this situation, severance payment may be paid to Employee in accordance with Article 4.03(a) (2) of this Agreement at the sole discretion of the Employer.

#### Section 4.02 -- Termination by Employee

The Employee may terminate this Agreement by providing the Employer with sixty (60) days written notice of his resignation of employment. Upon his resignation, Employee shall be entitled only to the compensation set forth in Section 4.04 and shall not be entitled to any severance payment.

#### Section 4.03 -- Termination by Employer

- (a) <u>Without Cause</u>: The Employer may, at its sole discretion, terminate this Agreement without cause provided that Employer gives Employee at least sixty (60) days written notice of such termination without cause. Being at-will, Employee acknowledges that he has no right to the grievance procedures established by Employer.
  - (1) Should Employer elect to terminate this Agreement without cause, Employer agrees to provide Employee with a severance payment as set forth in Section 4.03(a) (2) below from the date of termination.
  - (2) Employee shall receive an amount equal to Employee's annual base salary as defined in Section 3.02 at the time of termination as a severance payment; except, that, in accordance with Government Code Section 53260, the maximum severance payment made to Employee cannot be more than Employee's annual base salary divided by twelve and multiplied by the number of months remaining in the Term of this Agreement (up to a maximum of twelve (12) months). In addition, Employer shall pay the life, vision, medical and dental premiums of Employee at the then current participation rate at the time of termination for the number of months remaining in the Term of this Agreement (up to a maximum of twelve (12) months).
- (b) <u>For Cause</u>: The Employer shall have the right to immediately terminate Employee for cause if the Employee does any of the following:
  - (1) willfully breaches or habitually neglects the duties which he is required to perform under terms of this Agreement;
  - (2) commits acts of dishonesty, fraud, misrepresentation, or other acts of moral turpitude, that would prevent the effective performance of his duties or that places SCAG in an unfavorable light;
  - (3) substantially fails to perform his duties or fails to meet his performance objectives based upon the annual review by the EAC;
  - (4) engages in any actions that is disruptive to the workplace;
  - (5) commits significant acts of insubordination to the Regional Council; or
  - (6) violates any of the policies set forth in the Personnel Rules of SCAG, as adopted and periodically amended.

If the Employee is terminated by Employer for cause, Employee shall not be entitled to any severance payment from Employer, unless the EAC in its sole discretion authorizes severance payment and the decision by the EAC is ratified by a majority vote of the Regional Council.

(c) <u>Notice of For Cause Termination</u>: Should the Employer terminate Employee pursuant to Section 4.03(b), Employer agrees to provide Employee with written notice detailing the specific grounds leading to his for cause termination, provided that such written notice of termination for cause may be effective immediately.

#### Section 4.04 -- Effect on Compensation

In the event that this Agreement is terminated, for any of the reasons set forth in this Article, Employee shall be entitled to his base salary owed and benefits earned by and vested in Employee prior to the date of his termination, computed pro rata up to and including that date. Except for the provisions in this Agreement allowing for severance payment, and except for the payment of life, vision, medical and dental premiums as discussed in Section 4.03(a) (2), Employee shall be entitled to no further compensation as of the date of termination.

#### **ARTICLE 5: GENERAL PROVISIONS**

#### Section 5.01 -- Notices

Any notices to be given by either Party to the other shall be in writing and maybe transmitted either by personal delivery or by mail, registered or certified, postage prepaid with return receipt requested. Mailed notices shall be addressed to the Parties at the addresses appearing below. Each Party may change that address by written notice in accordance with this section. Notices delivered personally shall be deemed communicated as of the date of actual receipt; mailed notices shall be deemed communicated as of the date of mailing.

#### Notice to Employer

Human Resources Department SCAG 900 Wilshire Boulevard Suite 1700 Los Angeles, California 90017

#### Notice to Employee

Kome Ajise 900 W. Temple Street #407 Los Angeles, CA 90012

#### Section 5.02 -- Attorney's Fees and Costs

If any action is necessary to enforce or interpret the terms of this Agreement, the prevailing Party shall be entitled to reasonable attorney's fees, costs, and necessary disbursements in addition to any other relief to which that Party may be entitled. This provision shall be construed as applicable to the entire contract.

#### Section 5.03 -- Entire Agreement

This Agreement supersedes any and all other agreements, either oral or in writing, between the Parties with respect to the employment of Employee by Employer, and contains all of the covenants and agreements between the Parties with respect to that employment in any manner whatsoever. Each Party to this Agreement acknowledges that no representations, inducements, promises, or agreements, orally or otherwise, have been made by any Party, or anyone acting on behalf of any Party, which are not embodied herein, and that no other agreement, statement; or promise not contained in this Agreement shall be valid or binding.

#### Section 5.04 -- Modification

Any modification or amendment of this Agreement will be effective only if it is in writing signed by both the President of SCAG acting on behalf of SCAG's Regional Council and the Employee. However, changes to the Personnel Rules of SCAG, except for those addressing compensation or benefits, are applicable to this Agreement.

#### Section 5.05 -- Partial Invalidity

If any provision in this Agreement is held by a court of competent jurisdiction to be invalid, void, or unenforceable, the remaining provisions shall nevertheless continue in full force without being impaired or invalidated in any way.

#### Section 5.06 -- Governing Law

This Agreement shall be governed by and construed in accordance with the laws of the State of California.

Executed on May 2019 at Los Angeles, California.

**EMPLOYER** 

**Southern California Association of Governments** 

Ву

Alan Wapner, SCAG President

**EMPLOYEE** 

**Kome Ajise** 

Ву

**Executive Director** 

Approved as to Form:

Legal Counsel

# EMPLOYMENT AGREEMENT BETWEEN SOUTHERN CALIFORNIA ASSOCIATION OF GOVERNMENTS AND KOME AJISE

The EMPLOYMENT AGREEMENT BETWEEN SOUTHERN CALIFORNIA ASSOCIATION OF GOVERNMENTS AND KOME AJISE, dated May 2, 2019, is hereby amended as follows:

- 1. Section 2.03. (Performance Evaluation): This section shall be revised, as follows:
  - Employee's performance will be evaluated in accordance with Article V, section C(3)(b) of SCAG's Bylaws.
- 2. Section 3.02. (Employee Base Salary): The base salary shall be increased to Three Hundred and Eighty-Two Thousand Dollars (\$382,000) per year.
- 3. Section 3.03. (Cost of Living Adjustment): This section shall be removed in its entirety.
- 4. Except as expressly amended herein, all other terms and conditions of the Agreement shall remain in full force and effect.

These amendments have been mutually agreed upon and shall become effective upon approval of this Amendment by the Regional Council.

SOUTHERN CALIFORNIA ASSOCIATION OF GOVERNMENTS

By: Jan C. Harnik, President

Kome Ajise, Executive Director

DATE: 10 6 000

APPROVED AS TO FORM

Ruben Duran, Board Counsel

# EMPLOYMENT AGREEMENT BETWEEN SOUTHERN CALIFORNIA ASSOCIATION OF GOVERNMENTS AND KOME AJISE

The EMPLOYMENT AGREEMENT BETWEEN SOUTHERN CALIFORNIA ASSOCIATION OF GOVERNMENTS AND KOME AJISE, dated May 2, 2019, is hereby amended as follows:

1. Section 1.01. (Specified Term): This section is hereby amended in its entirety to read as follows:

The Employer hereby employs Employee and Employee hereby accepts employment with Employer for the period from April 5, 2019 to April 4, 2027.

2. Except as expressly amended herein, all other terms and conditions of the Agreement shall remain in full force and effect.

This amendment has been mutually agreed upon and shall become effective upon approval of this Amendment by the Regional Council.

SOUTHERN CALIFORNIA ASSOCIATION OF GOVERNMENTS

**EMPLOYEE** 

Art Brown, President

Kome Ajise, Executive Direct

DATE: 7/6/2023

APPROVED AS TO FORM

Ruben Duran, Board Counsel

# EMPLOYMENT AGREEMENT BETWEEN SOUTHERN CALIFORNIA ASSOCIATION OF GOVERNMENTS AND KOME AJISE

The EMPLOYMENT AGREEMENT BETWEEN SOUTHERN CALIFORNIA ASSOCIATION OF GOVERNMENTS AND KOME AJISE, dated May 2, 2019, is hereby amended as follows:

- 1. Section 3.02. (Employee Base Salary): The base salary shall be increased to Three Hundred Ninety-Three Thousand Four Hundred and Sixty Dollars (\$393,460.00) per year.
- 2. Except as expressly amended herein, all other terms and conditions of the Agreement shall remain in full force and effect.

This amendment has been mutually agreed upon and shall become effective upon approval of this Amendment by the Regional Council.

SOUTHERN CALIFORNIA ASSOCIATION OF GOVERNMENTS

**EMPLOYEE** 

Curt Hagman, President

Kome Ajise, Executive Director

APPROVED AS TO FORM

Ruben Duran, Board Counsel

# EMPLOYMENT AGREEMENT BETWEEN SOUTHERN CALIFORNIA ASSOCIATION OF GOVERNMENTS AND KOME AJISE

The EMPLOYMENT AGREEMENT BETWEEN SOUTHERN CALIFORNIA ASSOCIATION OF GOVERNMENTS AND KOME AJISE, dated May 2, 2019, as amended on October 6, 2022; July 6, 2023; and June 6, 2024, is hereby further amended as follows:

- 1. Section 3.02. (Base Salary): The Base Salary shall be increased to Four Hundred Thirteen Thousand One Hundred and Thirty-three Dollars (\$413,133.00), which represents a three percent (3%) merit increase plus a two percent (2%) cost-of-living adjustment.
- **2. Section 3.05** is hereby deleted in its entirety.
- **3. Subsection (a) of Section 3.06 (Employee Benefits)** is hereby amended in its entirely to read as follows:
  - "(a) Employee is entitled to sick leave, all retirement, health, vision and dental insurance, life insurance, deferred compensation, and disability benefits and other work related programs offered to all non-exempt SCAG employees. In addition, life insurance with an increased coverage level of \$150,000.00 is provided. The Employer shall pay the full premium of this coverage; but the Employee shall be responsible for the taxable value of this benefit. Also, the Employer shall contribute to the Employee's 457(b) deferred compensation plan in an amount equal to the maximum annual contribution limit established by the Internal Revenue Service (IRS) for each applicable calendar year. If the Employee is age 50 or older during the applicable year, the Employer shall include the allowable "catch-up contribution" amount permitted under IRS regulations. The contributions described herein shall be made on a biweekly basis or in accordance with SCAG's standard payroll cycle. Contributions may be adjusted annually to reflect updated IRS limits without the need for a formal contract amendment."
- **4.** Except as expressly amended herein, all other terms and conditions of the Agreement shall remain in full force and effect.

This amendment has been mutually agreed upon and shall become effective upon approval of this Amendment by the Regional Council.

# Attachment: Proposed Amendment No. 4 (Approval of Amendment No. 4 to Executive Director's Employment Agreement)

#### SOUTHERN CALIFORNIA ASSOCIATION OF GOVERNMENTS

#### **EMPLOYEE**

By:Cindy Allen, President	By: Kome Ajise, Executive Director
DATE:	-
APPROVED AS TO FORM	
Ruben Duran, Board Counsel	

### Executive Director Proposed Work Plan for 2025-2026

# **STRATEGIC PRIORITY 1:** ESTABLISH AND IMPLEMENT A REGIONAL VISION FOR A SUSTAINABLE FUTURE

- Advance the development of the next Regional Transportation Plan/Sustainable Communities Strategy expected for adoption in Spring 2028.
  - Adopt the Subregional Sustainable Communities Strategy Framework and Guidelines.
  - o Develop a preliminary regional growth forecast.
  - o Initiate an exploratory scenario development process.
- Continue to advance the Implementation Strategies identified in Connect SoCal 2024 by providing policy leadership, research and targeted resources.
- Initiate development of the Comprehensive Sustainable Freight Plan and associated implementation strategy, to enhance the region's economic competitiveness through efficient logistics and innovative freight solutions that address current and future trends and challenges, while identifying and mitigating environmental and community impacts.
- Initiate SCAG's Smart Cities Strategic Plan to establish a regional vision and approach for integrating technology and data-driven solutions to optimize mobility and promote sustainability.
- Advance a Complete Communities strategy that identifies best practices for integration of land use and transportation planning.
- Deliver a comprehensive REAP 2.0 that includes \$193 million in grant funds across 100 projects and six programs.
- Develop guidelines for remaining 2024 Sustainable Communities Program (SCP) Call for Projects anticipated to be focused on:
  - SCP Call #2: Smart Cities and Mobility Innovations (late FY26/early FY27)
  - SCP Call #3: 15-minute Communities (FY27)
  - SCP Call #4: Goods Movement Communities (FY28)

# STRATEGIC PRIORITY 2: BE A COHESIVE AND INFLUENTIAL VOICE FOR THE REGION

- Execute successful signature events convening the SCAG region.
  - Plan and host the Demographic Workshop, Economic Summit, and General Assembly and Regional Conference.
- Continue to enhance regional advocacy in Sacramento and Washington, D.C.
  - Conduct regular legislative visits, promote policy positions that align with SCAG's regional priorities; strengthen partnerships with national and state associations.
- Strengthen outreach and communication efforts.
  - Continue crafting clear, compelling messages; complete brand architecture; leverage and continue to monitor digital platforms, newsletters, and public forums to disseminate information and promote initiatives.

# **STRATEGIC PRIORITY 3:** SPUR INNOVATION AND ACTION THROUGH LEADERSHIP IN RESEARCH, ANALYSIS, AND INFORMATION SHARING

- Continue to facilitate Toolbox Tuesday sessions that provide a range of planning knowledge and technical skills for local planners including training on various tools and resources on emerging planning topics including resilience planning and planning for major events in preparation for the 2028 Olympic and Paralympic Games.
- Complete Tribal Data Needs Assessment that identifies data needs and opportunities for tribal governments.
- Advance the Natural & Agricultural Lands Economic and Resilience Benefits Study to understand the economic and fiscal impacts of natural and working lands and the range of resilience benefits.
- Advance delivery of award-winning Go Human program and lead research to identify complementary land use and placemaking strategy integration to improve program effectiveness.
- Complete the initial phase of the Last Mile Freight Program (LFMP) in partnership with the Mobile Source Air Pollution Reduction Review Committee.
  - Expand the LMFP in partnership with the South Coast Air Quality Management District (SCAQMD) with an additional \$50 million investment in zero-emission medium-duty trucks.
- Initiate an assessment of innovative freight technologies, such as hyperloop, inland ports, drone
  deliveries, and others, to inform policy decisions regarding new projects for consideration in future
  Connect SoCal updates.
- Conduct an Innovative Clean Transit assessment to evaluate the region's efforts and readiness to transition to a zero-emission transit fleet, identify gaps, and explore opportunities for enhanced coordination and technical assistance.
- Develop a comprehensive passenger and freight Transportation Demand Management strategy for the 2028 Olympic & Paralympic Games by collaborating with the Games Mobility Executives and other partners to identify opportunities for pilot projects, providing technical assistance to support Quick Build Transportation Safety Projects, and community led efforts to reduce vehicular trips via Community Hub Toolkits.
- Continue to deploy SCAG's Regional Pilot Initiative (RPI), an incubator for pilot projects that have regional scalability. RPI comprises four program areas, including Big Data Research, Accelerating Active Transportation, Mobility Hubs, and Mobility Wallets (including open loop fare payment systems).
- Initiate Strategic Innovation in Revenue Collection (SIRC) grant awarded project (\$1.7 million)— testing the viability of a mileage-based user fee that works in tandem with existing revenue collection mechanisms in the region, including tolling.

# STRATEGIC PRIORITY 4: BUILD A UNIFIED CULTURE ANCHORED IN THE PURSUIT OF ORGANIZATIONAL EXCELLENCE

- Continue Strategic Plan implementation by monitoring and tracking progress on key performance indicators (KPIs) to adjust strategies as needed to achieve organizational goals effectively.
- Develop a talent management strategy and workforce planning model to anticipate future talent needs.
- Continue to implement leadership development programs to build internal capacity and expand learning and development opportunities, including peer coaching and training.

- Enhance employee engagement initiatives to improve retention rates.
- Implement performance management redesign in support of SCAG's talent management strategy.
- Prioritize resources for implementing an ERP system to strengthen internal processes and increase efficiency and accuracy in reporting.
- Integrate EPMO project governance frameworks to enhance project tracking, reporting, and resource allocation and ensure projects are aligned with organizational priorities
- Continue measuring KPIs related to EPMO progress with a focus on achieving project management baseline improvements (scope, budget, timeline).
- Continue to strengthen internal communication strategies to enhance transparency and collaboration.

# **STRATEGIC PRIOIRTY 5:** SECURE AND OPTIMIZE DIVERSE FUNDING SOURCES TO SUPPORT REGIONAL PRIORITIES

- Facilitate adoption of the SCAG region's \$1.2 billion FFY27–FFY28 STBG/CMAQ Program, scheduled for RC approval in November/December of 2025.
- Continue to conduct FTIP Administrative Modifications and Formal Amendments.
- Initiate the 2027 FTIP Guidelines.
- Initiate Programming of SCAG selected federally funded projects.





**REPORT** 

Southern California Association of Governments
April 30, 2025

# MINUTES OF THE MEETING EXECUTIVE/ADMINISTRATION COMMITTEE (EAC) THURSDAY, APRIL 3, 2025

THE FOLLOWING MINUTES IS A SUMMARY OF ACTIONS TAKEN BY THE EXECUTIVE/ADMINISTRATION COMMITTEE (EAC). AN AUDIO RECORDING OF THE ACTUAL MEETING IS AVAILABLE AT: http://scag.iqm2.com/Citizens/.

The Executive/Administration Committee (EAC) of the Southern California Association of Governments (SCAG) held its regular meeting both in person and virtually (telephonically and electronically). A quorum was present.

### **Members Present**

Sup. Curt Hagman, President		San Bernardino County
Hon. Cindy Allen, 1st Vice President	Long Beach	District 30
Hon. Ray Marquez, 2 <sup>nd</sup> Vice President	Chino Hills	District 10
Hon. Jan Harnik, Imm. Past President	RCTC	Riverside
Hon Rocky Rhodes, Vice Chair CEHD	Simi Valley	District 46
Hon. Jenny Crosswhite, Chair EEC	Santa Paula	District 47
Hon. Lauren Meister, Vice Chair EEC	West Hollywood	District 41
Hon. Mike Judge, Vice Chair, TC	VCTC	Ventura County
Hon. Patricia Lock Dawson, Chair, LCMC	Riverside	District 68
Hon. Margaret Finlay, Vice Chair LCMC	Duarte	District 35
Hon. Wendy Bucknum, President's Appt.	Mission Viejo	District 13
Hon. Lucy Dunn		<b>Business Representative</b>

# **Members Not Present**

Hon. David J. Shapiro, Chair, CEHD	Calabasas	District 44
Hon. Tim Sandoval, Chair, TC	Pomona	District 38
Hon. Karen Bass, President's Appt.	Los Angeles	Member-At-Large
Hon. Alan Wapner, President's Appt.	SBCTA	San Bernardino
Hon. Larry McCallon, President's Appt.		Air District Representative
Hon. Andrew Masiel, Sr.	Pechanga Dev. Corp.	TGRPB Representative

# **Staff Present**

Kome Ajise, Executive Director



Darin Chidsey, Chief Operating Officer
Cindy Giraldo, Chief Financial Officer
Sarah Jepson, Chief Planning Officer
Javiera Cartagena, Chief Government and Public Affairs Officer
Julie Shroyer, Chief Information Officer
Ruben Duran, Board Counsel
Jeffery Elder, Chief Counsel/Director of Legal Services
Maggie Aguilar, Clerk of the Board
Cecilia Pulido, Deputy Clerk of the Board

# **CALL TO ORDER AND PLEDGE OF ALLEGIANCE**

President Curt Hagman called the meeting to order at 9:02 a.m. and asked Hon. Wendy Bucknum, Mission Viejo, District 13, to lead the Pledge of Allegiance.

# **PUBLIC COMMENT PERIOD**

President Hagman opened the Public Comment Period.

Ruben Duran, Board Counsel, acknowledged there were no written public comments received before or after the deadline.

Seeing no public comment speakers, President Hagman closed the Public Comment Period.

# **REVIEW AND PRIORITIZE AGENDA ITEMS**

There was no prioritization of agenda items.

# **CLOSED SESSION**

# **Public Employment**

Pursuant to California Government Code Section 54957(b)(1)

Public Employee Performance Evaluation

Title: Executive Director

# **Public Employment**

Pursuant to California Government Code Section 54957.6

**Conference with Labor Negotiators** 

Agency designated representatives: Ruben Duran, Board Counsel

Unrepresented employee: Executive Director



There were no public comments for closed session. Seeing none, the public comment period was closed.

President Hagman recessed the EAC into Closed Session.

### REPORT OF CLOSED SESSION ACTIONS

President Hagman reconvened the meeting of the EAC.

Board Counsel Duran announced the EAC conducted a closed session pursuant to the posted agenda, during which they conducted the annual performance evaluation of the Executive Director and instructed him as to negotiations on his employment agreement. He stated it was a positive performance evaluation and accordingly would be bringing back an item to a future meeting to reflect the EAC's direction on that point.

After closed session, President Hagman asked the committee to allow him to move Item 10 up so it could be addressed prior to the Consent Calendar.

#### **INFORMATION ITEM**

There were no public comments on Item 10.

10. REAP 2 Program Update

Kome Ajise, Executive Director, and Sarah Jepson, Chief Planning Officer, provided a brief update regarding SCAG's REAP 2.0 Program. Executive Director Ajise shared with members that since restoring funding for the REAP 2.0 program, they had been at work and had two projects within the REAP 2.0 portfolio. The first was the \$1 million Modal Transmission Center Project in Imperial County and the second was a Microtransit Pilot program in the City of Riverside. He shared the second program had been for \$2.37 million on top of the \$1 million for the Calexico Project. He stated both projects had been completed out of the \$231 million. He stated there was a lot of work going on across the region to get projects done. He stated he wanted to applaud the team as they had been champions in these projects and working across the region to get the money spent. He shared there was a funding deadline coming up next year and they wanted to make sure they did not leave any money on the table.

Chief Planning Officer Jepson addressed the committee noting that they would provide regular quarterly updates on where they were with the REAP 2 program because of the significance of this program and its value to the region. She stated the agenda packet highlighted milestones from the third quarter and also things they were looking forward to in the fourth quarter. She stated they were expecting to make a lot of progress on some of their housing finance programs and getting about \$14 million dollars spent in





the region on those projects. She stated the packet also included the complete list of all the projects they are working on. She explained they were working with each of the partners to make sure they could get their MOU's in place and their projects started. She reported that as the Executive Director had shared that most of the projects were making great progress, and it had been a significant amount of work, because when you stop a project for 8 months, a lot of things change. She stated they recognized the challenges on their awardees ends and getting these projects back up and going. She stated it was their goal that all these projects would be in MOU's and started by the end of May. She stated that for those who were struggling, they planned to reach out to them that month. She stated there were just about a handful of them they had some concerns about. She stated these were ones that did not have MOU's in place or a final scope in place, and they were a little concerned as the deadline of this program was June 2026. She stated they would like to let them know that they would be working towards an end of May deadline, and if they did not see any progress by then, they would be looking at reprogramming the dollars and other funds.

President Hagman interjected, stating the Chief Planning Officer was being very kind. He stated that to put things more bluntly, there were some that were not performing or could not perform. He stated he thought part of this was to give direction to the team, that if they do have to be pulled that they will do so and reallocate those dollars to places that could be spent quickly.

Chief Planning Officer Jepson stated that was correct and shared the staff report outlined they would also be looking to quickly reprogram the dollars to projects that aligned with the REAP 2 goals, maybe providing additional dollars to projects that were already in the program. She stated they would also look at projects that supported Connect SoCal implementation and those they thought could be completed by the June 2026 deadline. She explained that the authority for the Executive Director to make those program modifications was included as part of the Budget Amendment action they would take on the Consent Calendar. She stated they wanted to bring to their attention the authority they were asking for, so that they could make sure that all the resources were expended from this program.

President Hagman stated he wanted transparency in this process. He stated the problem was they would not have meetings to address motions to ratify actions because they just will not have the time to do it. He stated he was in favor of doing this, because they would have the Executive Director's commitment that staff would push out all these things very transparently so they would not be surprised by any of their cities saying they had money pulled from them.

Members provided comments stating communication with those entities about potentially losing money was key.

### **CONSENT CALENDAR**

There were no public comments on the Consent Calendar.



# **Approval Items**

- 1. Minutes of the Meeting March 6, 2025
- 2. Resolution No. 25-672-1 Approving Amendment 2 to the FY 2024-25 Comprehensive Budget
- 3. Resolution No. 25-672-2 Authorizing Acceptance of CPRG Funds to Support Implementation of the LMFP
- 4. 2025-2026 Federal Legislative Platform Update
- 5. 2025-2026 Federal Surface Transportation Reauthorization Priorities

# Receive and File

- 6. Draft Program Development Framework to Support the 2028 Olympic and Paralympic Games
- 7. Resilience Preliminary Recommendations and Next Steps
- 8. Purchase Orders, Contracts and Contract Amendments below Regional Council Approval Threshold
- 9. CFO Monthly Report

There were no public comments for Items 1 through 9.

A MOTION was made (Bucknum) to approve Consent Calendar Items 1 through 5 and Receive and File Items 6 through 9. Motion was SECONDED (Marquez) and passed by the following votes:

AYES: Allen, Bucknum, Crosswhite, Finlay, Hagman, Harnik, Judge, Lock Dawson, Marquez,

Meister and Rhodes (11)

NOES: None (0)

**ABSTAIN:** None (0)

# **CFO REPORT**

Cindy Giraldo, Chief Financial Officer, thanked the EAC for their support of Budget Amendment 2. She stated this was the last budget amendment for the current fiscal year. She shared that the following month they would be adopting their Fiscal Year 26 budget and looked forward to that. She stated the 30-day public comment period for SCAG's Overall Work Program would be coming to





an end on April 7, and so far they had not received any public comments. Additionally, she highlighted they were starting a discovery project for a new ERP system. She stated that the system they currently operated on was coming to end of life, and while an ERP project was ambitious, given all of the work they had going on at the agency, it was necessary to not only continue their operations but to implement streamlined processes that better aligned with how their work had evolved over the years. She stated more information would be coming back to the committee. She stated they expected a report to come forward towards the end of the calendar year with an update, as well as likely a funding request to move forward with an ERP project.

# PRESIDENT'S REPORT

President Hagman highlighted the Sacramento Summit. He stated they had a good turnout and a lot of great meetings. He shared they focused [discussions] on REAP 2.0 and continuing funding. He stated they also asked for resources to support resilience planning and infrastructure investment, and their transportation work related to the 2028 Summer Olympic and Paralympic Games. He stated members met with Commissioner Ricardo Lara, and he informed them about work on his new insurance package — expected to be released in the coming weeks. He also reported that the Regional Council meeting that day would feature a discussion on the topic of clean technologies and goods movement and infrastructure. He stated this was one of the priorities he had for his term as Regional Council President, and hoped they would find this discussion of interest. He stated SCAG staff invited representatives from the public, private, and nonprofit sectors to talk more about the importance of this topic, including Joost de Vries, Chief Executive Officer of ZM Trucks and Matt Petersen, President and Chief Executive Officer of the Los Angeles Cleantech Incubator. Lastly, he reminded members that the next EAC meeting would be at the JW Marriott Resort in Palm Desert.

# **EXECUTIVE DIRECTOR'S REPORT**

Executive Director Ajise thanked the EAC members for their approval on the acceptance of a grant sub-award from the South Coast Air Quality Management District to expand SCAG's Last Mile Freight Program.

During the Executive Director's report, President Hagman briefly interjected to announce he had to abstain from Item 3 on the Consent Calendar and declared he did not have a conflict of interest but was a member of the AQMD board. Member Patricia Lock Dawson abstained as well for the same reasons.

Executive Director Ajise continued with his report stating South Coast received a \$500 million Climate Pollution Reduction Grant (CPRG) from the US Environmental Protection Agency. He stated this funding would allow SCAG to build on its success in advancing the region's transition to a clean transportation system – in alignment with President Hagman's priority focus on clean technology in goods movement. He stated that as a grant sub-recipient, SCAG would administer \$50 million for





Class 4 and 5 battery electric trucks under their Last Mile Freight Program. He shared this would include a maximum rebate of \$67,000 per vehicle. He shared it would also include an additional \$1.5 million to SCAG to cover administrative costs and lastly that they planned on releasing the new program in the summer of 2025. He shared with members that SCAG's Last Mile Freight Program had already awarded nearly \$17 million through their partnership with the Mobile Source Air Pollution Reduction Review Committee (MSRC) to fund zero- and near-zero emissions trucks and supporting infrastructure. He stated this item would also be on the Regional Council agenda later that day for approval. Next, Executive Director Ajise highlighted a pair of staff reports listed as receive and file items in the packet. The first, Resiliency Recommendations, was a set of preliminary recommendations for leveraging their capacity as a regional planning agency to support recovery and rebuilding, and long-term resilience following the devastating wildfires that affected several jurisdictions in Los Angeles County just a few months ago. He shared their intent was to bring a set of recommendations back to the EAC and Regional Council in June, having collected all the discussions that would take place that day. He stated they would return with a refined list and proposed work plan on resiliency in June. He shared that the second report, Games Framework, summarized SCAG's draft Program Development Framework for their support of the 2028 Olympic and Paralympic Games. He explained that this was intended to define SCAG's role and reinforce these events' broader regional importance and benefit. He shared their work included strategies to manage transportation demand, both for passenger travel and goods movement; safety improvements to support a transit-first games; and supporting development of community hubs. Additionally, he shared the Regional Council would be considering the 2025 Regional Active Transportation Program, which included \$35 million to support 15 projects, and another \$972 million for 113 contingency projects, all of which support walking, bicycling other forms of active transportation in the region. He stated this was over a billion dollars for active transportation in the region in terms of projects, so they could see that there was a dense need for these types of projects across the region. He stated they partnered with their six county transmission commissions to develop this program according to State guidelines, and once the program was approved, they would submit it to the California Transportation Commission for adoption in June. Lastly, he shared they had just published the Mobility Hub Design and Implementation Guide. He stated this guide had resources for conceptualizing, designing, and implementing mobility hubs. He stated that in order to further support development of mobility hubs, they planned to partner with a handful of jurisdictions to develop detailed mobility hub designs, as part of SCAG's Regional Pilot Initiatives program. He stated SCAG also hosted a mobility hubs-focused Toolbox Tuesday training on March 18. He let members know they could find the guide and the video of this training on SCAGs website.

There were no public comments for the CFO report, President's report, or the Executive Director's report.





# **ADJOURNMENT**

There being no further business, President Hagman adjourned the Meeting of the Executive Administration Committee at 10:07 a.m.

[MINUTES ARE UNOFFICIAL UNTIL APPROVED BY THE EAC] //

# Executive / Administration Committee Attendance Report

			2024-2	!5													
MEMBERS	СІТҮ	Representing	6-Jun	27-Jun	28-Jun	JUL	AUG	SEP	ОСТ	NOV	DEC	JAN	FEB	MAR	APR	MAY	Total Mtgs Attended To Date
Hon. Curt Hagman, President, Chair		San Bernardino County	1	1	1	1		1		1	1		1	1	1		10
Hon. Cindy Allen, 1st Vice Chair	Long Beach	District 30	1	1	1	1		0		1	0		1	0	1		7
Hon. Ray Marquez, 2nd Vice Chair	Chino Hills	District 10	1	1	1	1		1		1	1		1	1	1		10
Hon. Jan Harnik, Imm. Past President	Buena Park	RCTC	1	1	1	1	D	1	D	1	1	D	1	0	1		9
Hon. David J. Shapiro, Chair, CEHD	Calabasas	District 44	1	1	1	1		1		1	1		1	1	0		9
Hon. Rocky Rhodes, Vice Chair, CEHD	Simi Valley	District 46	1	1	1	1		1		1	0		1	1	1		9
Hon. Jenny Crosswhite, Chair, EEC	Santa Paula	District 47	1	1	1	1		1		1	1		1	1	1		10
Hon. Lauren Mister, Vice Chair, EEC	West Hollywood	District 41					Α		Α			Α	1	1	1		3
Hon. Tim Sandoval, Chair, TC	Pomona	District 38	0	0	1	1		0		0	0		1	1	0		4
Hon. Mike Judge, Vice Chair, TC		VCTC	1	0	0	1		1		1	1		1	1	1		8
Hon. Patricia Lock Dawson, Chair, LCMC	Riverside	District 68	0	1	1	1		1		1	1		1	0	1		8
Hon. Margaret Finlay, Vice Chair, LCMC	Duarte	District 35											0	0	1		1
Hon. Karen Bass, President's Appt.	Los Angeles	Member-At-Large		0	0	1		0		1	1		0	0	0		3
Hon. Wendy Bucknum, President's Appt.	Mission Viejo	District 13	1	0	1	1		1		1	1		1	1	1		9
Hon. Larry McCallon, President's Appt.		Air District Representative		1	1	1	к	1	К	1	1	K	0	1	0		7
Hon. Alan Wapner, President's Appt.		SBCTA											1	0	0		1
Hon. Andrew Masiel, Sr.	Pechanga Dev. Corporation	Tribal Government Regional Planning Board	0	1	1	1		1		0	1		1	0	0		6
Ms. Lucy Dunn, Ex-Officio Member	Lucy Dunn Strategic Issues Ma	Business Representative	0 9	1 11	1 13	1 15	0	1 12	0	1 13	0 11	0	0	0	1 12	0	6



# **AGENDA ITEM 4**

**REPORT** 

Southern California Association of Governments

April 30, 2025

**To:** Executive/Administration Committee (EAC)

EXECUTIVE DIRECTOR'S APPROVAL

Regional Council (RC)

From: Javiera Cartagena, Chief Government and Public Affairs Officer

(213) 236-1980, cartagena@scag.ca.gov

Subject: Sacramento Summit Follow-Up and Partner Bills - Support

# **RECOMMENDED ACTION:**

The Legislative/ Communications and Membership Committee (LCMC) recommends a support position on Assembly Bill (AB) 239 (Harabedian), AB 334 (Petrie-Norris), AB 888 (Calderon), AB 891 (Zbur), AB 1131 (Ta), Senate Bill (SB) 360 (Rubio, Susan), and SB 752 (Richardson).

# **STRATEGIC PRIORITIES:**

This item supports the following Strategic Priority 2: Be a cohesive and influential voice for the region.

# **EXECUTIVE SUMMARY:**

At their meeting on April 15, 2025, members of the Legislative/ Communications and Membership Committee (LCMC) received a report on five bills that were brought to SCAG's attention at the 2025 Sacramento Summit, as well as a report on two bills that regional partners requested SCAG join in advocating for. Committee members voted to forward a support recommendation for Assembly Bill (AB) 239 (Harabedian), AB 334 (Petrie-Norris), AB 888 (Calderon), AB 891 (Zbur), AB 1131 (Ta), Senate Bill (SB) 360 (Rubio, Susan), and SB 752 (Richardson) to the Regional Council (RC).

# **BACKGROUND:**

On March 18 and 19, SCAG held its annual Sacramento Summit to convene a group of SCAG board officers, board members, staff, and partners in the state capital to advocate for the agency's top legislative priorities. During these advocacy meetings, various legislators brought several bills to SCAG's attention. After conducting analysis, staff determined SB 752 (Richardson), AB 239 (Harabedian), AB 888 (Calderon), AB 891 (Zbur), and AB 1131 (Ta) aligned with the agency's State Legislative Platform and the priorities discussed during the Sacramento Summit and brought them to the LCMC at their meeting on April 15, 2025, with a recommendation to support.

Additionally, regional partners regularly reach out to SCAG asking that we join in their advocacy efforts for their sponsored legislative bills. After going through the requests, SCAG staff identified AB 334 (Petrie-Norris) and SB 360 (Rubio, Susan) as being sufficiently developed and aligned with



the agency's State Legislative Platform and brought them to the LCMC at their meeting on April 15, 2025, with a recommendation to support.

Summaries of all seven bills are included below:

# The LCMC recommends SUPPORT for the following seven legislative bills:

**Bill**: SB 360 **Author**: Senator Susan Rubio (D-Baldwin Park)

Title: Land conservation: California Wildfire, Coastal, and Park Land Conservation Act: County of

San Bernardino

Status: Placed on Senate Appropriations Committee Suspense File pending hearing.

**Hyperlink**: <a href="https://leginfo.legislature.ca.gov/faces/billNavClient.xhtml?bill\_id=202520260SB360">https://leginfo.legislature.ca.gov/faces/billNavClient.xhtml?bill\_id=202520260SB360</a>

Passed in 1998, Proposition 70 approved \$776 million of general obligation bonds to fund the acquisition and preservation of parklands, wildlife habitat, coastal, and natural lands in California. The Proposition required that applicants use any property acquired to further its purposes, and to make no other use, sale, or other disposition of the property, unless authorized by a specific act of the Legislature.

Per the requirements, SB 360 seeks the necessary authorization from the Legislature to use revenues from the sale or exchange of lands acquired with Proposition 70 funding for improvements to any lands within the Chino Agricultural Preserve that the County of San Bernardino owns, has a conservation easement in or a deed restriction on, or leases from the federal government or a public entity for park, agricultural preservation, or open-space conservation purposes.

The author argues that SB 360 will facilitate significant park and infrastructure improvements for Prado Regional Park and nearby communities, allowing San Bernardino County to conserve open space and expand recreational opportunities in the Inland Empire. The bill is sponsored by the County of San Bernadino, a member of SCAG. SCAG supported a previous version of the bill, AB 3182 (Lackey, 2024). AB 3182 received no "no" votes but was held in the Senate Appropriations Committee.

SB 360 aligns with SCAG's State Legislative Platform which expresses support for legislation that "foster(s) sustainable and equitable land use and development across the SCAG region."

**Bill**: SB 752 **Author**: Senator Laura Richardson (D-Carson)

Title: Sales and use taxes: exemptions: California Hybrid and Zero-Emission Truck and Bus

Voucher Incentive Project: transit buses.

Status: Referred to Com. On Rev & Tax, set to be heard on May 14.





**Hyperlink**: <a href="https://leginfo.legislature.ca.gov/faces/billTextClient.xhtml?bill\_id=202520260SB752">https://leginfo.legislature.ca.gov/faces/billTextClient.xhtml?bill\_id=202520260SB752</a>

SB 752, introduced by Senator Richardson, extends the partial sales tax exemption on zero-emission buses sold to public entities that provide public transit service. Specifically, this exemption applies to eligible zero-emission buses (ZEBs) purchased by cities, counties, and transit agencies. To qualify for the exemption, the bus being purchased must be eligible for the Hybrid and Zero-Emission Truck and Bus Voucher Incentive Program, which is funded by the Air Quality Improvement Program and the Greenhouse Gas Reduction Fund. The current sales tax exemption is set to sunset on January 1, 2026, but SB 752 would extend the sunset date by two years, until January 1, 2028.

In 2019, Governor Newsom signed AB 784 (Mullin, 2019), which initially established a sales tax exemption until January 1, 2024, for ZEBs purchased by public entities that provide transit services to the public. AB 784 allowed public agencies to accelerate the expansion of their ZEB fleets, which was especially important after the California Air Resources Board (CARB) adopted the Innovate Clean Transit (ICT) rule in 2018. This rule requires all public transit agencies to transition to 100 percent ZEB fleets by 2040. The Governor signed AB 2622 (Mullin, 2022) into law in 2022, extending this partial sales tax exemption until January 1, 2026. With less than a year before the exemption expires, Senator Richardson is seeking to extend the exemption until 2028.

SB 752 will assist local public transit operators in converting their fleets to electric buses, which is necessary to help the region achieve its GHG reduction targets. SCAG supported AB 2622 in 2022; and, in addition, the California Transit Association (CTA), of which SCAG is a member, is sponsoring SB 752.

SB 752 aligns with SCAG's State Legislative Platform which expresses support for legislation that "enables electric and alternative fuel vehicle planning, permit streamlining, purchases, and charging and refueling infrastructure."

Bill: AB 239 Author: Assemblymember John Harabedian (D-Pasadena)

**Title**: State-led County of Los Angeles disaster housing task force.

Status: Passed Asm. Housing and Community Development Committee 11-0. Passed Asm. Emergency Management Committee 7-0. Pending hearing in Asm. Appropriations.

Hyperlink: https://leginfo.legislature.ca.gov/faces/billVotesClient.xhtml?bill id=202520260AB239

AB 239, introduced by Assemblymember John Harabedian, is an urgency measure that would establish a State-led County of Los Angeles Disaster Housing Task Force (Task Force). Specifically, this bill would require the California Department of Housing and Community Development (HCD) and the Office of Emergency Services (Cal OES) to convene a state-led County of Los Angeles disaster housing task force to coordinate and streamline efforts between HCD, Cal OES, Federal Emergency Management Agency (FEMA), and local governments to help rebuild housing in





communities affected by the wildfires that began on January 7, 2025, in Los Angeles County. This bill ensures that local jurisdictions have a voice and platform to share their expertise with relevant state and federal actors in order to inform recovery efforts. As such, the Task Force is required to include representatives from the county and impacted local governments. The Task Force would be required to:

- Appoint a state disaster coordinator to accelerate the delivery of resources, including funding and technical assistance, to communities impacted by the wildfires;
- Create a central rebuilding database that tracks urgency ordinances adopted in response to the Palisades and Eaton, as well as any previous wildfires, temporary housing information shared by local governments in response to wildfires, and resources on rebuilding best practices; and
- Deliver a quarterly report to the legislature on the status of rebuilding housing in communities impacted by the wildfires, starting April 1, 2026, until 2030;

AB 239 is an urgency measure, so it requires a two-thirds vote in both chambers to pass in the Legislature and would take effect upon being signed into law by the Governor.

AB 239 aligns with SCAG's State Legislative Platform which expresses support for legislation that would "provide resources for local governments to assist displaced residents and help communities recover from wildfires, earthquakes, and other natural disasters."

**Bill**: AB 334 **Author**: Cottie Petrie-Norris (D-Irvine)

Title: Operators of toll facilities: interoperability programs: vehicle information

Passed Asm. Transportation Committee 16-0 and re-referred to the Privacy and Consumer

Protection Committee consent calendar pending hearing.

Hyperlink: https://leginfo.legislature.ca.gov/faces/billNavClient.xhtml?bill id=202520260AB334

This bill would support the national interoperability of toll facilities by allowing tolling agencies in California to share customers' information with out-of-state toll operators. By authorizing these agencies to share customer information, California's visitors would be able to seamlessly use their existing account on toll facilities located throughout the country.

Since 1995, toll agencies throughout California have been interoperable, meaning customers can use their FasTrak transponder on all tolled bridges, highway lanes, and roads throughout the state. However, current law restricts customer tolling data from being shared with agencies outside of California, making national interoperability infeasible. The author argues that passage of AB 334 would create a less burdensome experience for customers and create efficiencies in our transportation system by reducing the time and money spent on tracking down toll violations.





AB 334 is sponsored by the Transportation Corridors Agency (TCA), which is a member of SCAG. SCAG adopted a "support" position on SB 623 (Newman), a previous iteration of this bill with similar provisions to the sharing of customer data in pursuit of national interoperability of toll facilities.

AB 334 aligns with SCAG's State Legislative Platform which expresses support for legislation that would enable "new technologies and innovations in the state transportation system that improve accessibility, efficiency, safety, and capacity."

**Bill**: AB 888 **Author**: Assemblymember Lisa Calderon (D-Whittier)

**Title**: California Safe Homes grant program

**Status**: Referred to Assembly Insurance Committee to be heard April 30.

Hyperlink: https://leginfo.legislature.ca.gov/faces/billTextClient.xhtml?bill id=202520260AB888

AB 888, authored by Assemblymember Lisa Calderon, would establish the California Safe Homes grant program, to be administered by the California Department of Insurance (CDI) to reduce local and statewide wildfire losses, improve the insurability and resilience of vulnerable communities, and harden insurable properties to mitigate wildfire risk, which can help achieve insurance premium discounts. This grant funding would be available to qualifying cities, counties, and special districts. Eligible uses for grant funding awarded under this program would include covering all or part of the cost of obtaining new or replacement fire-safe roofs, clearing the first five feet around a home, and projects that help build resilient communities through collective actions that mitigate risks before a disaster occurs.

Funding for this program would come from a percentage of premium taxes already collected by the California Franchise Tax Board and deposited into a dedicated fund, meaning it would not raise or create a new tax. This bill would require that 40 percent of the gross premiums tax levied on the premiums collected by insurance underwriters, above the amount collected in 2023, from property and casualty insurance (including general liability, auto, and workers' compensation) be deposited into the dedicated fund for this program. Thus, AB 888 redirects a portion of the proceeds of an existing tax levied on insurance companies in California and is not a new tax.

AB 888 would require the CDI to collect information about the program's performance and submit a performance report to the Legislature by January 1, 2027, and every two years thereafter.

California State Insurance Commissioner Ricardo Lara brought this bill to SCAG's attention during the 2025 Sacramento Summit, noting that it is the result of collaboration between his office and Assemblymember Calderon.

AB 888 aligns with SCAG's State Legislative Platform which expresses support for legislation that would create funding opportunities that "foster sustainable and equitable land use and





development across the SCAG region—including local and regional climate adaptation, mitigation, and resilience initiatives," and that "provide resources for local governments to...help communities recover from wildfires, earthquakes, and other natural disasters."

Bill: AB 891 Author: Assemblymember Rick Chavez Zbur (D-Santa Monica)

Title: Quick-Build Project Pilot Program

Passed Assembly Transportation Committee 12-4.

Status: Referred to Assembly Appropriations Committee pending hearing.

Hyperlink: https://leginfo.legislature.ca.gov/faces/billStatusClient.xhtml?bill id=202520260AB891

AB 891, authored by Assemblymember Rick Chavez Zbur, would establish the Quick-Build Project Pilot Program within the California Department of Transportation (Caltrans) maintenance program to develop and implement low-cost projects, including bicycle and pedestrian facilities on the state highway system. Caltrans would be required to publish guidelines for this program by December 2027. Caltrans would also be required to identify and fund at least six quick-build projects statewide under this program by December 2028. AB 891 defines "quick-build project" as a "capital infrastructure project that requires minor construction activities but is built with durable, low- to moderate-cost materials, and lasts from one to five years." AB 891 would sunset in January 2030.

AB 891 aligns with SCAG's State Legislative Platform which expresses support for legislation that would "expedite and streamline project development and delivery, especially for transportation, transit-oriented" projects and that "facilitates development of complete streets."

**Bill**: AB 1131 **Author**: Assemblymember Tri Ta (R-Westminster)

**Title**: Congregate Care for the Elderly

Status: Passed 12-0 in the Assembly Housing Committee on April 9.

To be heard in the Assembly Local Government Committee on 4/23/25.

**Hyperlink**: <a href="https://leginfo.legislature.ca.gov/faces/billTextClient.xhtml?bill\_id=202520260AB1131">https://leginfo.legislature.ca.gov/faces/billTextClient.xhtml?bill\_id=202520260AB1131</a>

AB 1131, authored by Assemblymember Tri Ta, would help local governments get Regional Housing Needs Assessment (RHNA) credit for congregate housing units for the elderly. It would do this by allowing local jurisdictions to include the number of units approved for congregate housing for the elderly at or below 100 percent of the Area Median Income (AMI) in their Annual Progress Report (APR) to the Department of Housing and Community Development.

On April 9, AB 1131 passed the Assembly Housing & Community Development Committee as part of the Committee's consent calendar for that meeting. The Committee made technical changes to AB 1131 to limit the amount of congregate care facility units that may be credited toward RHNA to 15 percent and remove the limitation on reporting congregate care facilities at 100 percent or less of AMI, so that congregate care units in any income category may be included in an APR. For example,





if a jurisdiction is allocated 100 units of moderate-income housing (80-120 percent AMI) through the RHNA, it may only receive credit for 15 approved congregate care units in that income category.

AB 1131 aligns with SCAG's State Legislative Platform which expresses support for legislation that would "provide new incentives, tools, and ongoing funding and expand housing programs that fund construction and development of housing" and that "would increase coordination and flexibility between the California Department of Housing and Community Development and local jurisdictions to realize shared housing production goals."

### **Prior Committee Action:**

Following staff presentations, LCMC members asked follow-up questions, including where the state insurance tax revenue is deposited and if there is any opposition to AB 888. Staff responded to the first question by noting that state insurance tax revenue is held in the Insurance Tax Fund of the State Treasury until necessary refunds are made, then the remaining balance is deposited into the state's General Fund. Staff followed up with AB 888's author after the meeting and confirmed that there is no formal opposition to the bill.

After addressing the Committee's questions, the LCMC voted unanimously to recommend that the RC adopt support positions on AB 239 (Harabedian), AB 334 (Petrie-Norris), AB 888 (Calderon), AB 891 (Zbur), AB 1131 (Ta), SB 360 (Rubio, Susan), and SB 752 (Richardson).

#### **FISCAL IMPACT:**

Work associated with the Sacramento Summit Follow-Up and Partner Bills - Support is in the Indirect Cost budget, Legislation 810-0120.10.



# AGENDA ITEM 5

**REPORT** 

Southern California Association of Governments April 30, 2025

To: Executive/Administration Committee (EAC) **EXECUTIVE DIRECTOR'S** APPROVAL

Regional Council (RC)

From: Javiera Cartagena, Chief Government and Public Affairs Officer

(213) 236-1980, cartagena@scag.ca.gov

**Subject:** SCAG Memberships and Sponsorships

# Kome A

### **RECOMMENDED ACTION:**

Approve up to \$6,500 for a sponsorship with the 1) Mobility 21 Summit.

### **STRATEGIC PRIORITIES:**

This item supports the following Strategic Priority 2: Be a cohesive and influential voice for the region.

# **EXECUTIVE SUMMARY:**

At its April 15, 2025, meeting, the Legislative/Communications and Membership Committee (LCMC) approved up to \$6,500 for a sponsorship with the 1) Mobility 21 Summit.

# **BACKGROUND:**

Item 1: Mobility 21 Summit

Sponsorship **Amount:** \$6,500 Type:

Mobility 21 is a coalition of public, business, and community stakeholders to pursue regional solutions to transportation challenges facing the SCAG region and San Diego County. SCAG is a founding member of Mobility 21, and Kome Ajise, SCAG's Executive Director, is a member of the coalition's board of directors. Created in 2002 as an effort in Los Angeles County, Mobility 21 became a regional effort in 2007 with the primary goals to:

- Support practical solutions to Southern California's transportation challenges;
- Mobilize regional support for transportation funding and legislative priorities at the federal and
- Unite political leaders around common priorities for transportation; and
- Bring together residents, civic leaders, business groups, and industry experts to inspire them to act and educate them on how to effectively speak out in support of transportation initiatives.



SCAG is a founding member of Mobility 21, and Kome Ajise, SCAG's Executive Director, is a member of the coalition's board of directors, which includes representation from various other SCAG stakeholders and agencies.

Mobility21 co-hosts an annual conference with SCAG, and this year's 2025 Mobility 21 Southern California Transportation Summit Power of Partnership will be held on Friday, September 12, 2025, at the Disneyland Hotel in Anaheim, California. Last year's Summit, which SCAG attended, focused on the challenge of change in a post-pandemic world. It featured panels such Unlocking the Future of Mobility: How AI is Transforming Transportation, Federal and State Opportunities: Finding Innovation in Uncertainty, and The Human Equation in Transportation Innovation. Various panels included members of the SCAG board. Staff recommends sponsoring the conference at the \$6,500 Gold level. As an important note, this funding will be coming from the agency's FY 25-26 budget, and its disbursement is contingent upon the Regional Council approving the FY 25-26 budget this summer. The Gold sponsorship level will provide SCAG with the following benefits:

- Registration and reserved seating for four (4) attendees at the general sessions and luncheon;
- Attendance for one (1) representative at exclusive VIP Reception with Mobility 21 Board of Directors, speakers and special guests;
- Exhibitor table at Mobility 21 Expo and one (1) exhibitor-only registration:
- Logo visibility on a shared slide in the conference sponsor slide show;
- Logo on Mobility 21 sponsor page website;
- Company name on pre-conference advertising, both print and electronic;
- Company name on the event program and other Summit materials; and
- Half-page ad in Summit program.

# **PRIOR COMMITTEE ACTION:**

Staff presented the agenda item for up to \$6,500 for a sponsorship with 1) Mobility 21 to the LCMC at its meeting on April 15, 2025. The LCMC approved this item unanimously as part of the consent calendar.

### **FISCAL IMPACT:**

\$6,500 to sponsor the annual Mobility21 Summit will be included in the FY 26 General Fund budget.



# **AGENDA ITEM 6**

**REPORT** 

Southern California Association of Governments

April 30, 2025

**To:** Executive/Administration Committee (EAC)

EXECUTIVE DIRECTOR'S APPROVAL

Kome A

Regional Council (RC)

From: Cindy Giraldo, Chief Financial Officer

(213) 630-1413, giraldo@scag.ca.gov

Subject: Purchase Orders and Contracts below Regional Council's Approval

Threshold

# **RECOMMENDED ACTION:**

Information Only - No Action Required

# **STRATEGIC PRIORITIES:**

This item supports the following Strategic Priority 1: Establish and implement a regional vision for a sustainable future. 2: Be a cohesive and influential voice for the region. 3: Spur innovation and action through leadership in research, analysis and information sharing. 4: Build a unified culture anchored in the pursuit of organizational excellence. 5: Secure and optimize diverse funding sources to support regional priorities.

### **BACKGROUND:**

SCAG executed the following Purchase Orders (POs) for more than \$5,000 but less than \$500,000 in March 2025:

Vendor	Description	Amount
NATIONAL ASSOC. OF REG COUNCILS	FY25 NARC MEMBERSHIP	\$33,000
CARAHSOFT TECHNOLOGY CORP	FY25 NEW RELIC SW LICENSE RENEWAL	\$23,825
EVOLVEARTS INC DBA SPEAKING COM	FY25 GA25 KEYNOTE SPEAKER	\$17,500
SEI INC DBA SERVICE EXPRESS INC	FY25 DATA CENTER HW SUPPORT	\$7,078

SCAG executed the following contracts for more than \$25,000 but less than \$500,000:

Consultant/Contract No.	Description	Amount





Dudek	The consultant shall provide services for an \$304,973
24-012-MRFP 03	amendment to the City of La Puente's General Plan and Zoning Code to include a new mixed-use zoning program that can be applied to existing underutilized commercial properties.
Dudek	The consultant shall provide services for a \$469,978
24-012-MRFP 05	comprehensive update to the City of Lancaster's underutilized 2015 form-based Transit-Oriented Development (TOD) Zones plan and support implementing the City's Housing Element.

# **ATTACHMENT(S):**

- 1. Contract 24-012-MRFP 03 (Info Item)
- 2. Contract 24-012-MRFP 05 (Info Item)
- 3. Contract 25-033-C01 (Info Item)

# **CONSULTANT CONTRACT NO. 24-012-MRFP 03**

Recommended	Dudek
Consultant:	
Background & Scope of Work:	Consistent with the requirements of the Regional Early Action Planning Grant that funds this project, the consultant shall encourage infill development by initiating an amendment to the City of La Puente's General Plan and Zoning Code to include a new mixed-use zoning program that can be applied to existing underutilized commercial properties. Inclusionary housing requirements will be incorporated to ensure that new residential development is affordable to low- and moderate-income households. The project will also focus on infill development near public transit routes, which will help to increase transit ridership and reduce vehicle miles traveled. This project is a partnership between the City of La Puente and Active San Gabriel Valley (ASGV), a local community-based organization (CBO) whose primary role and responsibilities will include public engagement and outreach, data gathering, and reporting.
Project's Benefits	The project's benefits and key deliverables include, but are not limited to:
& Key Deliverables:	<ul> <li>Amending the city's General Plan and Zoning Code to encourage infill housing (mixed-use) developments in underutilized C2 commercial properties;</li> </ul>
	<ul> <li>Defining and creating an objective method of identifying "underutilized commercial property" for project applicability, in an effort to preserve viable and thriving commercial centers; and</li> </ul>
	<ul> <li>Establishing clearly defined and objective mixed-use regulations, including objective design standards.</li> </ul>
Strategic Plan:	This item supports SCAG's Strategic Priority:  1. Establish and implement a regional vision for a sustainable future.
Contract Amount:	Total not to exceed \$304,973
	Dudek (prime consultant) \$261,331 Pro Form Advisors (sub-consultant) \$43,642
	Note: Dudek originally proposed \$318,001, but staff negotiated the price down to \$304,973 without reducing the scope of work.
Contract Period:	Notice to Proceed through June 30, 2026
Project Number(s):	305-4927Y1.03 \$304,973
	Funding source: REAP 2.0
	Funding of \$304,973 is available in the Fiscal Year (FY) 2024-25 Overall Work Program (OWP) Budget in Project Number 305-4927Y1.03. Any unused funds are expected to be carried forward into future fiscal year budget(s), subject to budget availability.

Request for Proposal	SCAG staff notified 29 firms of the release of Mini-Request for Proposa	als (MRFP) 24-
(RFP):	012-MRFP 03 via SCAG's Solicitation Management System website, F total of 11 firms downloaded the MRFP. SCAG received the follo proposals in response to the solicitation:	PlanetBids. A
	Dudek (1 sub-consultant)	\$304,973
	The Arroyo Group (4 sub-consultants) MIG (1 sub-consultants) AECOM (no sub-consultants) Harris & Associates (3 sub-consultants)	\$285,603 \$304,849 \$372,682 \$474,268
Selection Process:	The Proposal Review Committee (PRC) evaluated each proposal in acceptate criteria set forth in the RFP and conducted the selection process consistent with all applicable federal and state contracting regulevaluating the proposals, the PRC interviewed the two (2) highest random The PRC consisted of the following individuals:	s in a manner lations. After
	Anikka Van Eyl, Associate Regional Planner, SCAG Abraham Tellez, Planning Manager, City of La Puente David Diaz, Executive Director, Active SGV	
Basis for Selection:	The PRC recommended Dudek for the contract award because the contract award	nsultant:
	<ul> <li>Demonstrated the best understanding of the project, specific project was intended to allow uses, rather than a traditional resultant team offered a breadth of experience and experience their local zoning experience, and housing element and im expertise. The consultant has experience leading similar housimplementation efforts in jurisdictions across California, and projects in Ranchos Palos Verdes, Fullerton, and Pico Rivera;</li> </ul>	zoning effort. expertise with plementation using element
	<ul> <li>Provided the best technical approach. For example, the con- understood and delivered on the project intent while also a environment analysis and infrastructure capacity assessme remaining under budget.</li> </ul>	adding a built
	The consultant team offered a flexible approach that also unneed to prevent unintended consequences;	derstood the
	<ul> <li>The consultant team included sub-consultant, Pro Forma deliver the work in a market-driven and a pragmatic im strategy to ensure swift and visible outcomes;</li> </ul>	•
	<ul> <li>The consultant also provided a thoughtful and inclusive community engagement, increasing the number of engagement ensuring they would be a reliable partner and collaborator with and</li> </ul>	nt events, and
	Provided the best overall value for the level of effort processes of consultant team understood the project intent and was able.	-

all aspects of the project while remaining under budget for a reasonable amount of hours.

Although other firms proposed lower prices, the PRC did not recommend these firms for contract award because this firm:

- Did not demonstrate the same understanding within their proposed technical approach. The proposed approaches focused mainly on a traditional rezoning project which did not meet the project's intent to create criteria to allow mixed uses in C2 zones if a site was qualified.
- In addition, the other firms did not demonstrate the familiarity and breadth of experience as did the selected consultant.

# **CONSULTANT CONTRACT NO. 24-012-MRFP 05**

Recommended Consultant:	Dudek	
Background & Scope of Work:	Consistent with the requirements of the Regional Early Action that funds this project, the consultant shall complete a comp City of Lancaster's underutilized 2015 form-based Transit-(TOD) Zones plan. This will help realize the City's vision of development near the Metrolink Commuter Rail Station. The plansity housing and mixed-use projects near the station of standards. The higher-density residential uses will leverage regional rail and bus connectivity and reduce VMT.	rehensive update to the Oriented Development for compact, mixed-use project will catalyze highwith clear development ge existing high-quality
	a comprehensive overhaul of the existing zoning districts out plan. The Housing Element identifies the TOD area as an area to walkable, mixed-use, and transit-oriented neighborhoods sur Boulevard core and Metrolink station. This zoning overhaus streamlining and clarity in the development review process.	tlined in the TOD Zones to promote high-quality, rrounding the Lancaster
Project's Benefits & Key Deliverables:	<ul> <li>The project's benefits and key deliverables include, but are not</li> <li>Updating the Transit-Oriented Developments (TOD) Zo the required CEQA documentation;</li> </ul>	nes Plan and completing
	<ul> <li>Streamlining and eliminating unnecessary barriers to consistent with the community's vision;</li> <li>Simplifying guidance for housing development and factor of various housing types near the Metrolink Station.</li> </ul>	·
Strategic Plan:	This item supports the following SCAG Strategic Plan Priority:  1. Establish and implement a regional vision for a sustain	nable future.
Contract Amount:	Total not to exceed	\$469,978
	Dudek (prime consultant) Kearns & West (subconsultant) Proforma Advisors (subconsultant)  Note: Dudek originally proposed \$474,930, but staff negotiate \$470,000 without reducing the scope of work.	\$390,012 \$69,824 \$10,164 ed the price down to
Contract Period:	April 1, 2025 through June 30, 2026	
Project Number(s):	305-4927Y1.03 \$217,135 305-4927Y1.04 \$252,843 Funding source: REAP 2.0	

	Funding of \$469,978 is available in the Fiscal Year (FY) 2024-25 Overall Work Progra (OWP) Budget in Project Number(s) 305-4927Y1.03 and 305-4927Y1.04. Any unuse funds are expected to be carried forward into future fiscal year budget(s), subject budget availability.
Request for Proposal (RFP):	SCAG staff notified 17 firms of the release of Mini-Request for Proposals (MRFP) 2012-MRFP 05 via SCAG's Solicitation Management System. A total of 14 firm downloaded the MRFP. SCAG received the following five (5) proposals in response the solicitation:
	Dudek (2 subconsultants) \$474,930
	The Arroyo Group (4 subconsultants) \$465,253 Raimi + Associates (3 subconsultants) \$472,502 AECOM (1 subconsultant) \$474,733 Ascent \$474,866
Selection Process:	The Proposal Review Committee (PRC) evaluated each proposal in accordance with the criteria set forth in the MRFP and conducted the selection process in a manner consistent with all applicable federal and state contracting regulations After evaluating the proposals, the PRC did not conduct interviews because the proposals contained sufficient information on which to base a contract award.  The PRC consisted of the following individuals:
	Anikka Van Eyl, Associate Regional Planner, SCAG Hai Nguyen, Planning Manager, City of Lancaster Shannon Edwin, Planner, City of Lancaster
Basis for Selection:	<ul> <li>The PRC recommended Dudek for the contract award because the consultant:</li> <li>Demonstrated the best understanding of the project, specifically the consultant team understood and delivered on the project intent that this project required a program environmental impact report rather than a lesse level of environmental analysis such as an addendum. The consultant team also offered a breadth of experience with their expertise in transit-oriented development and transit-oriented community plans for transit systems across California. The consultant team emphasized their experience in preparing regulatory documents that are usable and implementable as evidenced by their approach to bridge the gap between Euclidan and form-based code. The consultant also has experience working on similar types of projects across the region.</li> <li>Provided the best technical approach, for example, the consultant has a strong understanding of the challenges with form-based regulations from their two decades of work on form-based regulations. In addition, the</li> </ul>
	<ul> <li>consultant team included two subs, Kearns and West to support with outreach and engagement, and Pro Forma Advisors to provide high-level real estate and development feasibility analysis.</li> <li>Proposed the best overall value for the level of effort proposed; the consultant team understood the project intent and was able to deliver on all</li> </ul>

aspects of the project while remaining under budget for a reasonable amount of hours, while also including additional tasks that over delivered on the project scope.

Although other firms proposed lower prices, the PRC did not recommend these firms for contract award because these firms:

• Did not demonstrate the same understanding within their proposed technical approach to the degree the selected consultant did. The proposed approaches focused mainly on developing an addendum to the existing environmental impact report, which did not meet the project's intent to develop a program environmental impact report. Although other firms proposed lower prices, they did not deliver on project understanding nor provide for a tailored approach specific to the City of Lancaster and instead offered a more generic approach. In addition, the other firms did not demonstrate the familiarity and breadth of experience as did the selected consultant.

# **CONSULTANT CONTRACT NO. 25-033-C01**

Recommended Consultant:	Brookings Institution
Background & Scope of Work:	Consistent with the requirements of the Inclusive Economic Recovery Strate (IERS) Grant that funds this project, the Consultant shall engage Tribal leaders as Indigenous communities to identify critical economic and demographic da required for the development of Tribal Economic Development Strategies as Policies.
	The Consultant will produce a final work product in an accessible research reports co-published by Brookings and SCAG that will identify and document strategies the can inform more inclusive data collection efforts for Tribal communities and contracted accurately inform the design of future data and policy analysis tools.
Project's Benefits	The project's benefits and key deliverables include, but are not limited to:
& Key Deliverables:	<ul> <li>A publicly accessible research report co-published by Brookings and SCAG accurately inform the design of future data and policy analysis tools; and</li> </ul>
	<ul> <li>Offers valuable insights to help drive policy change to provide Tribal leaders at Native-led organizations access to more significant resources to meet their owneeds as sovereign governing entities.</li> </ul>
Strategic Plan:	This item supports SCAG's Strategic Priorities 2 and 3:  (2) Be a cohesive and influential voice for the region.  (3) Spur innovation and action through leadership in research, analysis, and information sharing.
Contract Amount:	Total not to exceed \$42,27
	Brookings Institution (prime consultant) \$42,27
Contract Period:	April 15, 2025 through June 30, 2025
Project Number(s):	320-4902Y2.01 \$42,271 Funding source: Inclusive Economic Recovery Strategy (IERS) Grant
Request for Proposal (RFP):	Sole Source Contract
Selection Process:	Sole Source Contract
Basis for Selection:	The subject contract award is by the SCAG Procurement Manual 7.3 Noncompetiti Procurement (Noncompetitive Negotiated Contracts/Sole Source).
	Given the established expertise of the Brookings Institution and its excelle research experience assessing community-specific data needs as a non-partisa

non-profit public policy organization, Brookings was awarded the sole source contract.

The Brookings Institution is the natural and sole collaborator for this project because:

- Has developed a proprietary approach for combining publicly available data to measure wellness and progress in a specific community and present the results in an accessible way from that community's perspective;
- Has already created a tool for one group (Black Americans) that will be leveraged to assess data needs of Tribal communities, which eliminates the need and expense of developing the research from scratch;
- Is a non-partisan, non-profit public policy organization based in Washington, D.C. that has a reputation as a trusted resource in the research community and among policymakers and respects Tribal community culture and sensitivity around sovereignty, which will be essential for outreach in Tribal communities; and
- Is uniquely qualified as a trusted, non-partisan and academically rigorous institution to request special, detailed tabulations from various public sources, which will be important to this project because sufficiently detailed data for Tribal communities are not publicly available.



# AGENDA ITEM 7

**REPORT** 

Southern California Association of Governments

April 30, 2025

**To:** Executive/Administration Committee (EAC)

EXECUTIVE DIRECTOR'S APPROVAL

Regional Council (RC)

From: Cindy Giraldo, Chief Financial Officer

(213) 630-1413, giraldo@scag.ca.gov

**Subject:** CFO Monthly Report

Kome Ajise

# **RECOMMENDED ACTION:**

Information Only - No Action Required

### **STRATEGIC PRIORITIES:**

This item supports the following Strategic Priority 5: Secure and optimize diverse funding sources to support regional priorities.

# **ACCOUNTING:**

# Membership Dues

As of March 31, 2025, 189 cities, 6 counties, 7 commissions, and 11 tribal governments have paid their Fiscal Year (FY) 2024-2025 membership dues. SCAG has collected \$2.74 million out of \$2.76 million billed. This represents 99.38% of the membership assessment.

# **Investments & Interest Earnings**

As required by SCAG's investment policy adopted by the Regional Council in July 2018, staff will provide a monthly report of investments and interest earnings. As of March 31, 2025, SCAG has invested \$23.48 million in the LAIF account and has earned \$816,197.96 in interest income (as of Q3). The interest earnings are distributed on a quarterly basis with an average interest rate of 4.48%. Additionally, SCAG has opened a Money Market Account to maximize interest income while monitoring the REAP's funding balance, interest earnings from this account are distributed monthly. As of March 31, 2025, SCAG has invested \$39.92 million in the Money Market Account and has earned \$1,621,130.45 (YTD), in interest income.

# Grant Billing as of March 31, 2025

During FY 2024-25, staff has prepared and submitted requests for reimbursements of approximately \$31.98 million to the following agencies (\$4.88 million is for work completed in FY 2023-24). Additionally, since inception of the REAP programs, SCAG received advance funds of \$44.15 million for REAP 1.0 Program and \$61.51 million for REAP 2.0 Program.



- 1. **CPG Billing: \$24.91 million** to Caltrans for work funded with federal and state grants; \$4.07 million was for work completed in June 2024 while \$20.84 million was for work completed in July 2024 to December 2024. The entire amount has been received.
- OTS Billings: \$1.80 million to Office of Traffic Safety for work funded with OTS grants; \$0.28 million was for work completed in April 2024 to June 2024 while \$1.52 million was for work completed in July 2024 to December 2024. The entire amount has been received.
- 3. **MSRC Billing:** \$1.32 million to the Mobile Source Air Pollution Reduction Review Committee for work funded with the Mobile Source Air Pollution Reduction (MSRC) grant that was completed in November 2021 to December 2024. Of the \$1.32 million, \$0.86 million has been received.
- 4. **ATP Billings: \$0.57 million** to Caltrans District 7, Office of Local Assistance for work funded with Active Transportation Program (ATP) grants; \$0.33 million was for work completed in April 2024 to June 2024 while \$0.24 million was for work completed in July 2024 to February 2025. Of the \$0.57 million, \$0.47 million has been received.
- 5. **EPRI Billings: \$0.15 million** to the Electric Power Research Institute, Inc. for work funded with the California Energy Commission (CEC) grant that was completed in April 2024 to June 2024. The entire amount has been received.
- 6. **DOE-Clean Cities:** \$82,500 to the Department of Energy for work funded with DOE-Clean Cities grant; \$27,500 was for work completed in April 2024 to June 2024 while \$55,000 was for work completed in July 2024 to December 2024. The entire amount has been received.
- 7. **LACI Billing:** \$38,055 to LA Cleantech Incubator for work funded with the LACI grant; \$13,820 was for work completed in April 2024 to June 2024 while \$24,235 was for work completed in July 2024 to January 2025. The entire amount has been received.
- 8. **DOE-UCI:** \$15,583 to the Regents of the University of California for work funded with the DOE-Clean Cities grant; \$1,653 was for work completed in April 2024 to June 2024 while \$13,930 was for work completed in July 2024 to December 2024. The entire amount has been received.
- 9. **FCC ACP:** \$8,429 to the Federal Communications Commission for work completed in January 2024 to April 2024. The entire amount has been received.
- 10. ATN: \$1,098 to Anaheim Transportation Network (ATN) for SCAG staff time funded with ATN local funds that was completed in May 2024 to June 2024. The entire amount has been received.
- 11. **REAP 1.0: \$44.15 million** in funds have been received from Housing and Community Development for the Regional Early Action Planning Grants 1.0 as of March 31, 2025. Each \$11.87 million was received in FY21 and FY23, and \$20.41 million was received in FY24. The entire amount has been expended as of June 2024. SCAG submitted the final reimbursement request to HCD on November 21, 2024 for expenditures incurred between July 2024 and October 2024 in the amount of \$3.08 million, of which is still outstanding as of March 31, 2025.





12. **REAP 2.0: \$61.51 million** in funds have been received from Housing and Community Development for the Regional Early Action Planning Grants 2.0 as of March 31, 2025. Approximately \$21.97 million has been expended to date (\$5.86 million during FY 2024-25).

# **BUDGET & GRANTS (B&G):**

Staff completed the development of the FY 2025-26 Final Comprehensive Budget including the Overall Work Program (OWP). The proposed Comprehensive Budget will be presented to the Regional Council on May 1, 2025 for approval, and the proposed General Fund Budget and Membership Assessment Schedule will be presented to the General Assembly on May 1, 2025.

In addition, during the month of April, staff worked on product collection of the FY 2023 Sustainable Communities Formula grant funded projects (FY 23 SB1) as well as the FY 2024-25 3rd Quarter OWP Progress Report. The FY 23 SB1 products and the 3<sup>rd</sup> Quarter OWP Progress Report were submitted to Caltrans before the respective deadlines.

### **CONTRACTS ADMINISTRATION:**

In April 2025, the Contracts Administration Department staff supported 21 formal procurements and 199 active contracts for professional services. In this month's consent calendar agenda item, "Purchase Orders and Contracts below Regional Council's Approval Threshold," staff reports executing two contracts under the approval threshold and issuing four purchase orders to support ongoing business operations in March 2025.